



This Snapshot covers material from October 2021 to March 2022.

### AN OVERVIEW OF THE BUILDING AND CONSTRUCTION SECTOR

#### Construction sector continues to recover from the pandemic

- The continued high demand for residential building activity has put the sector in good stead to
  recover from the impacts of the COVID-19 pandemic. There was a record number of annual new
  dwelling consents, with 49,773 new dwellings consented for the February 2022 year. This was 25
  per cent more dwellings consented than in the February 2021 year.
- The volume of building work put in place for all buildings in the December 2021 year grew 10.1 per cent, compared to December 2020 year, with the volume of residential building activity lifting to historically high levels at \$8.1 billion.
- The sector's **contribution to GDP rose 8.7 per cent in the December 2021 quarter**, making it the second fastest growing industry. It also contributed 0.6 percentage points to the overall 3.0 per cent national GDP growth.
- Forecasts in the National Construction Pipeline Report 2021 estimated an increase in building and construction activity through to the end of the forecast period in 2026.

#### Strong demand and growth in the construction workforce

- The construction sector is the fourth largest employer, with 292,800 people employed in New Zealand in the December 2021 quarter, an increase of 5.4 per cent from the December 2020 quarter.
- It **provided 13,255 more jobs in March 2022** (compared to March 2021) this is likely to be driven by the high demand for housing, with more people wanting to build or renovate their homes.
- There is a **significant pipeline of apprentices** currently training in the construction sector. In July 2021, the Building and Construction Industry Training Organisation (BCITO) announced a record level of 20,000 apprentices in training, with more than 6,500 apprentices signed up in 2021 alone.
- However, many construction businesses have experienced recruiting difficulty in 2021. According to Stats NZ's Business Operations Survey 2021, around 90 per cent of construction businesses reported that they experienced moderate to severe difficulty when recruiting tradespersons.

#### Construction costs continue to rise

- Construction businesses have been experiencing higher demand for building activity, continuing supply-chain issues, and higher labour costs which are pushing up the costs of building activity.
- Record high new dwelling consents issued and the demand for residential building activity are contributing to the rise in construction costs and may further impact the residential market.
- In addition, the EBOSS Quarter 1 2022 Construction Supply Chain Report reported that 78 per cent of suppliers were having issues supplying the market, with 80 per cent of suppliers stating that freight was a key issue impacting business' ability to supply goods in February 2022.
- According to the latest Stats NZ Consumer Price Index, prices for the construction of new dwellings increased 18 per cent in the March 2022 quarter (compared to the March 2021 quarter). It was the largest increase recorded since the series began in 1985.
- This was echoed by the NZIER's Business Opinion Survey in December 2021, in which a net 92 per cent of building sector firms reported an increase in costs, and feelings of pessimism as cost pressures continue to intensify.
- Wage inflation for the construction sector rose 0.9 per cent in the December 2021 quarter (compared to the September 2021 quarter). This increase was above the all-industry average of 0.6 percent for the same time period. Annually, wages in the construction sector rose by 3.3 per cent.
- The Government has recently asked the Commerce Commission to undertake a study into competition in New Zealand's residential building supply market. This study will focus on factors that may be affecting competition for the supply or acquisition of key building supplies used to build the major components of residential buildings.





This Snapshot covers material from October 2021 to March 2022.

### **PERFORMANCE**



#### **Economic Performance**

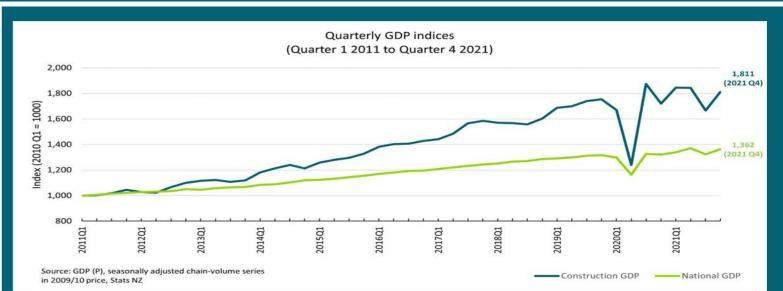
- There was a **3.0 per cent rise in GDP in the December 2021 quarter**. This could be reflective of the gradual loosening of the COVID-19 Alert Level 4 restrictions experienced in the September 2021 quarter, as well as changes in the COVID-19 Protection Framework (traffic lights) during the December 2021 quarter.
- Economic activity in the construction sector rose 8.7 per cent in the December 2021 quarter, compared to
  the September 2021 quarter. Strong growth was observed in construction services and in heavy and civil
  engineering.
- The sector saw the largest sale value percentage increase compared to other industries in the December 2021 quarter. It was up \$3.0 billion (16 per cent) from the September 2021 quarter and reached \$21 billion. This was the second largest quarterly increase since the September 2020 quarter.

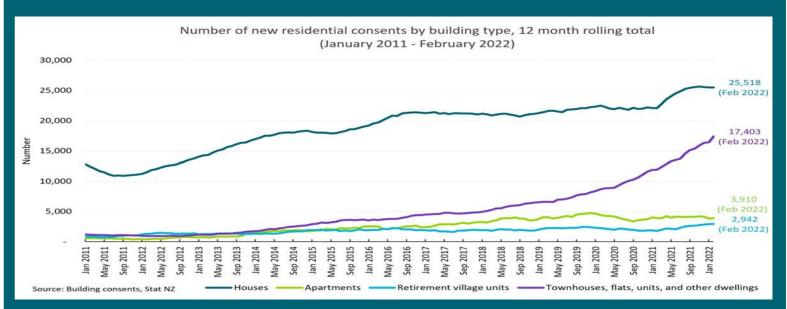
#### **Building Consents and Activity**

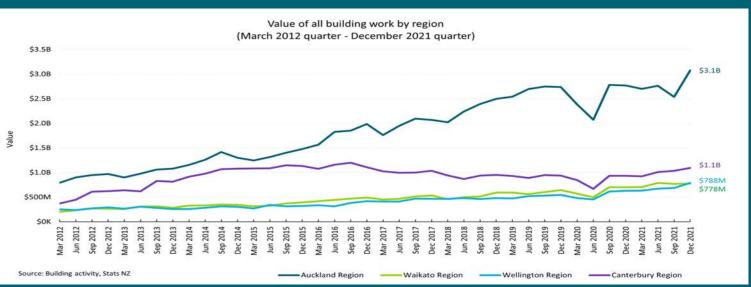
- A record 49,773 new homes were consented in the year ended February 2022, an increase of 25 per cent
  on the year ended December 2021. The annual number of new homes consents issued were record-high for
  eleven months between March 2011 and February 2022.
- The upward trend for townhouse, flats, units and other dwellings continued in the December 2021 quarter. Townhouses, flats and units now make up approximately 35 per cent of all new homes consented in the December 2021 year.
- Total building value was \$8.1 billion in the December 2021 quarter, an increase of 17 per cent from the September 2021 quarter. Auckland contributed around 38 per cent of the total building value in the December 2021 quarter.
- Total building volume rose a seasonally adjusted 8.9 per cent in the December 2021 quarter, compared to
  the September 2021 quarter. Residential building activity rose 5.2 per cent, while non-residential building
  activity rose 15.8 per cent. Annually, the actual volume of building work put in place for the 2021 year was
  up 10.1 per cent, when compared against 2020.

#### **Economic Outlook**

- The Rider Levett Bucknells Forecast Report, released in the fourth quarter of 2021, stated that given the level of increased costs, the difficulty of securing resources, and the "nervousness" of lending institutions, development work was expected to slow. However, with the significant pipeline of public works, capacity issues were expected to continue. An increase of between 5 and 6 per cent of national construction costs was forecasted for the 2022 calendar year.
- The EBOSS Quarter 1 2022 Construction Supply Chain Report reported that, on average, there was a 19 per cent increase in the cost of building material to suppliers between August 2021 and January 2022, and that this was forecast to increase a further 11 per cent by July 2022.











This Snapshot covers material from October 2021 to March 2022.

### **PEOPLE**

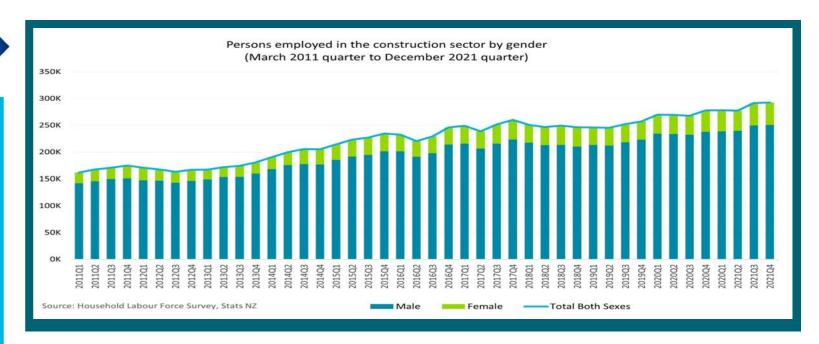


#### **New Zealand Construction Workforce**

- There were 292,800 construction workers employed in the December 2021 quarter. The overall
  construction workforce comprised of 250,900 male workers and 41,900 female workers.
- Construction workers occupying filled jobs rose 7.0 per cent in March 2022 (compared to March 2021), providing 13,225 more jobs to the sector. It was the industry with the **second largest increase in filled job numbers** during that period.
- Stats NZ's Business Operation Survey 2021 reported that around 90 per cent of construction businesses
  reported experiencing moderate to severe difficulty recruiting tradespersons and related workers
  (including apprentices). This was an increase from 74 per cent in the 2020 survey.
- The strong growth in jobs over the past year is likely to be driven by the high demand for housing, with more people wanting to build or renovate their homes.

#### **Health & Safety**

- WorkSafe reported 14 fatalities in the construction sector between November 2000 to October 2021.
- There were 6,018 total injuries resulting in more than one week away from work, between April 2020 to April 2021 (based on the latest data available). Over this period, March 2021 had the highest injury toll at 654 injuries. The number of injuries in April 2021 was higher than in April 2020, which could potentially be attributed to the national COVID-19 Alert Level 4 restrictions between 25 March and 27 April 2020.
- Research published by MATES in Construction in August 2021, which looked into the characteristics and rates of suicides in the construction industry, reported that:
  - Construction workers had more than twice the risk of dying by suicide compared to the rest of the workforce. The highest number of suicides were in Auckland followed by Christchurch.
  - The top five occupations with the highest number of suicides were:
    - Builders' labourers (10.9%)
    - Technician and trades workers (7.9%)
    - Painting trades workers (7.7%)
    - Carpenters (7.7%)
    - Electricians (6.3%).



### **PROCESSES**



#### Legislation

- The Government, with the support of National, introduced a Bill in October 2021 to increase housing supply and enable more medium density housing. It is proposing that the Reserve Management Act (RMA) is changed to allow more houses to be built in cities.
- The Bill will enable the building of up to three homes of up to three storeys on most sites without the need for resource consent. Additionally, Tier 1 councils (i.e., Auckland, Hamilton, Tauranga, Wellington and Christchurch) will be able to implement intensification requirements under the National Policy Statement—Urban Development (NPS-UD), at least one year earlier than the current requirement.
- These proposed changes are intended to result in fewer resource consents being required and a simpler process that avoids notification when a resource consent is needed.

#### **Occupational Regulation**

- By March 2022, there were 27,148 licensed building practitioners (LBPs), and 32,297 active electrical workers in New Zealand.
- Between January to March 2022, there were 56 complaints (made against LBPs and non-LBPs), which was more than three times the number of complaints received between January and March 2021 (17 complaints).
- During the same period, 27 complaints were made against registered electrical workers and non-registered electrical workers (compared with 17 complaints last year).





This Snapshot covers material from October 2021 to March 2022.

### **PRODUCTS**

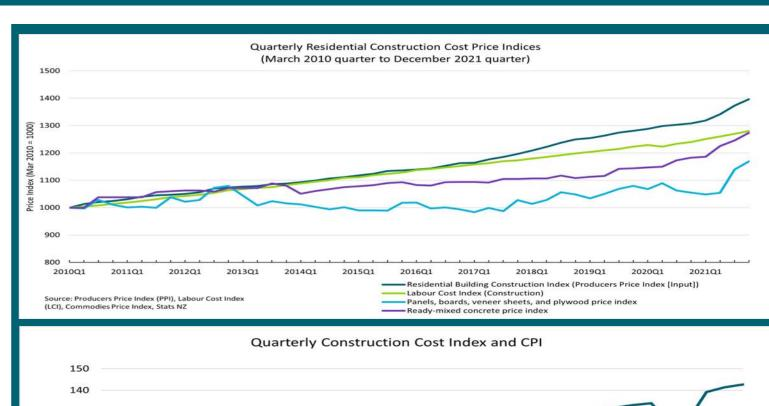


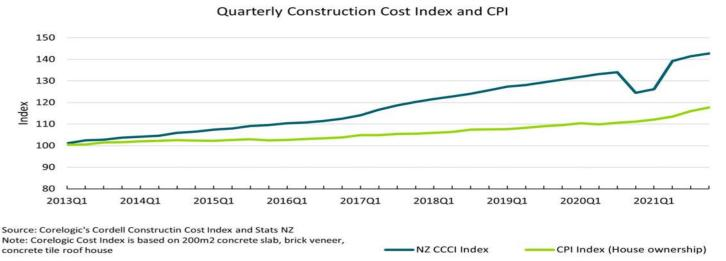
#### **Construction costs**

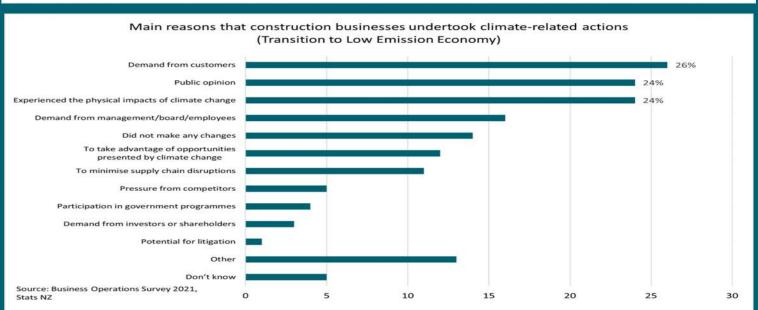
- Construction costs continued to rise. These could potentially be attributed to supply chain disruptions (leading to higher inflationary pressures), as well as the continued demand for building work (including record-high building consents being issued).
- According to the Master Builders Association, as approximately 70 per cent of all building products are either
  imported or rely on components of imported products, the ongoing disruptions to global supply chains were
  likely to increase the cost of building materials and products.
- Regarding the continued demand for building work, the seasonally adjusted volume of work put in place for all buildings grew 8.9 per cent in the December 2021 quarter, with the volume for residential buildings increasing by 5.2 per cent.
- While most industries observed increases in input and output prices in the December 2021 quarter, the construction sector made one of the largest contributions to increases in overall producer prices. Additionally, the cost of construction-related materials increased for the December 2021 quarter. For example, the cost of panel boards increased by 4.5 per cent.
- Wage growth was modest in the sector, with an increase of 0.9 per cent between the September and December 2021 quarter (compared to the average of 0.6 per cent across all industries).
- Corelogic's Cordell Construction Cost Index (CCCI) reported a 0.9 per cent rise in house-building costs for the December 2021 quarter. The annual CCCI increase was 6.1 per cent, the highest yearly growth rate since the March 2018 year. According to the NZIER's Quarterly Survey of Business Opinion for the December 2021 quarter, a net 92 per cent of building sector firms reported an increase in costs, and feelings of pessimism in the sector as cost pressures continued to intensify.

#### **Construction and the Environment**

- For the 2020/21 financial year, the New Zealand Green Building Council reported that:
  - 4,871 homes were "Homestar" certified
  - 31 new buildings were "Greenstar" certified
  - 50 large office buildings received the National Australian Built Environment Rating System New Zealand (NABERSNZ) rating.
- Stats NZ's Business Operation Survey 2021 reported that the three most common reasons construction
  businesses took climate change-related actions were due to: customer demand (26 per cent); public
  opinion (24 per cent); and experience of the physical impacts of climate change (24 per cent). The cost (21
  per cent) and lack of viable technology (14 per cent) were the top two reasons which prevented construction
  businesses from making changes to adapt to climate change in the past two years.











This Snapshot covers material from October 2021 to March 2022.

## FEATURE ARTICLE — Unpacking the rising costs of construction

- Introduction: In response to the COVID-19 pandemic, New Zealand's borders closed to international travellers and businesses experienced periods of full or partial closure in 2020 [1]. Similar decisions were made by governments all around the world [2]. In anticipation of a global economic crisis at the beginning of the pandemic, many international companies decided to reduce their production levels [3]. However, when they faced the increased demand for products, due to people spending more time at home, most of them could not produce their products at full capacity. At later stages, vast closures created further disruptions. This backlog of orders combined with disruptions in international freight, created an international level supply chain issue in all products, including construction materials [3]. It affected countries differently, and almost all industries were impacted, with the construction industry being no exception.
- Construction costs in New Zealand: The increasing costs of construction in New Zealand is a known issue. An
- analysis of Stats NZ's consent data by the New Zealand Building Economist (NZBE) showed that the average cost per square metre of consented residential units had increased from \$1,394 in 2010 to \$2,360 in 2020, which is a 69.2 per cent increase in ten years [4]. A recent report by the New Zealand Infrastructure Commission, Te Waihanga, confirmed this trend. According to Te Waihanga, "high construction price inflation isn't just a COVID-era phenomenon. Over the last five years, New Zealand had the seventh-highest construction price



- inflation in the OECD. Our residential construction price inflation averaged 5.2 per cent per annum from 2016 to 2021" [5].
- However, the COVID-19 pandemic and its associated restrictions may have further exacerbated this. According to Stats NZ, the Consumer Goods Price Index (CGPI) for residential construction was 2,338 in December 2019. However, it increased to 2,415 (an increase of 3.3 per cent) in December 2020 and then 2,789 (an increase of 15.5 per cent) in December 2021 [6]. The average quarterly increase in the CGPI of residential construction was 0.6 per cent in 2019, 0.7 per cent in 2020, and 4.5 per cent in 2021 [6]. This clearly shows that the sharpest increases in construction cost occurred during 2021, which was one year after the first national lockdown.
- CoreLogic's Cordell Construction Index (CCCI) showed that construction costs rose by 6.1 per cent over 2021 [7]. The latest CCCI data (Quarter 1 2022) reported an annual growth of 7.3 per cent and a quarterly growth of 2.4 per cent [8]. The average quarterly CGPI for non-residential buildings had also increased for factories (2.6 per cent), shops/offices (2.3 per cent), and civil construction (2.0 per cent) in 2021 [9]. The construction costs for residential buildings in 2021 (4.5 per cent) was steeper than non-residential buildings.
- In addition to the cost of labour and construction materials (contributing to the rising costs of construction), it is worth considering the impact of other parameters that are also likely to be having an impact on construction costs.

- Additional factors influencing construction costs:
- Impact of the COVID-19 pandemic Construction materials experienced various levels of price increase in recent years. The NZBE publishes updated regional construction costs on a quarterly basis. The table below provides a comparison of the cost of selected building elements between February 2020 [10] and February 2022 [11] in Auckland (i.e., before the first national lockdown and the current situation). According to Table 1, while the rate of the price increase varied from item to item, it was more than 10 per cent for most building elements.

<u>Table 1.</u> A comparison of the cost of selected building elements between Feb 2020 and Feb 2022 in Auckland [10, 11].

Building element	Cost in Feb 2020	Cost in Feb 2022	Percentage change
Concrete 20 MPa in reinforced ground floor slabs	\$374/m3	\$424/m3	+13.4%
D32mm dia. (deformed) rods (158 meters per 1000 kg)	\$3.70/Kg	\$4.21/Kg	+13.8%
Timber decking (Ex 100 x 25mm hardwood)	\$10.5/m	\$12.2/m	+16.2%
Insulation (Ceiling batts R 3.2)	\$28.90/m2	\$30.90/m2	+6.9%
Weatherboards, Tan Rad P pre-primed profiled, finger-jointed (Ex 150mm)	\$215/m2	\$243/m2	+13.0%
James Hardie fibre cement sheets (Hardies Monotek 7.5 mm sheet)	\$103.60/m2	\$114.00/ m2	+10.0%
Profiled steel cladding (0.4mm Colorsteel)	\$62.1/m2	\$68.0/m2	+9.5%
10mm Gib. Board to walls	\$45/m2	\$48/m2	+6.7%
Timber Doors – Internal (1980 x 760 x 38mm hollow core flush door faced both sides with paint quality hardboard including grooved frame, and a 3 coat enamelised paint system, excluding furniture)	\$572/ea	\$672/ea	+17.5%
Powder Coated Aluminium Sliding Windows (Includes double glazing with clear glass) – 1200 x 1000mm	\$793/ea	\$932/ea	+17.5%
Roofing tiles (Colortile metal tiles including supply and fixing battens and roofing underlay – gable roof)	\$56.2/m2	\$63/m2	+12.1%
Shower Units: (Includes mixer, rose and waste) – Stainless steel 925 x 925 x 100mm	\$1300/ea	\$1450/ea	+11.5%

- b) **New Zealand-specific factors** While New Zealand construction costs have been affected by global supply chain issues, other domestic factors may have also contributed to the rising costs of construction:
  - There was unprecedented demand for new builds during 2020-2022, whereby New Zealand observed historically high numbers of building consents issued during 2021. According to Stats NZ [12], a record 48,522 new homes were consented in the year ended November 2021. Additionally, record low home loan interest rates during 2020 and 2021 [13], and the Government's tax incentives for investment in new builds [14], were two likely reasons for the increased demand for new builds during 2020 and 2021.
  - New Zealand also had one of the longest and most restricted border closures in the world [15]. Despite some exceptions for construction workers during 2021 [16], international students and work visa holders were generally unable to enter the country between March 2020 [17] and April 2022. This potentially could have had an impact on the capacity and capability of the sector's workforce [18].





This Snapshot covers material from October 2021 to March 2022.

### FEATURE ARTICLE — Unpacking the rising costs of construction

- Results of a survey published in July 2021 (by the Association of Consulting and Engineering New
  Zealand, Civil Contractors New Zealand, New Zealand Institute of Architects, and Registered Master
  Builders Association) reported that there were 3,229 vacancies across 135 firms. It also reported that 90
  per cent of firms were having difficulty recruiting in New Zealand, with 66 per cent getting no domestic
  applicants [19].
- Workforce capacity and capability constraints created an environment whereby construction workers
  were being poached and offered higher salaries/wages by competing businesses [20]. The implications of
  this are increased labour cost and delays (and associated costs) for construction projects.
- Demand for renovations Described as the "biggest renovation boom in decades" [21], New Zealand, like other countries, experienced an unprecedented increase in DIY projects since the outbreak of the pandemic in 2020. Deferred maintenance projects, such as Healthy Homes standards upgrades [22, 23] may have also contributed to this increase. The implication of this was an increased demand for construction materials and products.



- According to Stats NZ's Household Living Costs Price Index (HLPIs), while "property maintenance" had, on average, increased by 3.3 per cent per year between December 2012 and December 2021. The increase between Quarter 4 2020 and Quarter 4 2021 was 6.1 per cent [24].
- A similar pattern was also observed in other developed countries. For example, a survey by the Farnsworth Group in the United Stated (US) found that:
  - Between 2020 and 2021, 60 to 74 per cent of households had started DIY projects in their home [25].
  - Ninety per cent reported that the COVID-19 pandemic had caused them to start their DIY projects; and that "being at home more often" and "having more spare time" were the main reasons for starting their DIY projects [25].
- Being able to spend more time at home caused people to reconsider the space requirements of their homes [26] and the need to renovate to meet those new requirements [27].

- What is the current situation? There are differing views regarding the "true extent" of the increases in construction costs. For example, according to CoreLogic this was 6.1 per cent, while the Registered Master Builders Association thought this was closer to 10 per cent [28]. During an interview with Newshub [29], the director of a building company stated that timber prices had increased by 20 per cent, and that steel by 30 per cent in September 2021.
- The EBOSS Quarter 1 2022 Construction Supply Chain Report reported that the average price increases to customers (between August 2021 to January 2022) had been: 20 per cent on structure, 16 per cent on enclosure, 19 per cent on interior, 15 per cent on finish, and 15 per cent on other construction material categories [30]. Research conducted by MBIE in 2021 found that timber products had the highest price increases in comparison to the pre-COVID-19 era [31]. Additionally, uncertainty about the availability of construction materials had also led to, and an increase in, stockpiling activities which had put "larger businesses with deeper reserves" to better stockpile products and in a better position to survive [31].
- How does NZ compare with other countries? New Zealand is not alone when it comes to rises in construction costs. According to data released by the US Census Bureau [32], construction costs in the US increased by 17.5 per cent between 2020 and 2021— this was the highest increase seen in 50 years [33]. A similar pattern was also observed in other countries including Canada [34] and Australia [35]. A recent report by the New Zealand Infrastructure Commission, Te Waihanga, found that New Zealand had the 10<sup>th</sup> highest construction price inflation in the OECD during 2021 [5]. Among those countries, Canada had the highest (20.3 per cent) and Switzerland had the lowest (1.3 per cent) inflation rates in 2021 [5].
- What does the future hold? In these unprecedented times, and in a rapidly changing environment, it is difficult to predict the future of construction costs in New Zealand. It is plausible that some of the pandemic-related impacts, such as supply chain issues, will remain in the long term [3, 30, 36]. The EBOSS Quarter 1 2022 Report predicted that the price of construction materials will continue to increase for at least the next six months with an average of 11 per cent in all categories [30]. The results of MBIE's research also found that 39 per cent of construction businesses believed that the overall cost of products will get significantly worse in the next 12 months [31].
- While international travel restrictions to New Zealand are now easing, the COVID-19 pandemic is on-going. With self-isolation requirements for COVID-19 positive cases and their households, a significant number of New Zealanders (including construction-related and freight workers) may not be able to work at full capacity, which could have an impact on workforce availability. Although the re-opening of New Zealand's borders could help alleviate some of these workforce issues, it is noted that the sector's workforce issues have been ongoing [37], and are likely to continue post the COVID-19 pandemic.
- Internationally, the war between Russia and Ukraine increased the price of oil to US\$139 a barrel at one stage, which was the highest it had been in 14 years [38]. An increase in crude oil price creates inflation in the price of goods either directly (e.g., through the production of construction materials) or indirectly (e.g. through increased freight costs).
- In conclusion, in the short and medium-term, the costs of construction are likely to continue to be impacted by the longer-term impacts of the COVID-19 pandemic and the geopolitical climate.





This Snapshot covers material from October 2021 to March 2022.

### **Bibliography**

- Beehive.govt.nz (2021). Red tape cut to boost housing supply. Sourced from: <a href="https://www.beehive.govt.nz/release/red-tape-cut-boost-housing-supply">https://www.beehive.govt.nz/release/red-tape-cut-boost-housing-supply</a>.
- Beehive.govt.nz (2020). Comprehensive visa changes allow onshore migrants to help fill labour shortages. Sourced from: <a href="https://www.beehive.govt.nz/release/comprehensive-visa-changes-allow-onshore-migrants-help-fill-labour-shortages">https://www.beehive.govt.nz/release/comprehensive-visa-changes-allow-onshore-migrants-help-fill-labour-shortages</a>.
- Beehive.govt.nz (2020). Public sector to be carbon neutral by 2025. Sourced from: <a href="https://www.beehive.govt.nz/release/public-sector-be-carbon-neutral-2025">https://www.beehive.govt.nz/release/public-sector-be-carbon-neutral-2025</a>.
- Beehive.govt.nz (2021). Record high new homes consented continues. Sourced from: <a href="https://www.beehive.govt.nz/">https://www.beehive.govt.nz/</a>
   release/record-high-new-homes-consented-continues.
- BCITO (2021). Online learning takes off with MYBCITO. Source from: <a href="https://bcito.org.nz/news-and-publications/news/mybcito-takes-off/">https://bcito.org.nz/news-and-publications/news/mybcito-takes-off/</a>.
- BCITO (2021). Record 20,000 apprentices. Sourced from: <a href="https://bcito.org.nz/news-and-publications/news/20000-apprentices/">https://bcito.org.nz/news-and-publications/news/20000-apprentices/</a>.
- EBOSS (2022). Quarter 1 Construction Supply Chain Report: Sourced from: <a href="https://www.eboss.co.nz/construction-supply-chain-report/q1-2022">https://www.eboss.co.nz/construction-supply-chain-report/q1-2022</a>.
- MBIE (2022). IAA, EW & LBP monthly dashboard 21/21FY: March.
- MFAT (2020). MFAT Monitoring International Supply Chains November-December 2020 Market Report. Sourced from: <a href="https://www.mfat.govt.nz/assets/Trade-General/Trade-Market-reports/MFAT-Monitoring-the-Operations-of-International-Supply-Chains-November-December-17-December-2020-PDF.pdf">https://www.mfat.govt.nz/assets/Trade-General/Trade-Market-reports/MFAT-Monitoring-the-Operations-of-International-Supply-Chains-November-December-17-December-2020-PDF.pdf</a>.
- HUD (2021). Public Housing Plan 2021-2024. Sourced from: <a href="https://www.hud.govt.nz/assets/Community-and-Public-Housing/Increasing-Public-Housing/Public-Housing-Plan/Public-Housing-Plan-2021-2024-web.pdf">https://www.hud.govt.nz/assets/Community-and-Public-Housing-Plan-Public-Housing-Plan-2021-2024-web.pdf</a>.
- HUD (2021). Government introduces Bill for more housing supply in main urban areas. Sourced from: <a href="https://www.hud.govt.nz/about-us/news/government-introduces-bill-for-more-housing-supply-in-main-urban-areas/">https://www.hud.govt.nz/about-us/news/government-introduces-bill-for-more-housing-supply-in-main-urban-areas/</a>.
- Jenkin, G., & Atkinson, J. (2021). Construction industry suicides: numbers, characteristics and rates. Sourced from: https://mates.net.nz/wp-content/uploads/2021/10/ER65-Targetted-Suicide-Prevention-LR13206.pdf.
- National Housing Finance and Investment Corporation (2020). First Home Loan Deposit Scheme (FHDLS). Sourced from: <a href="https://www.nhfic.gov.au/what-we-do/fhlds/">https://www.nhfic.gov.au/what-we-do/fhlds/</a>.
- NZGBC. Annual Review 2021. Sourced from: <a href="https://www.nzgbc.org.nz/Attachment?">https://www.nzgbc.org.nz/Attachment?</a> Action=Download&Attachment id=45153.
- New Zealand Corelogic Corell Construction Cost Index, Quarter 4, 2021 Report.
- Rider Levett Bucknells. International Report, Construction Market Intelligence: Forth Quarte 2021. Sourced from: <a href="https://s31756.pcdn.co/oceania/wp-content/uploads/sites/1/2021/12/RLB-International-Report Q4-2021.pdf">https://s31756.pcdn.co/oceania/wp-content/uploads/sites/1/2021/12/RLB-International-Report Q4-2021.pdf</a>.

- Stats NZ (2022). Gross domestic product: December 2021 quarter. Sourced from: <a href="https://www.stats.govt.nz/information-releases/gross-domestic-product-december-2021-quarter">https://www.stats.govt.nz/information-releases/gross-domestic-product-december-2021-quarter</a>.
- Stats NZ (2022). GDP rises 3.0 percent in the December 2021 quarter. Sourced from: <a href="https://www.stats.govt.nz/news/gdp-rises-3-0-percent-in-the-december-2021-quarter">https://www.stats.govt.nz/news/gdp-rises-3-0-percent-in-the-december-2021-quarter</a>.
- Stats NZ (2022). Business financial data: December 2021 quarter. Sourced from: <a href="https://www.stats.govt.nz/information-releases/business-financial-data-december-2021-quarter">https://www.stats.govt.nz/information-releases/business-financial-data-december-2021-quarter</a>.
- Stats NZ (2022). Value of building work put in place: December 2021 quarter. Sourced from: <a href="https://www.stats.govt.nz/information-releases/value-of-building-work-put-in-place-december-2021-quarter">https://www.stats.govt.nz/information-releases/value-of-building-work-put-in-place-december-2021-quarter</a>.
- Stats NZ (2022). Building activity bounces back in December 2021. Sourced from: <a href="https://www.stats.govt.nz/news/building-activity-bounces-back-in-december-2021">https://www.stats.govt.nz/news/building-activity-bounces-back-in-december-2021</a>.
- Stats NZ (2022). Building consents issued: February 2022. Sourced from: <a href="https://www.stats.govt.nz/information-releases/building-consents-issued-february-2022">https://www.stats.govt.nz/information-releases/building-consents-issued-february-2022</a>.
- Stats NZ (2022). Fall in new homes consented in January. Sourced from: <a href="https://www.stats.govt.nz/news/fall-in-new-homes-consented-in-january">https://www.stats.govt.nz/news/fall-in-new-homes-consented-in-january</a>.
- Stats NZ (2022). Strong month in February drives record number of homes consented. Sourced from: <a href="https://www.stats.govt.nz/news/strong-month-in-february-drives-record-number-of-homes-consented">https://www.stats.govt.nz/news/strong-month-in-february-drives-record-number-of-homes-consented</a>.
- Stats NZ (2022). Business price indexes: December 2021 quarter. Sourced from: <a href="https://www.stats.govt.nz/information-releases/business-price-indexes-december-2021-quarter">https://www.stats.govt.nz/information-releases/business-price-indexes-december-2021-quarter</a>.
- Stats NZ (2022). Producer prices increase in the December 2021 quarter. Sourced from: <a href="https://www.stats.govt.nz/news/producer-prices-increase-in-the-december-2021-quarter">https://www.stats.govt.nz/news/producer-prices-increase-in-the-december-2021-quarter</a>.
- Stats NZ (2022). Labour market statistics: December 2021 quarter. Sourced from: <a href="https://www.stats.govt.nz/information-releases/labour-market-statistics-december-2021-quarter">https://www.stats.govt.nz/information-releases/labour-market-statistics-december-2021-quarter</a>.
- Stats NZ (2022). Wages continue steady rise. Sourced from: https://www.stats.govt.nz/news/wages-continue-steady-rise.
- Stats NZ (2022). International travel: December 2021 quarter. Sourced from: <a href="https://www.stats.govt.nz/information-releases/international-travel-december-2021">https://www.stats.govt.nz/information-releases/international-travel-december-2021</a>.
- Stats NZ (2022). Employment indicators: March 2022 Sourced from: <a href="https://www.stats.govt.nz/information-releases/employment-indicators-march-2022">https://www.stats.govt.nz/information-releases/employment-indicators-march-2022</a>.
- Stats NZ (2022). Consumers price index: December 2021 quarter. Sourced from: <a href="https://www.stats.govt.nz/information-releases/consumers-price-index-december-2021-quarter">https://www.stats.govt.nz/information-releases/consumers-price-index-december-2021-quarter</a>.
- Stats NZ (2022). Business operations survey: 2021. Sourced from: <a href="https://www.stats.govt.nz/information-releases/business-operations-survey-2021">https://www.stats.govt.nz/information-releases/business-operations-survey-2021</a>.
- Stats NZ (2022). More than a third of businesses act in response to climate change. Sourced from: <a href="https://www.stats.govt.nz/news/more-than-a-third-of-businesses-act-in-response-to-climate-change">https://www.stats.govt.nz/news/more-than-a-third-of-businesses-act-in-response-to-climate-change</a>.
- WorkSafe New Zealand (2022). Data Centre: Construction. Sourced from: <a href="https://data.worksafe.govt.nz/focus/construction">https://data.worksafe.govt.nz/focus/construction</a>.





This Snapshot covers material from October 2021 to March 2022.

### **Feature Article References**

- [1] Statistics New Zealand. (2021). Business operations survey: 2020 (Table: A Businesses fully operational at different COVID-19 alert levels). Sourced from: <a href="https://www.stats.govt.nz/information-releases/business-operations-survey-2020">https://www.stats.govt.nz/information-releases/business-operations-survey-2020</a>.
- [2] Travelbans. (2022). Travel ban, new rules and unexpected flying restrictions: What will tourism be like after Coronavirus? Travelbans. Sourced from: <a href="https://travelbans.org/">https://travelbans.org/</a>.
- [3] Driver, G. (2021). What's causing the shipping crisis and when will it end? The Spinoff. Sourced from: <a href="https://thespinoff.co.nz/business/24-11-2021/whats-causing-the-shipping-crisis-and-when-will-it-end">https://thespinoff.co.nz/business/24-11-2021/whats-causing-the-shipping-crisis-and-when-will-it-end</a>.
- [4] The New Zealand Building Economist. (2022). National House Costs Statistics NZ. The New Zealand Building Economist, 51(1), 7-7.
- [5] New Zealand Infrastructure Commission Te Waihanga. (2022). Infrastructure Quarterly January 2022. T. W. New Zealand Infrastructure Commission. Sourced from: <a href="https://www.tewaihanga.govt.nz/assets/Uploads/Elements/FileList/">https://www.tewaihanga.govt.nz/assets/Uploads/Elements/FileList/</a> <a href="Infrastructure-Quarterly-Report-Jan-2022.pdf">Infrastructure-Quarterly-Report-Jan-2022.pdf</a>.
- [6] Statistics New Zealand. (2022). Infoshare- Price Index by Item of Capital Goods; (Base: September Quarter 1999 = 1000) (Qrtly-Mar/Jun/Sep/Dec)-Table reference: CEP006AA. Sourced from: <a href="https://infoshare.stats.govt.nz/SelectVariables.aspx?pxID=49c8fdcc-05f2-40d1-8d11-634816645842">https://infoshare.stats.govt.nz/SelectVariables.aspx?pxID=49c8fdcc-05f2-40d1-8d11-634816645842</a>.
- [7] CoreLogic. (2022). Construction costs rising at the fastest annual pace in almost four years. CoreLogic NZ Limited. Sourced from: <a href="https://www.corelogic.co.nz/news/construction-costs-rising-fastest-annual-pace-almost-four-years#.YkuPLyhByUI">https://www.corelogic.co.nz/news/construction-costs-rising-fastest-annual-pace-almost-four-years#.YkuPLyhByUI</a>.
- [8] CoreLogic. (2022). Cordell Building Indices: Cordell Construction Cost Index (CCCI). CoreLogic. Sourced from: <a href="https://www.corelogic.co.nz/reports/cordell-construction-cost-index">https://www.corelogic.co.nz/reports/cordell-construction-cost-index</a>.
- [9] The New Zealand Building Economist. (2022). Building And Construction Cost Indices. The New Zealand Building Economist, 51(1), 5-5.
- [10] The New Zealand Building Economist. (2020). Current Construction Costs. The New Zealand Building Economist, 49 (1), 8-32.
- [11] The New Zealand Building Economist. (2022). Current Construction Costs. The New Zealand Building Economist, 51 (1), 8-32.
- [12] Statistics New Zealand. (2022). Building consents hit new highs in November. Statistics New Zealand. Sourced from: <a href="https://www.stats.govt.nz/news/building-consents-hit-new-highs-in-november#:~:text=There%20were%20a%20record%2048%2C522,statistics%20manager%20Michael%20Heslop%20said.">https://www.stats.govt.nz/news/building-consents-hit-new-highs-in-november#:~:text=There%20were%20a%20record%2048%2C522,statistics%20manager%20Michael%20Heslop%20said.</a>
- [13] Interest.co.nz. (2022). Mortgage rates. Interest.co.nz. Sourced from: <a href="https://www.interest.co.nz/charts/interest-rates/mortgage-rates">https://www.interest.co.nz/charts/interest-rates/mortgage-rates</a>.
- [14] New Zealand Government. (2021). Consultation on exemption of new builds from proposed tax rules. New Zealand Government. Sourced from: <a href="https://www.beehive.govt.nz/release/consultation-exemption-new-builds-proposed-tax-rules">https://www.beehive.govt.nz/release/consultation-exemption-new-builds-proposed-tax-rules</a>.
- [15] Apeksha Bhateja. (2021). These 9 Countries Have the Strictest COVID Restrictions for Travelers. Fodor's Travel. Sourced from: <a href="https://www.fodors.com/news/photos/these-9-countries-have-the-strictest-covid-restrictions-for-travelers">https://www.fodors.com/news/photos/these-9-countries-have-the-strictest-covid-restrictions-for-travelers</a>.
- [16] Construction Sector Accord. (2021). Critical workers entering New Zealand under Covid-19. Construction Accord. Sourced from: <a href="https://www.constructionaccord.nz/news/news-stories/critical-workers-entering-new-zealand-under-covid-19/">https://www.constructionaccord.nz/news/news-stories/critical-workers-entering-new-zealand-under-covid-19/</a>.
- [17] New Zealand Government. (2020). Stronger border measures to protect NZers from COVID-19. New Zealand Government. Sourced from: <a href="https://www.beehive.govt.nz/release/stronger-border-measures-protect-nzers-covid-19">https://www.beehive.govt.nz/release/stronger-border-measures-protect-nzers-covid-19</a>.
- [18] Sweet Analytics. (2018). Visa workers in the construction sector. S. Analytics. Sourced from: <a href="https://sweetanalytics.co.nz/content/visa-workers-construction-sector/">https://sweetanalytics.co.nz/content/visa-workers-construction-sector/</a>.
- [19] ACE New Zealand, Te Kāhui Whaihanga New Zealand Institute of Architects, Civil Contractors NZ, & Registered Master Builders Association. (2021). Skills Shortage, Recruitment & Immigration Challenges in the Construction Sector.

- ACE New Zealand, CCNZ and Registered Master Builders Association. Sourced from: <a href="https://d3n8a8pro7vhmx.cloudfront.net/acenz/pages/1837/attachments/">https://d3n8a8pro7vhmx.cloudfront.net/acenz/pages/1837/attachments/</a> original/1628110740/2021 4 August Industry Partners MIQ survey Report V6 FINAL.pdf?1628110740.
- [20] Phil Pennington. (2022). Construction sector struggling to retain staff in 'overcooked' labour market. RNZ. Sourced from: <a href="https://www.rnz.co.nz/news/national/463074/construction-sector-struggling-to-retain-staff-in-overcooked-labour-market">https://www.rnz.co.nz/news/national/463074/construction-sector-struggling-to-retain-staff-in-overcooked-labour-market</a>.
- [21] Bell, M. (2022). It's been the biggest renovation boom in decades, but it's winding down. Stuff. Sourced from:
   https://www.stuff.co.nz/life-style/homed/renovations/127835851/its-been-the-biggest-renovation-boom-in-decades-but-its-winding-down.
- [22] Tenancy Services. (2022). About the healthy homes standards. New Zealand Government. Sourced from: <a href="https://www.tenancy.govt.nz/healthy-homes/about-the-healthy-homes-standards/">https://www.tenancy.govt.nz/healthy-homes/about-the-healthy-homes-standards/</a>.
- [23] Tenancy Services. (2022). Healthy homes compliance timeframes. New Zealand Government. Sourced from: <a href="https://www.tenancy.govt.nz/healthy-homes/healthy-homes-compliance-timeframes/">https://www.tenancy.govt.nz/healthy-homes/healthy-homes-compliance-timeframes/</a>.
- [24] Statistics New Zealand. (2022). Infoshare- Household living-costs price Indexes HPI- Property maintenance (Q4-2012 to Q4 2021) Table reference: HPI003AA. Sourced from: <a href="https://infoshare.stats.govt.nz/SelectVariables.aspx?">https://infoshare.stats.govt.nz/SelectVariables.aspx?</a>
  pxID=b711dbd0-ca9f-437a-a3b6-faa34b9e7b0c.
- [25] The Farnworth Group. (2021). COVID DIY Home Improvement Impact Tracker. The Farnworth Group. Sourced from: <a href="https://www.thefarnsworthgroup.com/resources/covid-tracker-diy-results">https://www.thefarnsworthgroup.com/resources/covid-tracker-diy-results</a>.
- [26] Morris, F. (2020). Why Home Improvement Has Surged And How It's Changing America. NPR. Sourced from: https://www.npr.org/2020/09/11/909264580/why-home-improvement-has-surged-and-how-its-changing-america.
- [27] MBIE. (2021). Construction sector trends quarterly snapshot: April 2021. MBIE. Sourced from: <a href="https://www.mbie.govt.nz/building-and-energy/building/building-system-insights-programme/sector-trends-reporting/biannual-snapshots/construction-sector-trends-quarterly-snapshot-april-2021/">https://www.mbie.govt.nz/building-and-energy/building/building-system-insights-programme/sector-trends-reporting/biannual-snapshots/construction-sector-trends-quarterly-snapshot-april-2021/</a>.
- [28] Mercep, S. (2022). Construction costs more than property company's figures builders. 1 News. Sourced from: <a href="https://www.1news.co.nz/2022/02/09/construction-costs-more-than-property-companys-figures-builders/">https://www.1news.co.nz/2022/02/09/construction-costs-more-than-property-companys-figures-builders/#:~:text=On%20Wednesday%2C%20CoreLogic%20released%20a,per%20cent%20rise%20in%202019</a>.
- [29] Hendry-Tennent, I. (2021). Building company says material costs are out of control as COVID-19 shortages bite. Newshub. Sourced from: <a href="https://www.newshub.co.nz/home/new-zealand/2021/09/building-company-says-material-costs-are-out-of-control-as-covid-19-shortages-bite.html">https://www.newshub.co.nz/home/new-zealand/2021/09/building-company-says-material-costs-are-out-of-control-as-covid-19-shortages-bite.html</a>.
- [30] EBOSS. (2022). Construction Supply Chain Q1-2022 update. Sourced from: <a href="https://www.eboss.co.nz/assets/">https://www.eboss.co.nz/assets/</a> marketing/supply-chain-survey/EBOSS-Construction-Supply-Chain-Q1-22-Update-1.pdf.
- [31] Ipsos. (2021). The COVID-19 pandemic and its impact on building system actors Technical Report MBIE. Sourced from: <a href="https://www.mbie.govt.nz/dmsdocument/17757-technical-report-covid-19-pandemic-and-its-impact-on-building-system-actors-research">https://www.mbie.govt.nz/dmsdocument/17757-technical-report-covid-19-pandemic-and-its-impact-on-building-system-actors-research</a>.
- [32] The U.S. Census Bureau. (2022). Monthly construction spending, January 2022. The U.S. Census Bureau. Sourced from: https://www.census.gov/construction/c30/pdf/release.pdf.
- [33] Quillen, A. (2022). Construction Costs Hit Highest Spike in 50 Years. NBCUniversal Media. Sourced from: <a href="https://www.nbcdfw.com/news/local/construction-costs-hit-highest-spike-in-50-years/2891677/">https://www.nbcdfw.com/news/local/construction-costs-hit-highest-spike-in-50-years/2891677/</a>.
- [34] Carrick, A. (2022). Double-Digit Percentage Cost Increases for Construction Materials Persist. Construct Connect Canada, Inc. Sourced from: <a href="https://canada.constructconnect.com/canadata/forecaster/economic/2022/01/double-digit-percentage-cost-increases-for-construction-materials-persist">https://canada.constructconnect.com/canadata/forecaster/economic/2022/01/double-digit-percentage-cost-increases-for-construction-materials-persist</a>.
- [35] The Urban Developer. (2022). Construction Cost Rise Highest in 16 Years. The Urban Developer. Sourced from: <a href="https://www.theurbandeveloper.com/articles/national-construction-costs-australia-december-2021">https://www.theurbandeveloper.com/articles/national-construction-costs-australia-december-2021</a>.
- [36] Hindley, D. (2021). In short supply. Build, 184(June-July 2021), 68-71. Sourced from: <a href="https://www.buildmagazine.org.nz/assets/ebooks/B184/Build184.html">https://www.buildmagazine.org.nz/assets/ebooks/B184/Build184.html</a>.
- [37] Edmunds, S. (2018). NZ desperately seeking 50,000 construction workers. Stuff. Sourced from: <a href="https://www.stuff.co.nz/business/102427066/construction-industry-facing-shortfall-of-thousands-of-workers">https://www.stuff.co.nz/business/102427066/construction-industry-facing-shortfall-of-thousands-of-workers</a>.
- [38] Islam, F. (2022). Ukraine conflict: Petrol at fresh record as oil and gas prices soar. BBC. Sourced from: <a href="https://www.bbc.com/news/business-60642786">https://www.bbc.com/news/business-60642786</a>.