



# **Regional Growth Initiatives Multi Year Appropriation**

**3b. Business Case Templates** April 2017

# **CONTENTS**

oversheet and document control 3	
necklist and annexed documents4	
KECUTIVE SUMMARY 6	ı
FRATEGIC CASE	
vestment objectives	
rategic risks	0
igh level objectives alignment	2
CONOMIC EVALUATION	5
ost/benefit breakdown	6
ROJECT PLAN1	7
oject timeline	9
ey project risks2	2
perating budget2	5
IANAGEMENT PLAN 2	7
EXT STEPS 2	9

#### ANNEXED DOCUMENTS





# **Regional Growth Initiatives Multi Year Appropriation Business Case**

# **Project Name Taranaki's Historic Cathedral Project**

#### Regional Lead/Applicant

Prepared by	Privacy of natural persons , Project + Design Manager
Prepared for	Taranaki's Historic Cathedral Project Board
Date	January 29 2018
Version	V5

#### **Document Control**

Document ID	THCP-01		
File name	THCP RGI Application		
Version Number	Issue date	Issue date Changes/actions	
V1	Commercial Information	Issue to team	
V2	Commercial Information Issue for RGI review		
V3	Commercial Information	Updated for MCH comment	
V4	Commercial Information Final Issue		
V5	Commercial Information Amended Final Issue		

#### Document sign-off

Name	Role	Sign-off date
Privacy of natural persons	Commercial Information	29 January 2018

#### Checklist and other annexes

#### **COMPLETED**

Executive summary	٧
Strategic case	٧
Economic evaluation	٧
Project plan	٧
Operational budget	٧
Management plan	٧
Next steps	٧

You should also attach any supporting documents. This must include evidence of endorsement by the regional lead which will be responsible for the relevant project, and could also include letters of support from regional stakeholders, governance documents, designs/concept development, feasibility studies, economic or risk evaluations or any document which supports assumptions, measurements or judgements made in the business case. Please list these in order below, and reference each document.

	Document (title)	Purpose	
1	Project Brief	Public consultation and communication	
2	Holmes Consulting Preliminary Design Report	Report prefacing current stage of engineering design. Actual design drawings available if required (note: large file)	
3	Preliminary Estimate, Commercial Information	Key project information	
4	Image of interior enhancements to Cathedral	Public consultation + communication	
5	Invitation to Hui Reflections on The Historic Cathedral Project - Privacy of natural persons	Transcript of interviews at Hui, September 2017	
6	Our Shared Story, Privacy of n	Current example of Visitor experience development	
7	Public statements of endorsement by commerce	Fundraising document	
8	Letter of endorsement from Privacy of natural persons	Key Regional stakeholder	

9	Letter of endorsement from Privacy of natural persons	Key Regional stakeholder	
10	Letter of endorsement from Privacy of natural persons	Key Regional stakeholder	
11	Letter of endorsement, Commercial Information	Key Regional stakeholder	
12	Letter of endorsement, Privacy of natural persons	Key Regional stakeholder	
13	Letter of endorsement by Privacy of natural persons	Key Regional stakeholder	
14	Letter of endorsement by Privacy of natural persons	Key Regional stakeholder	
15	Letter of endorsement, Commercial Information	Key Regional stakeholder	

#### **EXECUTIVE SUMMARY**

- Funding of \$5M is sought for the Taranaki's Historic Cathedral Project. The Project will restore and protect New Zealand's oldest stone, Taranaki Cathedral. It will enable the building and graveyard to be the centre piece of professionally curated displays that showcase the story of European settlement in Taranaki and the relationship between Maori and Pakeha over 175 years. Through a truthful telling of a turbulent and colourful history that saw the Church acting as a garrison, the project will make a unique contribution nationally to enhanced bi-cultural understanding and relationships in the future.
- The restoration and upgrade of Taranaki Cathedral is a construction project. This is the vital first stage of a project which sees the site significantly altered. The existing wooden Vicarage, a distinctive turn of the century villa will be relocated within the site to be much closer to the Cathedral allowing it to take on a new role as a key community facility. Between it and the Cathedral a beautiful world class welcoming space, an Atrium, will be built that will signal a radical inclusiveness from the very point of entry on to the site. The development will acknowledge the life, leadership and achievements of Ta Paora Reeves, Puketapu Te Atiawa, Archbishop, Governor General, international negotiator and peace envoy. This will be a destination that provides the visitor with a transformative educational and interpretative experience.
- The aim is to start construction in May 2019 with the works expected to take 15 months. Ideally the \$5M RGI funding would be spread over 2.5 years with a \$commercial Information and a payments of \$commercial information and a payment commercial information and a payment comm
- Consultants are well advanced on the upgrading design. Architectural work is proceeding to design enhancements that will touch the building lightly, but greatly improve its flexibility and comfort as a community gathering space for music, discussion and drama.
   Conservation work to overcome areas of stone damage, moisture ingress and scope deferred maintenance is well underway.
   The essential strengthening components will be largely unseen as every effort is made to minimise visual impacts upon the heritage fabric of the building. Steel pins and high-tech grouts will be hidden within the stone walls using techniques mastered in the Canterbury rebuild. Steel and ply bracing elements will be concealed between the slate roof and timber ceiling and additional concrete placed under the foundations.
- The formal objectives of this project are
  - to upgrade, re energise and restore Taranaki Cathedral, safeguarding a Category 1 Heritage building and its history for generations to come
  - to showcase the story the buildings and site tell of the relationship between Maori and Pakeha that happened here; a story of pride and shame told in a way that will resonate with all New Zealanders and ultimately contribute to enhanced bi-cultural relationships in the future.
  - to create a nationally significant tourist drawcard assisting the region to meet Visitor Sector growth targets identified in the Regional Growth Strategy, Tapuae Roa.

## STRATEGIC CASE

## **Investment objectives**

Project Objective One	o upgrade and restore Taranaki Cathedral	
	Taranaki Cathedral is the oldest stone church in New Zealand and is recognised as a Category 1 Heritage Building. The building and its surrounding graveyard are vitally important components in the region's history and are in danger of being lost forever as this building silently deteriorates.	
Existing arrangement	The building has been closed to the public since February 2016 after being declared Earthquake Prone. All activities previously housed in the Cathedral have been moved off site to a Hall. Tourists are not allowed to enter the building. No maintenance is being undertaken on the building despite evidence of roof leaks and stone deterioration. Some readily relocatable treasures within the building have been removed to safe storage and as the duration of the closure bites planning has begun for relocation and storage of further treasures.	
	The Cathedral was built by the community through a series of building projects over a 175 year period. For generations the Cathedral has been a place where the community of Taranaki has gathered to celebrate and grieve. The Cathedral space is the hub of the Parish and all the community work it performs.	
Business need/scope	Closure has removed the revered space and its stories from the lives of the very families who built it with a consequent loss of pride, historical fabric and cultural identity.	
business needy scope	Closure impacts upon the regional economy as important commemorations and family weddings and celebrations are conducted elsewhere, often out of the region.	
	Prolonged closure threatens the strength of existing community outreach programmes and work with the vulnerable in the community.	
	Closure has removed a unique tourist offering from the Taranaki region	
How will the project meet	Upgrade and restoration works will allow Taranaki Cathedral to reopen, enabling this community to reconnect with its past, and safeguard a unique historical asset, allowing it to play an ongoing role in the economic life and identity of the Taranaki region.	
this need?	It is the essential first step in the Taranaki's Historic Cathedral Project.	

Project Objective Two	To showcase the Story of our Past and Future
	The oldest stone church in New Zealand is closed. The interior, rich with artefacts and stories of the relationships between Maori and Pakeha from earliest New Zealand settlement is unavailable as a visitor and educational experience.
Existing arrangement	Educational visits from schools and tour groups have ceased since closure
	The Cathedral was an integral part of Pukeariki's Historic Walking Tours but since closure the tour quickly skirts the exterior of the building with a consequent loss of regional tourist income and engagement from visitors.
Business need/scope	Taranaki Cathedral and its site and are superbly placed to tell the stories of European settlement and the changing relationships between Maori and Pakeha since earliest times. There is a thirst amongst New Zealanders, especially our youth for the real stories of our history that can be experienced here- of Land wars, a disillusioned settler community and a garrison church. Some stories will engender pride and some shame, but their telling will be to the education and interest of all because they are reflective of not just this region's history but of our nation.  Visits to cultural institutions and historic places are a significant reason for many people to travel demostically and internationally. Taranaki Cathedral
	many people to travel domestically and internationally. Taranaki Cathedral and its site have the potential to be a huge tourist drawcard for the region.
	The Historic Cathedral Project will re open the building bringing our history alive for all visitors – young, old, local or international. The destination will provide a transformative educational and interpretative experience through professionally designed displays, audio visual guides and multi media resources. This will be a truthful and engaging telling of an at times turbulent relationship between Maori and Pakeha as the cathedral and the region grew over 175 years.
How will the project meet	The second stage of The Project acknowledges the life and achievements of Sir Paul Reeves, Ta Paora, a man of two cultures who saw Taranaki Cathedral "as a place where the right relationship between Maori and Pakeha could be modelled" <sup>†</sup> . His life story and contribution to peace-
this need?	making globally points to the exciting future of reconciliation as the bi cultural partnership develops here in our country.
	Iwi engagement is well underway and will add a hugely important cultural dimension to this project.
	Taranaki's Historical Cathedral Project will ensure the visitor sector has a unique, nationally significant offering that differentiates Taranaki from other regions. For this reason it is understood that there will be specific references and prioritisation of The Cathedral Project in Visitor Sector Action Plans developing from the Tapuae Roa Strategy document.
	<sup>‡</sup> See Annex 5: Privacy of natural persons, Hui in New Plymouth September 2017

Project Objective Three	Re-energise the building by improving its flexibility as a community gathering space for music, discussion and drama.	
Existing arrangement	The Cathedral has a wonderful acoustic with a renown organ but its inflexible pew seating and succession of floor levels hinders its usage for variously sized and types of occasions.  The building's current lighting is inflexible and detracts from the ambience and beauty of the architectural form.  The existing gas heating system performs poorly and is contributing to moisture movement through the stonework.	
	There is demand from the performing arts community for a space with the atmosphere and size of the Cathedral but the current interior configuration precludes that use – it is totally inflexible and unsuited to requirements of today's audience.	
Business need/scope	Diversification of use is required. Cathedrals in United Kingdom have safeguarded their relevance and positions as important cultural centres by ensuring they can meet the needs of their communities and are seen as ideal places to host activities as diverse as art exhibitions and business interest groups meetings and debates. <sup>‡</sup>	
	<sup>‡</sup> Cathedrals & Their Communities: A report on the diverse roles of cathedrals in modern England. Dept for Communities and Local Government	
	New comfortable and readily moveable seating will be introduced and a single raised floor through the sanctuary area will be created to serve a wider range of users.	
How will the project meet this need?	New heating and responsive lighting will be designed to improve the comfort and experience within the building	
	The Chapel area of the Cathedral will be enclosed by glazing to allow this beautiful intimate space to be always available for quiet contemplation even while visitors or others are using or moving around the building.	

# **Key strategic risks**

Risk	Responsible party	Risk treatment (by applicant)
Inadequate funding extends closure and community disengagement occurs. Church abandons building and commissions demolition to ensure public safety.	Taranaki's Historic Cathedral Project Board	Taranaki's Historic Project Board formed. Initial project scope developed and tested with key community leaders and stakeholders, public and parish feedback. Project scope altered to reflect public input. The Historic Cathedral Project launched and a fund raising professional engaged to advise on fund raising strategy. Fund raising committee headed by experienced leader. Team actively seeking a range of public and private funding opportunities.  Commercial Information will be targeted with thorough application + ensure advisers to Commercial Information are continuously consulted and well informed of The Project Communication strategy developed to keep public and parish engaged and informed throughout (website, radio, social media). Key local stakeholders — Commercial Information  provided with one on one updates. Parish forums regularly held.
Seismic event occurs with significant loss of the building and contents prior to upgrade occurring	Taranaki's Historic Cathedral Project Board	Design work towards the upgrade is well advanced but construction can only proceed when funding in place. Currently safety of public is assured by closure of the building. Removal of easily relocatable items from interior has occurred. Removal of organ and reredos currently being planned A 3D Laser scan of the building interior and exterior has recorded the building and its current condition in detail. The building is insured.

Inadequate interest from Visitor Sector	Taranaki's Historic Cathedral Project Board	The project scope and intent is well researched and supported. Visits to cultural institutions and historic places are a significant reason for many people to travel domestically and internationally.  Tapuae Roa, Taranaki Regional Economic Growth Strategy Aug 2017 states the visitor sector is currently under developed with significant potential to build upon the cultural life and history of the region"premium products can attract premium rewards"  Privacy of natural persons  states "having access to the physical spaces and the stories that this project plans to deliver will enhance the offerings available and draw in people to the region who may not have considered coming before". See Annex 8.
Robustness of proposed engineering design – will it work, is it best solution?	Taranaki's Historic Cathedral Project Board	Holmes Consulting was selected as Structural Engineer as they have vast experience in earthquake engineering in Christchurch and Wellington. An Engineering Peer review was considered best practice however and is currently underway. Commercial Information are supportive of the peer review. Results are pending but have resulted in further site investigations being ordered.
Robustness of Cost Estimates- Are costs realistic?	Taranaki's Historic Cathedral Project Board	commercial Information Quantity Surveyors have provided estimates on upgrade costs at Engineering Concept and again at Engineering Preliminary Design stages. Further estimates will be undertaken by commercial information at the conclusion of the Peer Review and at Developed Design stage (see Project Timeline, pg 19). This information will be fed in to and allow for updates of the Operating Budget (pg 25). This information will be relayed to funders as required.
Resource Management Act delays	Taranaki's Historic Cathedral Project Board	New Plymouth District Council planners are fully informed of the project and a Non-Notified Resource Consent application is required for this first upgrade stage.  Commercial Information are fully informed and supportive of the upgrade. An Archaeological Assessment of the excavations required has been completed and Commercial Information have granted an Archaeological Assessment Authority  Local iwi, Ngati Te Whiti have welcomed involvement in the project. They have been consulted and signed off on necessary excavation work required (foundations).

# High level objectives alignment

Stakeholder	Relevant high level objective(s)	Explain contribution/alignment
Ministry for Culture & Heritage	To promote a confident and connected culture	The Cathedral was built by the community through a series of building projects over a 175 year period. For generations the Cathedral has been a place where the community of Taranaki has gathered to celebrate and grieve. The Cathedral space is the hub of the Parish and all the community work it performs.
		Taranaki Cathedral and its historic site hold a unique story of European settlement and the relationship between Maori and Pakeha settlers. This Project will use the site and buildings, professionally designed displays, audio visual guides and multi media resources to tell this story, making a unique contribution to enhanced bi-cultural understanding and relationships in the future.
	To support maintenance of cultural infrastructure such as heritage buildings, museums, art galleries and performing arts venues	Taranaki Cathedral is New Zealand's oldest stone church. It is a Category 1 Heritage building. Indefinite closure threatens the buildings existence.  This Project ensures its retention and heritage values remain as well as touching the building lightly to enhance its usability as a community space for performance, debate or exhibition.
Tapuae Roa Strategy- (Taranaki Regional Economic Development Strategy)	Growth of Taranaki's Tourism and Visitor Sector	Taranaki Cathedral is New Zealand's oldest stone church. It is a Category 1 Heritage building, a nationally recognised treasure. An upgraded and re energised Cathedral safeguarding and showcasing the stories of the region widens domestic and international visitor options in the region and will be an important part of achieving the aspirational target of ""% increase in tourism per annum. This historic building, site and story offers an all year, all weather experience engaging the visitor of any age or fitness on multiple levels.

Venture Taranaki Trust	Drive and facilitate sustainable, diverse economic growth in Taranakithe place to visit	A re opened Cathedral can cement Taranaki's reputation not just as a centre for the arts, but as a destination for heritage and culture. Currently the region has few historical attractions and nothing of the cathedral's mana and scale. An upgraded and re energised Cathedral safeguarding and showcasing the stories of the region widens domestic and international visitor options in the region.
MBIE- Regional Economic Development	Promote regional economic development focussed on growing employment and investment	Taranaki Cathedral is New Zealand's oldest stone church. It is a Category 1 Heritage building, a national treasure.  An upgraded and re energised Cathedral safeguarding and showcasing the stories of the region widens domestic and international visitor options in the region.
NPDC	Provide unique cultural and visitor experiences	Already recognised as the number 2 region in the world to visit (Lonely Planet 2017), An upgraded and re-energised Cathedral safeguarding and showcasing the stories of the region offers a unique domestic and international visitor experience.
	Preservation and appreciation of built heritage (Heritage Strategy)	Taranaki Cathedral is New Zealand's oldest stone church. It is a Category 1 Heritage building. Indefinite closure threatens the buildings existence. This Project ensures its retention and heritage values not only remain, but are brought alive.
Heritage NZ	Preservation of heritage. Public accessibility, education and appreciation of social and built heritage	Taranaki Cathedral is New Zealand's oldest stone church. It is a Category 1 Heritage building. Indefinite closure threatens the buildings existence.  This Project ensures its retention and heritage values remain while enhancing the interior to improve engagement for visitors.
		The Historic Cathedral Project will re open the building bringing our history alive for all visitors – young, old, local or international Through professionally designed displays, audio visual guides and multi media resources there will be a truthful and engaging telling of an at times turbulent relationship between Maori and Pakeha as the cathedral and the region grew over 175 years.
		The Historic Cathedral Project will bring a greater appreciation of Taranaki's social and built heritage.

MBIE	Progressively upgrade older building stock to reduce the risk to the public.	Upgrading and earthquake strengthening of heritage buildings ensures safety of public users and preservation of heritage fabric. Strengthening of unreinforced masonry buildings (URM) in close proximity to strategic transport routes is a priority. Taranaki Cathedral is located on a busy State Highway (45) with its 12m high URM northern gable just 3 metres from the footpath. This project upgrades and earthquake strengthens New Zealand's oldest stone church.
Heritage Taranaki	Preservation of heritage. Public accessibility and education about heritage	Taranaki Cathedral is New Zealand's oldest stone church. It is a Category 1 Heritage building. Indefinite closure threatens the buildings existence. This Project ensures its retention and heritage values remain while enhancing the interior to improve engagement for visitors.
		The Historic Cathedral Project will re open the building bringing our history alive for all visitors – young, old, local or international Through professionally designed displays, audio visual guides and multi media resources there will be a truthful and engaging telling of an at times turbulent relationship between Maori and Pakeha as the cathedral and the region grew over 175 years.
		The Historic Cathedral Project will bring a greater appreciation of Taranaki's social and built heritage.
Diocese of Waikato & Taranaki	Earthquake Prone Buildings policy states priority should be appropriately focussed on high risk buildings where long term sustainability is assured.	Taranaki Cathedral is New Zealand's oldest stone church. It is a Category 1 Heritage building, a national treasure. It holds stories of the Church and the region through the good and bad times. Telling its story through professionally designed displays, audio visual guides and multi media resources has the capacity to be a huge educational and transformative experience for all who come. The building has a sustainable future as an historic building, a place of commemoration, celebration, worship, education, performance and bi cultural understanding.

#### **ECONOMIC EVALUATION**

NOTE; At this early stage of development no formal economic evaluation has been completed although there has been significant discussion about the possible economic contribution. Other studies in New Plymouth, eg Berl, have been considered for relevant background data. This schedule outlines options.

Performance	Low	Medium	High	Basis and what will be needed to move from low to high
Measure	estimate	estimate	estimate	estimates
Number of domestic visitors annually*	Commercial Infor	Commercial Infor	Commercial Infor	Low estimate based on visitors adding ½ day to itinerary while in New Plymouth, with interest in local history and genealogy.  High estimate on significant music, art, drama events in Cathedral and a powerful story and exhibition attracting
				those who are historic and cultural tourists as one of the more significant reasons to visit Taranaki. Provides a wet weather option and exhibitions and offering is refreshed every 3 to 5 years. Adds an extra day to their stay
Number of international visitors annually* *This excludes attendance at church services, funerals, weddings etc	Commercial in	Commercial Infor	Commercial Infor	Low estimate based on visitors adding ½ day to itinerary while in New Plymouth, with interest in local history and genealogy.  High estimate on significant music, art, drama events in Cathedral and a powerful reconciliation story and exhibition attracting those who are historic and cultural tourists as one of the more significant reasons to visit Taranaki. Promotions by Air NZ and government diverting tourists away from congested areas will influence number growth. Provides a wet weather option and exhibitions and offering is refreshed every 3 to 5 years Adds an extra day to their stay.  Wedding numbers will increase including from out of region.
Percentage satisfaction with visit	Commo/o	Comm <sup>o</sup> %	Comm <sup>9</sup> %	Amount of investment will produce a quality product and increase satisfaction
Number of school students attending	Commercial in	Commercial in	Commercial In	exhibition programme —this number focuses on relevance to school curriculum.  Significant educational and learning opportunities. This has been a feature of the cathedral prior to its close.
Contribution to Regional Income	\$Commercial Info	\$Commercial b	Commercial Info	Based on international visitors spending approx \$^\circ\circ\circ\circ\circ\circ\circ\cir
Local economic opportunities	\$Commercial 1			of the construction value will be labour of which will be specialist and sourced externally. This represents a regional impact of person years on site at per day or person person years on site at some per day or person years on site at some per day or person years on site at person years on ye

# **ECONOMIC EVALUATION**

# Cost/benefit breakdown

	PREFERRED OPTION Requested investment	EXISTING SITUATION
Period of expected economic benefits from project (years)	Extend the life for at least another 175 years	Cathedral is 175 years from first construction.
Capital/whole of life costs	This has yet to be assessed	An economic review will be conducted as stage two is finalised.
Cost-benefit analysis of monetary of	costs and benefits	
Present value of monetary benefits	Unable to determine at this time	An economic review will be conducted as stage two is finalised.
Present value of costs	As per budget	Final planning for stage two being finalised.
Net present value	Unable to determine at this time	An economic review will be conducted as stage two is finalised.
Benefit/cost ratio	Unable to determine at this time	An economic review will be conducted as stage two is finalised.

#### PROJECT PLAN

#### Outline the procurement process used/to be followed

#### 1 PROCUREMENT OF DESIGN CONSULTANTS

A Project Manager has been appointed to represent the Owner and Taranaki 's Historic Cathedral Project Board. The Project Manager is a Registered Architect with widespread experience in heritage and building survey work. The PM reports to the Governance Board. Sign off on all procurement will be the responsibility of the Board.

The following list of consultants have already been engaged in this project:

Holmes Consulting (Structural Engineering)

Commercial Information, (Architects)

Commercial Information (Quantity Surveyors)

Privacy of natural persons (Archaeologist)

Ian Bowman (Conservation Architect)

Privacy of natural persons (Structural engineer, peer review)

These consultants have been selected based on their specialised knowledge in the relatively unique field of restoring unreinforced masonry buildings of this age and type or their work with sacred heritage fabric. Credentials/references of each was discussed / evaluated with other project managers involved in earthquake rebuild projects (in Christchurch) and heritage rebuilds. Each consultant has/is contracted for services based on fee estimates for defined stages of the work.

Work is currently underway to confirm a small team to shape the brief (the content and key measurables) of the Visitor Experience. Privacy of natural persons has offered expertise and key iwi figures have signalled support for involvement. Work has begun amongst the wider Cathedral parish on content with a "Shared Story" educational series that began in October 2017. The connections and feedback from this series are providing invaluable pointers and material for the proposed experience. See Annex 6: Our Shared Story.

Once content and personnel are confirmed, a brief and tender opportunity will be provided to experienced Exhibition & Display Designers (see Timeline pg 19).

#### 2 PROCUREMENT OF BUILDING CONTRACTOR

The construction skills required in this project are highly specialised and will use high tech drilling equipment and grouts. The trades people that will be required are also quite rare- skilled stone masons and slate roof applicators for instance.

For this reason, Holmes Consulting have recommended Early Contractor Involvement (ECI). This involves utilising the expertise and experience of a particular contractor or tradesperson as the documents and design is finalised to ensure ease of buildability. This is likely to mean that certain sub contractors (rather than a main contractor) would gain status of Nominated Subcontractor so that any main contractor tendering for the work would use that person for that section of the works.

#### Outline the key project requirements, used/to be used in procurement

#### Commercial Information

Instead a pre-qualification of tenderers will be required. Key information required from potential Contractors will be :

Overall experience in unreinforced masonry restoration

Track record in projects of this size- demonstrate sound financial and time management

Satisfactory references from clients with similar projects

Financial security/ resources

Staff resources – skills, numbers, experience

Insurances in place and current

Health + Safety record

ommercial Information	

## **Scheduled Payments**

DATE	Project milestone	Associated payment	Evidence/reporting required
Commercial Information	Early Contractor Involvement- to inform		
	specialist work		
Commercial Informa	Call for pre registration and qualification		
	of main contractors		
Commercial Informa	Review of cost estimates based on		
	detailed design		
Commercial Information	Contract Documents completed		
	(coordinated by Architect). Application		
	for Building consent		
Commercial Information	Selection and notification of Tenderers		
Commercial Information	Tender package released. NZIA		
	Conditions of Tender		
Commercial Information	Tenders close		
Commercial Information	Evaluation of Tenders		
Commercial Information	Contract award. NZIA SCC 2016 (or		
	current version )		
Commercial Information	Building Consent Granted. Construction		
	begins		
Commercial Information	Construction continues, Monthly		
	Progress Claim assessed and paid	see Note 1, 2	see Note 1, 2, 3
Commercial Information	Construction continues, Monthly	Nata 4.2	and National 202
	Progress Claim assessed and paid	see Note 1, 2	see Note 1, 2, 3
Commercial Inform	Construction continues, Monthly	and Nato 1 2	soc Note 1 2 2
	Progress Claim assessed and paid	see Note 1, 2	see Note 1, 2, 3
Commercial Information	Construction continues, Monthly	soo Noto 1 2	soo Noto 1 2 2
	Progress Claim assessed and paid	see Note 1, 2	see Note 1, 2, 3
Commercial Information	Construction continues, Monthly	soo Noto 1 2	soo Noto 1 2 2
	Progress Claim assessed and paid	see Note 1, 2	see Note 1, 2, 3
Commercial Information	Construction continues, Monthly	see Note 1, 2	see Note 1, 2, 3
	Progress Claim assessed and paid	See Note 1, 2	see Note 1, 2, 3
Commercial Information	Construction continues, Monthly	see Note 1, 2	see Note 1, 2, 3
	Progress Claim assessed and paid	See Note 1, 2	see Note 1, 2, 3
Commercial Informatio	Construction continues, Monthly	see Note 1, 2	see Note 1, 2, 3
	Progress Claim assessed and paid	See Note 1, 2	see Note 1, 2, 3
Commercial Information	Construction continues, Monthly	see Note 1, 2	see Note 1, 2, 3
	Progress Claim assessed and paid	300 NOIC 1, 2	300 NOIC 1, 2, 3
Commercial Information	Construction continues, Monthly	see Note 1, 2	see Note 1, 2, 3
	Progress Claim assessed and paid	300 HOLC 1, 2	300 11000 1, 2, 3
Commercial Information	Construction continues, Monthly	see Note 1, 2	see Note 1, 2, 3
	Progress Claim assessed and paid	130 1.000 1, 2	200 11000 1, 2, 0
Commercial Information	Construction continues, Monthly	see Note 1, 2	see Note 1, 2, 3
	Progress Claim assessed and paid	130 1.000 1, 2	
Commercial Information	Construction continues, Monthly	see Note 1, 2	see Note 1, 2, 3
	Progress Claim assessed and paid		

#### PROACTIVELY RELEASED - Taranaki Historic Cathedral Business Case

Commercial Information	Practical Completion. Partial payout of retentions	see Note 1, 2	see Note 1, 2, 3
Commercial Inform	Defects Liability Period	see Note 1, 2	see Note 1, 2, 3
Commercial Information	Defects Liability Period	see Note 1, 2	see Note 1, 2, 3
Commercial Informatio	Defects Liability Period over when works completed satisfactorily. Payout of retentions	see Note 1, 2	see Note 1, 2, 3

Notes:		
Commercial Information		
		-

# **Key project risks**

Risk	Responsible party	Risk treatment (by applicant)
Poor quality of Construction Tenders	PM, QS	Procurement method chosen will avoid this. Early Contractor Intervention and Pre Qualification of Tenderers will ensure market is well informed of scope of project and contractors have the information and ability to tender.
Tender prices exceed budgeted funds	PM, QS,	Quantity Surveyor updates estimates as project develops allowing greater accuracy. (see Project Timeline, pg 19). These estimates will allow for the Operating Budget to be updated.  The Quantity Surveyor Estimate of \$commercial includes a contingency.  For additional risk mitigation a \$commercial informal all of project contingency has been required by Governance Board.  The commercial informal contributions to the project are already flowing in which will assist budget control.
Lower than expected Visitors and Use of Upgraded Cathedral	PB	The Project Board has listened to the community to ensure relevance. The initial project scope was developed and tested with well key community leaders and stakeholders, the parish and public. Project scope was then altered to reflect and align with feedback received. The Historic Cathedral Project was then launched. The Our Shared Story (see Annex 6) series currently being run is providing clear evidence of interest in the historical story that will be professionally showcased.  Free and frank opinions  See Annex 8
		Commercial Information  Overseas evidence provides proof that diversification of use of Cathedral spaces is supported. Cathedrals in United Kingdom have safeguarded their relevance and positions as important cultural centres by ensuring they can meet the needs of their communities and are seen as ideal places to host activities as diverse as art exhibitions and business interest groups meetings

		and debates.*
		and debates.
		*Cathedrals & Their Communities: A report on the diverse roles of cathedrals in modern England.  Dept for Communities and Local Government
(Risk to Funder)	PM, QS	Commercial Information Quantity Surveyors have provided
Project achieved at lower expenditure than budgeted		estimates on strengthening costs at Engineering Concept and again at Engineering Preliminary Design stages. These have been used to develop the Operating Budget, (pg 25). Further estimates will be undertaken by commercial information at the conclusion of the Peer Review and at Developed Design stage (see Project Timeline, pg 19). This information will be fed in to and allow for updates of the Operating Budget. This information will be relayed to funders who may wish to adjust their support accordingly.
Existing building condition	PM, E, A, QS	Extensive investigation work of wall interiors
differs from expectation or		undertaken during Peer Review phase to inform
changed scope of work required with cost implications		engineering design. Thorough documentation from consultants to
required with cost implications		avoid areas of unclear scope. Thorough planning
		and consideration of alternatives during design
		stages to avoid change or scope creep.
		There is a contingency built in to budget
Contractor error in tender	PM, QS	Price is only one factor in tender award. QS involvement in evaluation of tenders will eliminate
pricing endangers their viability and ability to		unrealistic prices and identify large errors
complete project		mitigating this risk
Poor weather slows work and threatens cost blow out	PM	Contract is commercial information so weather does not
threatens cost blow out		influence cost. The placement and maintenance of an all-weather shrink wrap around the building will
		be included in the Tender Conditions to prevent
		delay /weather damage
Contractor lacks necessary	PM	Pre qualification of Tenderers will prevent this
skills		situation
Fire or flood or vandalism	PM	Contract Works Insurance will be taken out by
damages building during works		building owner. Securing of building site is
		Contractor's responsibility.
Contractor has accident	PM	Contractor will be required to have adequate
damaging his plant and		levels of Public Indemnity Insurance, Motor
equipment		Vehicle and Plant Insurance.

Contractor goes in to Liquidation after another project goes sour	PM	Pre qualification of Tenderers will alert selection panel of other projects contractors involved in, which should prevent this situation.  Legal advice immediately required and site locked and all access prevented while situation sorted.
Worker injury	Contractor	Architects scope of work includes ensuring Health + Safety in design across all disciplines. Contractors Health + Safety record will be part of Pre- Qualification selection. Contractor controls site and must supply Project Specific Health + Safety Plan and keep Health + Safety registers.
Changes to Project Team	РВ	Professional handover process enacted. Taranaki has a skilled workforce to draw upon.

Key to Responsible Party

E Engineer

CA Conservation architect

QS Quantity surveyor

PM Project Manager

A Architect

PB Project Board

# Operating budget

A) CATHEDRAL ONLY BUDGET		TARANA	TARANAKI'S HISTORIC CATHEDRAL PROJECT	TORIC	ATHEDI	<b>3AL PRO</b>	JECT		
Operating Budget	Comm	Comm	Comm	Comm	Comm	Comm	Comm	Comm	Total
	<del>\$</del>	<del>\$</del>	<del>\$</del>	<del>\$</del>	<del>\$</del>	<del>\$</del>	<del>\$</del>	<del>\$</del>	<del>\$</del>
Expenditure									
Capital Expenditure - Building *	Comm	Comm	Comm	Comm	Comm	Comm	Comm	Comm	Comn
Capital Expenditure - Exhibit/Display		Comm	Comm	Comm	Comm	Comm	Comm	Comm	Comm
Contingency **	Comm	Comm	Comm	Comm	Comm	Comm	Comm	Comm	Comm
TOTAL Capital Cost	Comm	Comm	Comn	Comm	Comm	Comm	Comm	Comn	Comn
	Comm	Comm	Comm	Comm	Comm				
Operating Expenditure									
Campaign Costs	Comm	Comm	Comm	Comm	Comm				Comm
Operating costs funded									
TOTALOperating Costs	Comm	Comm	Comm	Comm	Comm	Comm	Comm	Comm	Comn
Co-funding Secured -	Comm	Comm	Comm	Comm	Comm				Comm
Co-funding - planned -		Comm	Comm	Comm	Comm	Comm	Comm	Comm	Comm
Co-funding - unsecured									
TOTAL	Comm	Comm	Comm	Comm	Comm	Comm	Comm	Comm	Comm
Operating Funding Required	Comm	Comm	Comm	Comm	Comm	Comm	Comm	Comm	Comn
Capital funding Required	Comm	Comm	Comm	Comm	Comm	Comm	Comm	Comm	Comn
Total Capital and Operating Costs	Comm	Comm	Comm	Comm	Comm	Comm	Comm	Comm	Comm
Total Funding (above)	Comm	Comm	Comm	Comm	Comm	Comm	Comm	Comm	Comm
Funding Shortfall	Comm	Comm	Comm	Comm	Comm	Comm	Comm	Comm	Comm
* Quantity Surveyor estimate includes conti	es contingency of \$	Comr	(industry standard for complex restoration of historic building)	andard for	complex r	estoration	of historic	building).	
** Additional all of project contingency as re	quired by	THCP Gov	as required by THCP Governance Board	oard.					

Regional Growth Initiatives Multi Year Appropriation | Business Case Templates

B) TOTAL PROJECT		FARANA	KI'S HIS	STORIC	CATHEDI	TARANAKI'S HISTORIC CATHEDRAL PROJECT	JECT		
Operating Budget	Comm	Comm	Comm	Comm	Comm	Comm	Comm	Comm	Þ
	<del>\$</del>	<del>\$</del>	<del>\$</del>	<del>\$</del>	<del>\$</del>	<del>\$</del>	<del>\$</del>	<del>\$</del>	\$₹
Expenditure									
Capital Expenditure									
Capital Expenditure - Building	Comm	Comm	Comm	Comn	Comm	Comm	Comm	Comm	
	Comm	Comm	Comm	Comn	Comm	Comm	Comm	Comm	
Capital Expenditure - Atrium				Comm	Comm	Comm	Comm	Comm	
Vicarage Alteration				Comm	Comm	Comm	Comm	Comm	
Site Works				Comn	Comm	Comm	Comm	Comm	
Contingency - Cathedral	Comm	Comm	Comm	Comn	Comm	Comm	Comm	Comm	
Contingency - stage two				Comm	Comm	Comm	Comm		
TOTAL	Comm	Comm	Comm	Comm	Comm	Comm	Comm	Comm	
Operating Expenditure	Comm	Comm	Comm	Comm	Comm	Comm	Comm	Comm	
Future operating costs									
TOTAL									
Co-funding Secured -	Comm	Comm	Comm	Comm	Comm	Comm	Comm	Comm	
Co-funding - planned -	Comm	Comm	Comm	Comm	Comm	Comm	Comm	Comm	
Co-funding - unsecured	Comm	Comm	Comm	Comn	Comm	Comm	Comm	Comm	
Regional Growth Initiative	Comm	Comm	Comm	Comm	Comm	Comm	Comm	Comm	
TOTAL	Comm	Comm	Comm	Comm	Comm	Comm	Comm	Comm	
NET Annual Cash flow	Comr	Comm	Comm	Comm	Comr	Comr	Comr	Comr	
Note;			Comm						

#### MANAGEMENT PLAN

#### 1. Project Management Process

The construction project will be managed by professional consultants skilled and experienced in large scale, high value and complex building work. They report to The (Historic Cathedral) Project Manager, a Registered Architect of 25 years experience. All consultants have solid track records of similar project work.

The principal consultants are.

Holmes Consulting (Structural Engineering)

Commercial Information, (Architects)

Commercial Information (Quantity Surveyors)

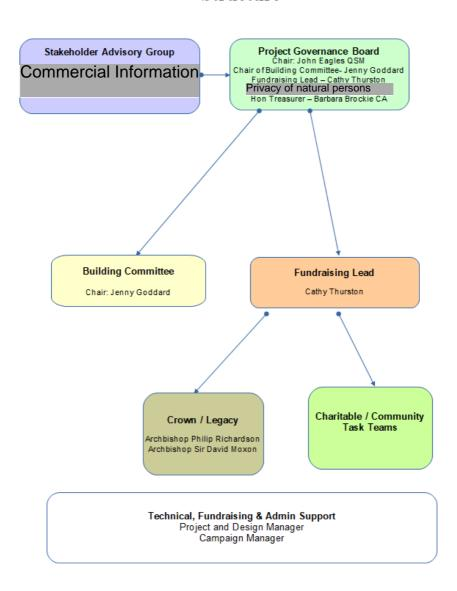
Privacy of natural persons (Archaeologist)

Ian Bowman (Conservation Architect)

#### 2. Key Project Arrangements

**Governance Structure** 

# Taranaki's Historic Cathedral Project Structure



#### **Key Roles**

#### Governance Board Chair

#### John Eagles

Recently retired Solicitor. QSM for community service. Chairperson of Taranaki Anglican Trust Board Life member and committee member of Pukeiti. Life member and committee member of CCS Disability North Taranaki. Director Taranaki Rugby Union. Trustee of several other Charitable Trusts and Not For Profits

#### **Building Committee Chair**

Project and Design Manager

#### Jenny Goddard

Registered Architect, ANZIA, B Arch (hons), Dip Blg Survey

Chairperson Taranaki Arts Trail, Treasurer of Pukekura Rotary Club, Trustee Pukekura Education Trust, Trustee Tainui **Rest Home** 

#### **Fund Raising Chair**

#### Cathy Thurston

An accomplished General Manager with over 20 years experience at a senior executive level in both Human Resources and management with a passion for making a difference in the community and the determination to deliver. Experience in fundraising has included. Cathy led the project to raise funds for the Len Lye Centre which successfully met the funding target of \$ commercial Int.

#### Governance Board Member

#### Privacy of natural

persons

#### Governance Board Member

Barbara Brockie, Chartered Accountant.

Strong record of commercial accounting practice and support to the voluntary sector.

Building Committee member	
Privacy of natural	
persons	

#### **Ownership**

The Taranaki Anglican Trust Board will continue to be Owner of the building. Governance of Taranaki Cathedral will be by an external stakeholder group comprising

#### 3. Post Project Evaluation

A robust review of the spend to budget, consultant effectiveness, actual vs projected project duration, and health and safety performance will be included in post project evaluation reports to funders. Experience gained from this review will be of benefit for the latter stage of the Historic Cathedral Project.

Measurement of achievement objectives

Visitor counts will be based on welcome desk attendant count.

Visitor survey re origin, satisfaction and commentary will be based upon similar done at Christchurch Cathedral and Len Lye Centre. Intention would be to survey seasonally for first 2 years. Cathedral space bookings will provide clear evidence of usage month on month.

#### **NEXT STEPS**

Our project planning is well detailed in to the next 18 months. Refer to our Project Timeline (flow chart) for next steps upon funding receipt.



# CATHEDRAL PROJECT

A TARANAKI TAONGA

UNDERSTANDING OUR PAST, BUILDING OUR FUTURE





UNDERSTANDING OUR PAST, BUILDING OUR FUTURE

The *Historic Cathedral Project, a Taranaki Taonga*, will remediate this beautiful building, currently closed for earthquake strengthening, *and* ensure its future. The vision is to restore New Zealand's oldest stone church to ensure one of our nation's most significant sites remains to capture the soul of our region for generations to come.

"Our country's oldest stone Church and one of our nations most significant historic sites, captures the 'soul' of our city and our region".

- The Historic Cathedral Project<sup>1</sup> will secure Taranaki's Cathedral for the people of New Plymouth, the Taranaki region and the nation. This project will
  - earthquake strengthen the historic building,
  - enhance its interior and create a range of dynamic spaces for worship, arts, music, drama, cultural and community events, educational opportunities and social services,
  - following the remediation of the cathedral the Project will develop a beautiful, world class welcoming space providing a dramatic "bridge" between the Cathedral and the historic vicarage which will be redeveloped as a key community facility.
- The Cathedral, and its historic site, hold a unique story of European settlement and the relationship between Maori and settlers over 175 years. *The Historic Cathedral Project* will use the site and the buildings to tell this story, making a unique contribution to enhanced bi-cultural understanding and relationships in the future.

"All Taranaki's young people need to be able to visit, and to learn the stories the cathedral and site are waiting to tell. Some of those stories will engender pride, and some will truly get us thinking.

But they encapsulate this region and this country's history"

This development will acknowledge the life, leadership and achievements of Sir Paul Reeves. Ta Paora,


(Puketapu, Te Atiawa), was the first Maori Archbishop and first Maori Governor General of New Zealand. He made a unique contribution to education, and to peacemaking and reconciliation here in Aotearoa New Zealand and internationally in South Africa, Guyana, Ghana and Fiji as the Commonwealth Secretariat special envoy. While Sir Paul was a direct descendent of Te Whiti o Rongomai, Lady Beverley Reeves is the great, great grand-daughter of Robert Reid Parris, controversially involved in the Waitara Purchase among other Taranaki land dealings.




<sup>&</sup>lt;sup>1</sup> Connected to this project, but subsequent to it, is the opportunity to re-develop the northern site to create a source of income to ensure that this building can be operated and maintained into the future.

#### THE CATHEDRAL PROJECT

## **EXISTING SITE DETAIL**



## PROPOSED SITE DEVELOPMENT DETAIL





#### Sacred, historical, vibrant, serving

The Taranaki Cathedral Church of St Mary's, and the site it sits on, is of unique significance for New Plymouth, the Taranaki Region and for the nation.

The Cathedral was built in a number of stages over its 175-year history. Each stage of its development was only possible through significant wider community involvement. The original building, still part of the current structure, saw the whole community engaged in its construction. Saving St Mary's and enabling it to continue to serve the whole community into the future, will also only be possible through such wide community support.

Steeped in history, St Mary's is a place of exceptional beauty and poignancy. The buildings, grounds and graveyard tell the story of Taranaki. This history, the good and the bad, is our greatest teacher. Our stories, honestly told, can positively shape our present and our future. In recent years St Mary's has been a community prepared to honestly face up to the realities of its relationship with Maori.

For generations the Cathedral has been a place where the community of Taranaki has gathered to celebrate and to mourn.

It's exceptional acoustic, extraordinary ambience, and profound wairua, makes it a unique venue for music, art and drama; all that celebrates human creativity and nourishes the human soul. Over the years St Mary's has hosted musicians, modern and traditional, famous and unknown, big bands, art installations, chamber groups, opera, theatre, choirs and ensembles from our local communities, and from across the globe.

The Food bank, Community café, Stop Inn (the activities and any proceeds of these initiatives go entirely to support the wider community), programmes for children and young people, hospital chaplaincy, aged care through Tainui Home, counselling services and numerous other initiatives have been started and continue to be supported through the St Mary's community. The wider Anglican Church through its parishes, the Bishop's Action Foundation and the many programmes and initiatives under it's umbrella make a significant and positive contribution to the Taranaki community.

#### Built by the community, for the community

The essence of any cathedral is that it *belongs to the whole community*. Long before it became a Cathedral this was true for St Mary's. In the week leading up to its consecration as a Cathedral in 2010 several thousand people attended the more than different events, with over people attending the service of consecration. The consecration became a celebration of what St Mary's already was; a place with wide open doors and generous hospitality. Whether that has been by welcoming the members of the emergency services and other groups for an annual thanksgiving service, or large numbers of children from local schools for educational visits, or its open-door policy for funerals and weddings.

#### The challenges facing the survival of this Cathedral

The Taranaki Cathedral has undergone a Detailed Earthquake Assessment which assessed the % of NBS at "%. As a consequence the building was closed to use at the beginning of February 2016. Detailed proposals for the remediation of the building have been received and initial costings have been obtained.

Several additional challenges face the cathedral:

- The cathedral site includes the old vicarage, a distinctive historic, wooden building which will be redeveloped to serve another essential purpose.
- The nature of the cathedral building itself makes it expensive to operate. The cathedral needs a secure income stream to provide for the ongoing operational costs of the building.
- Currently cathedral facilities are divided between two physical sites on opposite sides of the busy
  westbound one-way road. The cathedral itself on one side, while the Peace Hall, Peace lounge,
  opportunity shop and Food Bank are located on the other side of the road. This not only severely limits
  a wide ranging use of the cathedral but presents a significant ongoing risk for those needing to cross
  between the two sites.

It is essential that the remediation of St Mary's ensures its future. The redevelopment of the northern site will achieve this.

#### Project elements:

- Earthquake strengthen the cathedral.
- Enhance the inside of the cathedral to enable greater flexibility of use for both contemporary worship and liturgical use, and for music, drama and other appropriate activities. Remove pews, establish flexible seating, open up the space in choir and sanctuary and create a single raised floor area.
- Develop a beautiful, world class welcoming space providing a dramatic "bridge" between the cathedral and the historic vicarage which will be redeveloped as a key community facility.
- Develop the cathedral facilities in such a way as to enable it to continue to respond to community needs with the flexibility to adapt to changing needs, in ways that align with the values of the cathedral.

The remediated cathedral, its dramatic new welcoming space and the repurposed vicarage are the key building elements of this project.

These are **the** sacred spaces, and they are the spaces for exhibitions and for learning. They are also **the** spaces in which to offer hospitality, just as they are the spaces where the whole community are welcomed to celebrate or to grieve. They are the spaces where creativity in drama, music and art will be enjoyed. The whole site and its buildings will be a transformative educational and interpretive experience.

This is the way the ancient Cathedrals serve their communities they are generous open spaces which are multi purposed.

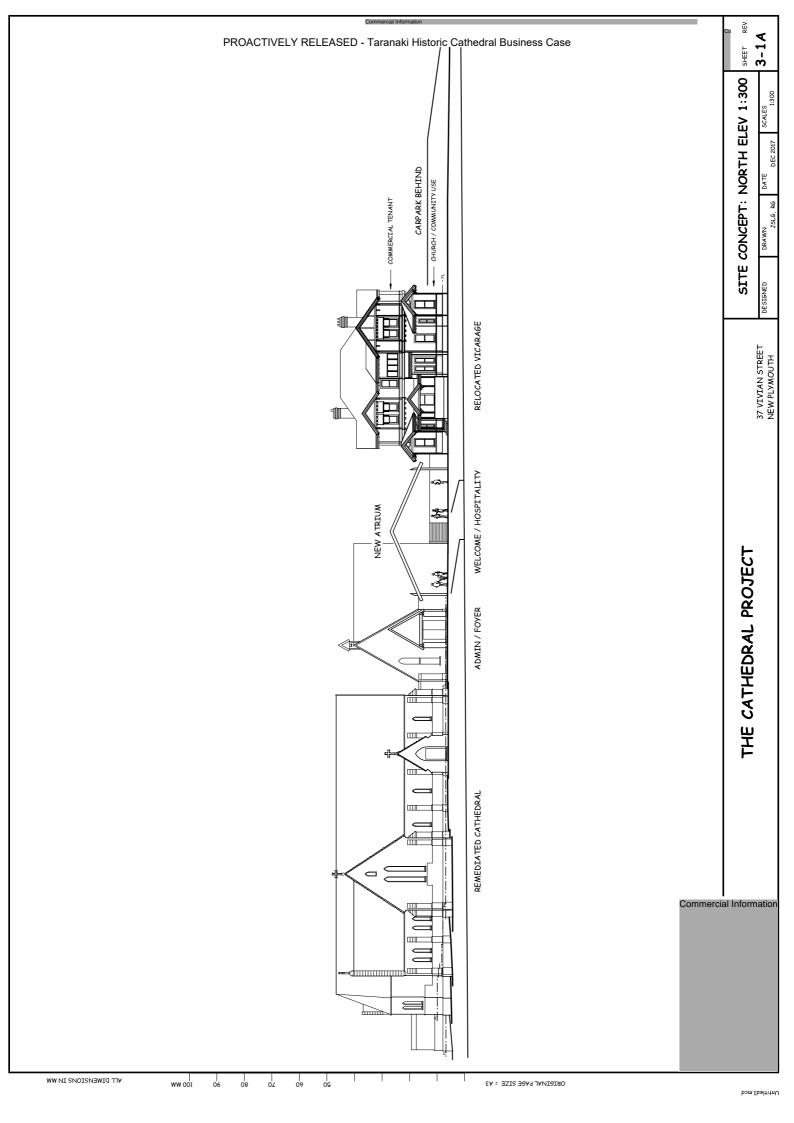
#### Design priorities:

The **historic integrity of the site** itself needs to be considered as a whole as specific elements are developed. Any developments need to accentuate and enhance the buildings and site and:

- enable an engagement with contemporary spirituality.
- speak of a church and treaty based reconciling partnership.
- reflect Taranaki kawa.
- speak of peace and reconciliation in a way that points to the unique significance of Parihaka.
- speak of hospitality, welcome and a radical inclusiveness from the point of entry onto the land.
- acknowledge and honour those buried in the graveyard and the graves of the chiefs on the adjoining vicarage land.
- acknowledge the life, leadership and achievements of Ta Paora Reeves, *Puketapu Te Atiawa, Archbishop, Governor General, international negotiator and peace envoy.*
- truthfully represents the history of the Church in Taranaki.
- model the shape of bicultural partnership going forward.
- honour the ancient beliefs and karakia of Taranaki.
- celebrate contemporary art, weaving, and carving, music and drama.
- use AV and other forms of new technology to tell the story and commend the Gospel.

The key to this kaupapa is to allow the cathedral and its site to tell their (his)story with truth and confidence in a way that invites us into a bigger future focused story or vision.











# Taranaki Cathedral - Church of Saint Mary Seismic Strengthening

Date: 31 March 2016 HCG Job No.: 109825

Concept Strengthening Structural Design Report rev 0









H**cInies**ConsulingGroup



Project Name: Taranaki Cathedral – Church of Saint Mary

Concept Strengthening Structural Design Report

Prepared For: Taranaki Cathedral – Church of Saint Mary

Date: 31 March 2016

Project No:

Revision No: 0

Prepared By:

# Privacy of natural persons

Reviewed By:

# Privacy of natural persons

Privacy of natural persons

DESIGN ENGINEER

Privacy of natural persons

PROJECT DIRECTOR

Holmes Consulting Group LP Wellington Office

# CONCEPT STRENGTHENING STRUCTURAL DESIGN REPORT

### 1. Executive Summary

The structural design presented in this Concept Design Report is based on analysis work outlined in our Detailed Seismic Assessment Report. This package and appended sketches is intended to clarify the extent and level of structural intervention required to achieve improved seismic performance of the Taranaki Cathedral – Church of Saint Mary. Initial budget estimates could also be prepared by an experienced Quantity Surveyor, familiar with this type of heritage work.

Our Detailed Seismic Assessment Report (rev 0 dated 22 December 2014) outlined that the overall building performance falls below the earthquake prone threshold of New Building Standard (NBS) when assessed against a 1000 year seismic event consistent with an Importance Level 3 (IL3) building classification.

Live load capacity of the floors, restraint of the organ and performance of the stained glass windows are not included as part of this report.

Two strengthening options were considered with the option allowing least permanent visual impact progressed to Concept Design and presented in this report.

Strengthening requirements of the selected option include:

- Ply overlay to roof diaphragm (requires removal of slate roof).
- Steel flats and sections to the roof.
- Concrete beam recessed to top of stone walls.
- Horizontal steel plates and rods to stone gable walls to a limited number of locations.

- Vertical post tensioned steel rods to a limited number of locations.
- Restraint of stone crosses.

The other alternate option substitutes the plywood overlay with steel cross bracing positioned below both the existing timber sarking and eaves level in the horizontal plane. This option is thought to have unacceptable visual impacts.

Opportunities to target seismic performance levels ranging from Commercial Intel® NBS are available via changes to site subsoil classification (possible as a result of additional geotechnical investigations), and the importance level (possible by limiting capacity of church to less than people), along with partial implementation of the strengthening works described above.

Approval to proceed with subsequent design stages is sought including confirmation of:

- Site subsoil classification.
- Importance level.
- Target %NBS.
- Roof diaphragm strengthening: plywood vs steel bracing.

Subsequent stages include:

- Liaison with Conservation Architect and New Zealand Historic Places Trust (NZHPT) to reach Preliminary Design for Resource Consent Application.
- Completion of Developed and Detailed Design for full Tendering of construction works and submittal for Building Consent.

A 3D Revit model has been developed using limited existing drawings and photos. Additional survey will be required to proceed with these subsequent stages.

#### Contents

- 1 Introduction
- 2 Brief Description of the Building
- 3 Updates to Assessment Guidelines
- 4 Site Conditions
  - 4.1 Site Subsoil Classification
  - 4.2 Bearing Pressure
  - 4.3 Stone Walls
- 5 Structural Design
  - 5.1 Concept Strengthening Options
  - 5.2 Option 1 Concept Design
  - 5.3 Alternate Seismic Performance Targets
- 6 Structural Outline Material Specification
  - 6.1 Concrete
  - 6.2 Reinforcing Steel
  - 6.3 Structural Steel
- 7 Revit Model
- 8 References
  - 8.1 Previous HCG Documentation
  - 8.2 Other Reference Documents
- 9 Appendices
  - A Concept Design sketches

#### 1. Introduction

Holmes Consulting Group (HCG) has been engaged to provide Structural Engineering services in relation to the seismic performance of the Taranaki Cathedral - Church of Saint Mary (referred to as the Cathedral in the remainder of this report.). This report and the appended Concept Design sketches, provide a concept level seismic strengthening scheme for the Cathedral based on the scope outlined in our May 2015 proposal.

This Concept Design incorporates information and knowledge from the following sources:

- Detailed Seismic Assessment Report (DSA) completed by HCG in December 2014 [1].
- Update to the New Zealand Society for Earthquake Engineering (NZSEE) - Section 10 – Seismic Assessment of Unreinforced Masonry Buildings guidelines. 2011 edition [2] replaced by 2015 revision [3].
- Geotechnical desktop study by Commercial Information (\*Commercial\*) [4], including additional correspondence regarding site subsoil classification.
- Stone wall investigation works carried out by
   Commercial Information [5] with engineering review on site by Commercial Information [6].
- A Conservation Plan and Condition Assessment by Dave Pearson Architects Limited [7].

The strengthening scheme documented on the appended sketches have been developed based on the following:

- Importance Level 3 (IL3) structure in accordance with the New Zealand Loadings Standard [8]. This is consistent with the Cathedral having a capacity greater than people.
- Target seismic performance of 600% New Building Standard loading (NBS).
- Site subsoil classification "comment

• Roof strengthening applied to pitched roof profile.

Each of these items presents options for consideration by Taranaki Cathedral. Discussion regarding each is provided in subsequent sections of this report.

In general terms, the following items are identified by the concept strengthening scheme:

- Removal of slate roof, installation of plywood overlay and reinstatement of slate.
- Reinforced concrete beam recessed to top of stone walls.
- Structural steel sections to top of stone gable walls and timber roof structure including; ridges, valleys, hips and trusses.
- Horizontal steel tie elements at eave level of the gable walls consisting of flat plate to face of stone wall or stainless rods installed centrally to the wall.
- Strengthening to stone piers in a limited number of locations consisting of vertical drilling and installation of stainless steel post tensioned rods.
- Restraint of stone crosses.

This package and appended sketches is intended to clarify the extent and level of structural intervention required to achieve improved seismic performance of the Cathedral. Initial budget estimates could also be prepared. This should be completed by an experienced Quantity Surveyor, familiar with this type of heritage work.

Our design work has been undertaken in general accordance with the New Zealand Construction Industry Council, Design and Documentation Guidelines to Concept Design level.

Subsequent stages of the design and documentation process:

 Liaison with Conservation Architect and New Zealand Historic Places Trust (NZHPT) to reach Preliminary Design for Resource Consent Application.

 Completion of Developed and Detailed Design for full Tendering of construction works and submittal for Building Consent.

#### 1.1. Limitations

Findings presented in this report are for the sole use of the Taranaki Cathedral – Church of Saint Mary. The findings are not intended for use by other parties and may not contain sufficient information for the purposes of other parties or other uses. Our professional services are performed using a degree of care and skill normally exercised, under similar circumstances, by reputable consultants practicing in this field at this time. No other warranty expressed or implied, is made to the professional advice provided in this report.

Conclusions relate only to the structural performance of the building under earthquake loads. The following items have not been assessed as part of this report:

- Live load capacity of the floors.
- Lateral restraint of the organ, however this could be considered in subsequent design stages.
- Performance of stained glass windows. Although this
  has not been considered in detail, seismic induced
  movements of the adjacent stone piers will likely
  result in damage to the windows.

# 2. Brief Description of the Building

Taranaki Cathedral is an Unreinforced Stone Masonry building. It was constructed in various stages, between 1844 and 1916. The walls are predominantly stone with timber roof trusses and sarking supporting a steeply pitched slate roof. A reinforced concrete vestry was then added in 1959. The Cathedral is a Category 1 – NZHPT listed building.

The current seismic performance of the Cathedral, as outlined in the HCG DSA Report [1], is less than

%NBS. Therefore the Cathedral is considered Earthquake Prone.



Figure 1. View of the Cathedral from the North-west elevation



Figure 2. View of the Cathedral nave showing internal face stone walls and timber roof structure

# 3. Updates to Assessment Guidelines

The DSA completed in 2014 was based on unreinforced masonry guidelines available at the time [2]. A revision to this guideline was released in 2015 [3]. This Concept Design has been carried out incorporating this revision, with the significant changes in relation to the Cathedral being:

- Loading to in-plane stone walls reduced by approximately 60% due to expected behaviour of piers with large height to length ratios.
- Assessment procedure for diaphragms.

The expected seismic performance of the existing Cathedral, as outlined by the DSA [1], does not differ significantly following review of the revised guidelines.

# 4. Site Considerations

#### 4.1. Site Subsoil Classification

Site subsoil classification is defined by the New Zealand Seismic Loadings Code [8]. The classification determines the magnitude of seismic load required to be considered for the design or assessment of a building. It is therefore a critical parameter when considering the seismic performance and strengthening of the Cathedral.

Various correspondence and reporting has occurred over the past year to determine whether 'comm or 'comm is the appropriate classification for the Cathedral. A 'comm classification results in a comm'/comm'/comm'/comm'/comm'/comm'/comm'/comm'/comm'/comm'/comm'/comm'/comm'/comm'/comm'/comm'/comm'/comm'/comm'/comm'/comm'/comm'/comm'/comm'/comm'/comm'/comm'/comm'/comm'/comm'/comm'/comm'/comm'/comm'/comm'/comm'/comm'/comm'/comm'/comm'/comm'/comm'/comm'/comm'/comm'/comm'/comm'/comm'/comm'/comm'/comm'/comm'/comm'/comm'/comm'/comm'/comm'/comm'/comm'/comm'/comm'/comm'/comm'/comm'/comm'/comm'/comm'/comm'/comm'/comm'/comm'/comm'/comm'/comm'/comm'/comm'/comm'/comm'/comm'/comm'/comm'/comm'/comm'/comm'/comm'/comm'/comm'/comm'/comm'/comm'/comm'/comm'/comm'/comm'/comm'/comm'/comm'/comm'/comm'/comm'/comm'/comm'/comm'/comm'/comm'/comm'/comm'/comm'/comm'/comm'/comm'/comm'/comm'/comm'/comm'/comm'/comm'/comm'/comm'/comm'/comm'/comm'/comm'/comm'/comm'/comm'/comm'/comm'/comm'/comm'/comm'/comm'/comm'/comm'/comm'/comm'/comm'/comm'/comm'/comm'/comm'/comm'/comm'/comm'/comm'/comm'/comm'/comm'/comm'/comm'/comm'/comm'/comm'/comm'/comm'/comm'/comm'/comm'/comm'/comm'/comm'/comm'/comm'/comm'/comm'/comm'/comm'/comm'/comm'/comm'/comm'/comm'/comm'/comm'/comm'/comm'/comm'/comm'/comm'/comm'/comm'/comm'/comm'/comm'/comm'/comm'/comm'/comm'/comm'/comm'/comm'/comm'/comm'/comm'/comm'/comm'/comm'/comm'/comm'/comm'/comm'/comm'/comm'/comm'/comm'/comm'/comm'/comm'/comm'/comm'/comm'/comm'/comm'/comm'/comm'/comm'/comm'/comm'/comm'/comm'/comm'/comm'/comm'/comm'/comm'/comm'/comm'/comm'/comm'/comm'/comm'/comm'/comm'/comm'/comm'/comm'/comm'/comm'/comm'/comm'/comm'/comm'/comm'/comm'/comm'/comm'/comm'/comm'/comm'/comm'/comm'/comm'/comm'/comm'/comm'/comm'/comm'/comm'/comm'/comm'/comm'/comm'/comm'/comm'/comm'/comm'/comm'/comm'/comm'/comm'/comm'/comm'/comm'/comm'/comm'/comm'/comm'/comm'/comm'/comm'/comm'/comm'/comm'/comm'/comm'/comm'/comm'/comm'/comm'/comm'/comm'/comm'/comm'/comm'/comm'/comm'/comm'/comm'/comm'/comm'/comm'/comm'/comm'/comm'/comm'/comm'/comm'/comm'/comm

The DSA [1] was completed using a "come classification. Whereas the strengthening Concept Design provided in the appended sketches have been based on the more onerous "come classification as required by New Plymouth District Council (NPDC).

The remainder of the section seeks to summarise the correspondence and advise on options and associated risks.

- A desktop study complete by Commercial Information
   (Commercial) [4] identified the following:
  - O The soil profile in the area surrounding the Cathedral is relatively consistent and comprises Taranaki Brown Ash (soft-stiff silts and sandy silts) overlying lahar deposits (large blocks of cemented sand, rock, cobbles and boulders) at depths varying from Commercian.
  - Expectation that the site can be considered
     Site Subsoil Class 'common to be confirmed by two common deep bore holes.
- Following this desktop study further discussion occurred between commercial and NPDC. NPDC are unlikely to approve building consent application based on a commercial classification in New Plymouth

without confirmation via acceptable site investigation.

- NDPC have been advised that much deeper bore holes (relative to the 25m previously proposed by commercial) are required to confirm the classification throughout New Plymouth. They are therefore proposing four commercial may a suitable location for one of these.
- NPDC are considering at the four borehole locations will not be sufficient to confirm a classification "c".

  Therefore commence have recommended that the Cathedral consider contributing to the investigations to allow supplementary testing (shear wave velocity testing). This is thought to maximise the chance of confirming a "ca" classification.

Therefore Taranaki Cathedral should consider the following options:

- Option 1- Contribute to deep borehole supplementary testing. Pros: [10]% reduction of seismic loads if classification [10] is confirmed, allowing a reduction in scope of strengthening works. Cons: Investigation results in classification [10] and full scope of strengthening works remain, in addition to contribution to borehole testing.
- Option 2 Accept 'come classification. Pros: removes requirement to contribute to borehole investigations. Cons: Full scope of strengthening works remain, including inherent risks associated with retrofit of existing heritage buildings.

The scope of works referred to in this section as being dependent on the site subsoil classification are identified in Section 5 of this report and on the appended Concept Design sketches.

#### 4.2. Bearing Pressure

reported in the desktop study [4] that an allowable ULS bearing pressure of commer kPa may be used for

preliminary assessment and design, however on site investigations will be required to confirm this.

#### 4.3. Stone Walls

As requested as part of our proposal for this Concept Design, investigation works have been carried out on the stone walls by Commercial Information [5], with on-site engineering review provided by Commercial Information [6].



Figure 3. Stone block removed from external facade of Taranaki Cathedral



Figure 4. Stone wall core taken from East elevation of Taranaki Cathedral

These investigations have confirmed that wall construction consists of two facing stone layers with rubble fill between. The quality of the infill shown by these investigation works have led to the following conclusions:

 Pinning of inner and outer layers of stone at regular centres is unlikely to be required. Low pressure grouting of voids around the rubble infill is not required to the full extent of the wall. The exception being at location of connections to other strengthening elements, or if conditions are discovered during construction that differs from those inferred from the recent investigation. Refer appended sketches for further details and recommended pricing considerations.

# 5. Structural Design

The Concept Strengthening Design described in Sections 5.1 and 5.2, and the appended sketches target a seismic performance of common NBS (IL3, soil classification common Section 5.3 then summarises the extent of the strengthening works required to achieve various performance targets (%NBS ratings) for varying importance levels and soil classifications.

#### 5.1. Concept Strengthening Options

The DSA identified that increasing the strength and stiffness of the roof diaphragm formed the most significant component of the strengthening required to improve the seismic performance of the Cathedral. The following two options were considered.

■ Option 1 – Plywood Overlay

Option 1 involves removal of the slate roof and overlay of the existing timber sarking with plywood.

This option has been progressed to Concept Design level and presented in this report (Section 5.2) and appended sketches, due to the Category 1 heritage rating of the Cathedral. This decision was made due to the significantly lower visual impact this option allows.

Experience gained during the rebuild and strengthening of the Christchurch Arts Centre has shown that only a relatively small percentage of slate tiles removed during this process were able to be retained and reinstated. It is recommended that specialist advice is sought on the condition and likely retention rate for the slate tiles on the Cathedral.

This method of strengthening has been used on several similar buildings, including the College Hall building at the Christchurch Arts Centre. Figure 5 shows the steel straps and ridge beam which is required below the plywood overlay as part of the roof diaphragm strengthening.

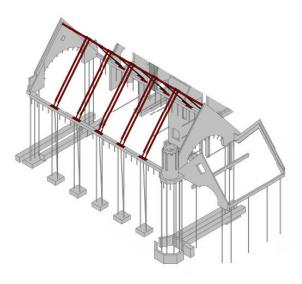


Figure 5. Revit model showing steel elements associated with plywood overlay strengthening of the Christchurch Arts Centre College Hall

■ Option 2 – Steel Bracing

This option substitutes the plywood overlay with steel cross-bracing, both to the underside of the existing sarking and at eave level throughout the full extent of the Cathedral. The resulting visual impact on the interior of the Cathedral would be significant. Figure 6 shows similar bracing installed in the Christchurch Arts Centre gymnasium.

If this extent of visual impact is considered acceptable following liaison with a Conservation Architect, photo renders of similar bracing to the Cathedral could be developed.



Figure 6. Steel bracing at eave level used to strengthen the Christchurch Arts Centre gymnasium

#### 5.2. Option 1 - Concept Design

Each of the components associated with Concept Strengthening Design for Option 1 (MSS, IL3) are described in the remainder of this section.

Lateral response of the Cathedral is dominated by rocking of the stone piers in-plane. This has allowed a value of 3 to be adopted for the force reduction factor, Kr defined in clause 10.10.2.2 of the revised NZSEE URM assessment guidelines [3]. A ductility factor of has been considered for the plywood diaphragm. Significant cracking and deformations are expected as a result of this nature of response potential for differential settlement across the extent of the Cathedral.

The 3D Microstran model shown in Figure 7 has allowed distribution of load to each of the available load resisting stone walls, thus maximising the inherent strength of the Cathedral.

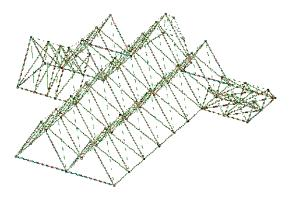


Figure 7. 3D Microstran model of the Cathedral's pitched roof

Figure 8 shows the ground floor plan of the Cathedral including location of gridlines referred to in this section.

#### Figure 8. Ground floor plan of the Cathedral

# Plywood Roof Diaphragm

Plywood overlay to topside of existing timber sarking to increase the stiffness and strength of the diaphragm. This allows the diaphragm to provide out-of-plane restraint to the top of the stone walls and gables, and allows loads to be distributed effectively to all available walls to resist in-plane loads.

As noted previously this will require removal and reinstatement of the slate roof.

The plywood layer and associated battens and fixings will likely result in raising the profile of the slate by approximately commum. Modifications to flashings, gutters, spouting, and interface with other structure will be required.

#### **Steel Sections**

Steel plates to the top chord of the existing timber trusses and angle sections to ridges, valleys, hips, and top of gable walls also form part of the roof diaphragm strengthening, acting as both collector and chord elements. These sections are to be located between the sarking and roofing material (slate), and therefore will not be visible. The exception being discrete connections to

the timber trusses as shown by the typical details in the appended sketches.

# Concrete Bond Beam

A concrete beam is to be recessed into the top of the stone walls. This will require temporary propping to the roof trusses, deconstruction and cataloguing of the top layers of the stone to allow modification, and reinstatement of the facing stones.

The bond beam is fixed to both the strengthened roof diaphragm and the stone wall below to allow transfer of loads between the two elements. Fixing of the bond beam to the stone wall consists of approximately 1m long drill and epoxy stainless steel rod anchors. Low pressure grouting is required locally at these locations to ensure adequate fixing and limit the volume of epoxy product used to achieve this fixing.

#### Horizontal Steel Plates and Rods

Horizontal steel elements at eave level of the stone gable walls are required on a number of elevations to allow transfer of load from the roof diaphragm to the each of the stone piers. These elements consist of steel plates anchored to the face of the stone wall or stainless steel rods installed centrally to the stone wall via drilling and epoxy grouting.

# Post Tensioned Vertical Steel Rods

Vertical stainless steel rods installed centrally to the stone walls over the full height are required at two locations on gridline 2 via drilling at low pressure grouting. These rods allow transfer of load from the strengthened roof diaphragm to the stone walls located on gridlines B and E.

Additional in-plane capacity of the stone piers on gridline B is required to achieve NBS (IL3, soil classification "Commerce" This may be achieved by providing four vertical rods similar to those described in the previous paragraph.

Concrete foundation elements to the bottom and bond beam to the top of the stone walls are required to anchor these rods following post tensioning.

#### Connection of Floor and Flat Roof

The timber joist and boarded mezzanine floor, and flat roof of the Vestry, located in the North-East corner of the Cathedral, require fixing at regular centres to the supporting stone and concrete walls.

#### Restraint of Crosses

The stone crosses positioned at the top of several gable walls require restraint. This can be achieved by diagonal steel bracing to the steel angle which is required along the roof ridges as part of the diaphragm strengthening requirements.

#### 5.3. Alternate Seismic Performance Targets

As noted in the previous section, the Concept Design provided on the appended sketches target a seismic performance of NBS (IL3, soil classification 'Content — Scenario 1. The remainder of this section describes the extent of the strengthening works required to achieve various performance targets (%NBS ratings) for varying importance levels and soil classifications. Each of these scenarios is summarised in Table 1.

■ Comn<sup>0</sup>/NBS (IL3, soil classification 'Commerc – Scenario 5

The majority of the strengthening components identified in Section 5.2 are required to increase the seismic performance above the existing capacity and the earthquake prone threshold of one NBS. The exception being the seven vertical post-tensioned steel rods to gridline B. If these rods are excluded a seismic performance of NBS (IL3, soil classification can be achieved.

■ Comn<sup>0</sup>/oNBS (IL3, soil classification 'Commer – Scenario 6

If the additional site investigations discussed in Section 4.2 confirms a soil classification "Commo" NBS (IL3, soil classification "Commo" can be achieved by implementing all of the components

identified in Section 5.2, again with the exception of the seven vertical post-tensioned steel rods to gridline B.

Comn<sup>0</sup>/<sub>0</sub>NBS (IL3, soil classification "Commer – Scenario 2

Again if the site subsoil classification of is confirmed, NBS (IL3, soil classification can be achieved by implementing all of the components identified in Section 5.2.

As described earlier, the Cathedral has a capacity greater than people, therefore an IL3 classification is required in accordance with the New Zealand loadings standard [7]. If the capacity of the capacity of the Cathedral was limited to less than people an IL2 loading may be considered appropriate people an IL2 loading). Table 1 also includes the IL2 scenarios. This would require acceptance and consideration by NPDC given the size of the Cathedral and current capacity (assumed) of greater than people.



Table 1. Summary of seismic performance targets for various IL, soil classifications and strengthening scope.

# 6. Structural Outline Material Specification

#### 6.1. Concrete

Concrete Foundation Beam:

Concrete Bond Beam:

# 6.2. Reinforcing Steel

Beam Longitudinal Reinforcement: Grade Commercia

Beam Stirrups: Grade Commercial

Post Tensioned Rods:

MacAlloy Stainless Steel bars 1030S

Dowel Bars: MacAlloy Stainless Steel bars 1030S

NOTE: Grade reinforcement shall comply fully with all aspects of AS/NZS 4671. All reinforcement shall be manufactured by Pacific Steel Ltd. Alternative manufacturers may be approved by the Engineer, but typically only for specific non-structural situations.

#### 6.3. Structural Steel

Rolled Steel Sections: Grade Common

Steel Flats: Grade Common

Bolt Grades – timber connections (uno): Grade

All steel plates and sections and anchor bolts to concrete to be galvanised.

All anchors to stone masonry to be stainless steel per Section 6.2.

# 7. Revit Model

HCG has developed a model of the Cathedral using the 3D modelling software Revit. This model was developed using photogrammetry (a system which utilises overlaying a series of photographs) and existing drawings. Due to the limited number of photographs and existing drawings available for this process, a relatively low level of confidence can be placed on the dimensional accuracy

and completeness of this model. Sections of the Cathedral, especially the roof and sub-floor structure are omitted altogether.

Although this has been sufficient and very useful while completing the assessment and Concept Design stages, additional detail and certainty will be required to proceed with subsequent stages. This may be achieved by laser scanning or more traditional survey methods by a Registered Surveyor.



#### 8. References

#### 8.1. Previous HCG Documentation

[1] Holmes Consulting Group, *St. Mary's Cathedral Taranaki*, 22<sup>nd</sup> December 2014 rev 0-Draft,
Project ref. 109825

#### 8.2. Other Reference Documents

- [2] New Zealand Society for Earthquake
  Engineering, Assessment and Improvement of the
  Structural Performance of Buildings in Earthquakes –
  Section 10 Seismic Assessment of Unreinforced Masonry
  Buildings, 2011
- [3] New Zealand Society for Earthquake
  Engineering, Assessment and Improvement of the
  Structural Performance of Buildings in Earthquakes —
  Section 10 Revision Seismic Assessment of Unreinforced
  Masonry Buildings, 2015

- Commercial Information
- [5] Commercial Information
- [6] Commercial Information
- [7] Commercial Information
- [8] Standards New Zealand, NZS1170.5 Structural
  Design Actions, Part 5: Eathquake Actions —New
  Zealand, 2004

# 9. Appendices

[A] Holmes Consulting Group, Taranaki Cathedral-Church of Saint Mary – Concept Design Sketches, 31st March 2016, rev 0

#### PROACTIVELY RELEASED - Taranaki Historic Cathedral Business Case

#### **Elemental Estimate Summary**

Project: Taranaki Cathedral

Details: Concept Estimate Update - Feb 2017

Building: Taranaki Cathedral - Church of Saint Mary

Item Total Description As at February 2017 1 **Foundations** 2 Eaves Level & Anchors 3 In-situ Columns 4 **Buttresses** 5 Steelwork 6 Diaphragms & Roofing 7 Architectural, Services & Making Good 8 **External Works** 9 Specific P&G nercial Information Subtotal General P&G 10 ommercial Informati 11 Main Contractors Margin 12 Contingencies 13 **Professional Fees** 14 Consents mmercial Informati 15 Separate Contracts 16 Inflationary provision to commencement

Project: Taranaki Cathedral Details: Concept Estimate Update - Feb 2017

Building: Taranaki Cathedral - Church of Saint Mary

Item Description Quantity Unit Rate Total

# As at February 2017

# **Foundations**

	Foundations						i
	Preparation						
	External						
1	Carefully remove memorial stones	Commerc	item	Commercial Information		Commercial Inform	nation
2	Break up concrete/asphalt surface	Commer	cial Information	Commercial Inform	ation	Commercial Inform	nation
3	Excavate to base of wall including working space including hand work	Commer	cial Info 3 cation	Commercial Inform	ation	Commercial Informa	tion
4	Trim base and tidy slab as necessary	Commerc	item	Commercial Information		Commercial Infor	nation
5	Scabble side of existing footing	Comme	cial lofennation	Commercial Info	rmation	Commercial h	nformation
	Internal						
6	Carefully uplift existing floor boards	Commercia	Intermention	Commercial Info	mation	Commercial Informat	ion
7	Locally cut back floor framing	Commercia	Inform <b>en</b> ion	Commercial Info	mation	Commercial Inform	nation
8	Break up concrete floor slab	Comr	neccial <b>Inf</b> ormation	Commercial Inform	ation	Commercial I	nformation
9	Allowance for temporary support for surrounding floor	Commercial	item	Commercial Information		Commercial Inform	nation
10	Excavate to base of wall including working space including hand work	Commercia	Information	Commercial Inform	ation	Commercial Informat	ion
11	Trim base and tidy slab as necessary	Commercial In	item	Commercial Information		Commercial Infor	nation
12	Scabble side of existing footing	Commer	cial Info <b>m</b> ation	Commercial Info	rmation	Commercial Infor	nation
	Foundation Beams				,		
13	Formwork to sides	Comme	tia Unformation	Commercial Inform	ation	Commercial Infor	nation
14	Concrete	Comme	cial Info@nation	Commercial Inform	ation	Commercial Informa	ion
15	Reinforcing Steel	Commercial Info	"Kg	Commercial	nformation	Commercial Informat	ion
16	Drill through existing foundation	Comme	cial Information	Commercial Inform	ation	Commercial Infor	nation
17	Dowel bars	Commercia	Information	Commercial	nformation	Commercial I	nformation
	Foundation Pads						
18	Excavate for pads including working space and including difficult access and hand work	Comme	rcial Info@nation	Commercial Inform	ation	Commercial Inform	nation
19	Formwork to sides	Comme	rcial promation	Commercial Inform	tion	Commercial Inform	nation
20	Concrete	Comme	rcial lotognation	Commercial Inform	ation	Commercial Inform	nation
21	Reinforcing Steel	Commercial Info	rkg	Commercial	Information	Commercial Inform	nation

Project: Taranaki Cathedral Details: Concept Estimate Update - Feb 2017

Building: Taranaki Cathedral - Church of Saint Mary

ltem	Description	Quantity	Unit	Rate		Total
	Foundations				((	Continued)
22	Prestressing anchor block	Com	nercial Information	Commercial Inform	nation	Commercial Info
23	Drill through existing foundation	Comme	rcial Information	Commercial Inform	nation	Commercial Info
24	Dowel bars	Comme	rcial Information	Commercial	Information	Commercia
	Organ Pit					
25	Allowance to repair/replace foundations undermined by excavation under organ	Commercia	item	Commercial Information		Commercial Inform
6	Concrete slab to base	Comme	rcial Information	Commercial Inform	nation	Commercial Info
27	Masonry retaining walls to form proper pit	Comme	ncial Information	Commercial Inform	nation	Commercial Info
28	Waterproofing and backfilling	Commercial Inf	item	Commercial Information	n	Commercial Info
29	Redirection / tidying of services and wiring	Commercial Info	item	Commercial Information	n	Commercial Info
30	Improve stair/ladder access	Commercial Ir	item	Commercial Information	n	Commercial Info
31	Drainage sump and sump pump complete	Commercial In	item	Commercial Informatio	n	Commercial Info
	Making Good					
	External				İ	
32	Backfill against foundations and compact	Comme	rcial Infognation	Commercial Infor	mation	Commercial Info
33	Reinstate concrete/asphalt surface including drainage channels and falls	Comme	rcia Unionnation	Commercial Inform	nation	Commercial Info
34	Carefully reinstate memorial stones	Commercial II	item	Commercial Information	n	Commercial Info
	Internal					
35	Backfill against foundations and compact	Comme	rcial for 3 nation	Commercial Infor	mation	Commercial Inform
36	Reinstate floor framing	Commerci	Information	Commercial Inform	nation	Commercial Inform
37	Relay timber flooring	Commerci	Information	Commercial Inform	nation	Commercial Inform
38	Reinstate concrete floor slab	Con	recial Information	Commercial Inform	nation	Commercial Inf

### **Eaves Level & Anchors**

	Eaves Beam				
1	Remove sarking to facilitate works	Commercia	internation	Commercial Info	mation Commercial Information
2	Remove top course of stonework	Commer	rcial Information	Commercial Informa	tion Commercial Information
3	Remove stones locally for anchors	Comn	nercial Information	Commercial Informa	ation Commercial Information
4	Form and cast eaves beam	Commer	rcial Information	Commercial Information	Commercial Information
5	Drill wall for vertical anchor	Commercial	Information	Commercial Informa	tion Commercial Information
6	Vertical anchor epoxy grouted in place	Commercial	Information	Commercial Information	Commercial Information
7	Vertical anchor to fixed to inside face of wall including drilling through external wall	Commer	rcial Information	Commercial Info	mation Commercial Information
8	Drill wall for horizontal anchor	Comn	mercial Information	Commercial Informa	ation Commercial Information

Details: Concept Estimate Update - Feb 2017 Project: Taranaki Cathedral Building: Taranaki Cathedral - Church of Saint Mary Item Description Quantity Unit Rate Total **Eaves Level & Anchors** (Continued) Commercial Info 9 Horizontal anchor epoxy grouted in place 10 Fixings to above aNiformation Commercial Inform 11 Drill into existing stone corbels ial Information nmercial Informati mercial Inform 12 Angled anchor epoxy grouted in place ial Information 13 Reinstate timber sarking Information mercial Infor 14 Reinstate timbers cover moulds internally nercial Infor Information 15 Carefully re-install stonework, and mortar as required to match al Information existing 16 Low pressure grouting of walls (to come of the first ernal rubble matrix) Information In-situ Columns In-situ Columns 1 Carefully cut and remove stonework and set aside mmercial Info iallei 2 Remove fill inside columns m2° rcial Infor 3 Formwork to sides ial Information 4 Concrete "M3" 5 Reinforcing Steel nformatio 6 Extra over for Vertical post tensioned bar inside columns (2 No) ial Inf ercial Infor 7 Carefully re-install stonework, and mortar as required to match iallo Z existing **Buttresses** 1 ial Information Commercial Informati Buttress restraint - per buttress Steelwork 1 Fabricated steel sections - allowed as 50kg/m 'ng 2 Flat steels - allowed as 15kg/m Kg 3 Plates, connections, finish and extras on steelwork - Information of the Plates, connections, finish and extras on steelwork - Information of the Plates, connections, finish and extras on steelwork - Information of the Plates, connections, finish and extras on steelwork - Information of the Plates, connections, finish and extras on steelwork - Information of the Plates, connections, finish and extras on steelwork - Information of the Plates, connections, finish and extras on steelwork - Information of the Plates, connections, finish and extras on steelwork - Information of the Plates, connections of the Plates - Information of the Information of the Information of the Information of the Inform ercial Inform 4 Anchor rods - vertical and horizontal 5 Steel connection bracketry - grid 3 columns to timber trusses 6 Allowance for seismic restraint to organ sum Diaphragms & Roofing Flat Roof/Floor Over Vestry Remove ceiling throughout ground floor

Project: Taranaki Cathedral Details: Concept Estimate Update - Feb 2017

Building: Taranaki Cathedral - Church of Saint Mary

Item	Description	Quantity	Unit	Rate		Total
	Diaphragms & Roofing				(	Continued)
2	Fully mechanically connect existing framing to perimeter walls	Comme	rcial Information	Commercial Inform	ation	Commercial Info
3	Allowance for necessary alterations to framing and substrate to facilitate or repair water damage	Commercial Inf	item	Commercial Information		Commercial Inform
4	Reinstate ceiling and make good including painting and trims	Commercial Infor	m2	Commercial Inform	ation	Commercial Inform
5	Strip back, make good and reroof flat roof including gutters and parapets	Comme	rcial Information	Commercial Inform	tion	Commercial Informa
	Main Roof					
6	Carefully remove existing slate roof entirely including flashings (sloping measure)	Commercial Inf	mation2	Commercial Info	rmation	31 <sup>Commercial</sup>
7	Remove stone crosses and store	Com	mercial Information	Commercial Information		Commercial Info
8	140 x 40 blocking to plywood diaphragm	Commercia	Information	Commercial Info	rmation	Commercial Informa
9	240 x 40 blocking to plywood diaphragm	Commercia	Information	Commercial Info	mation	Commercial Inform
10	New plywood diaphragm over all with diaphragm fixings	Commercial In	min2	Commercial Info	rmation	Commercial Inform
11	New slate roof including flashings and underlays (price checked with Chch contractor)	Commercial In	min2	Commercial Inform	ation	Commercial Informatio
12	Extra over to fix panels into place once errected onto roof	Commerci	al Information	Commercial Info	rmation	Commercial Info
13	Replace and finish fascias	Comme	rcial Information	Commercial Inform	ation	Commercial Info
14	New copper fascia gutters	Comme	rcial Information	Commercial Inform	ation	Commercial Inform
15	Repair or replace internal gutters	Comme	rcial Information	Commercial Inform	ation	Commercial Inform
16	New rainwater heads	Comm	ercial Information	Commercial Inform	ation	Commercial Inform
17	New downpipes	Comme	ercial Information	Commercial Inform	ation	Commercial Inform
18	Reinstate stone cross including restraint	Com	mercial Information	Commercial Information		Commercial Inform

# Architectural, Services & Making Good

	,				
	Restoration				
1	Allowance for stone remediation/repairs	Commercial Info	item	Commercial Information	Commercial Information
2	Additional allowance for re-pointing	Commercial Info	item	Commercial Information	Commercial Information
3	Repairs and releading to stained glass windows as required	Commercial Inf	item	Commercial Information	Commercial Information
4	Protection to stained glass - allowed as external safety glass in frame over existing	Commer	rcial Information	Commercial Information	Commercial Information
5	Additional making good - generally	Commercial	item	Commercial Information	Commercial Information
6	New glazed windows to arches including frame and finish	Commer	rcia Unformation	Commercial Informa	tion Commercial Information
7	Remove existing metal doors and frame to church	Comr	mercial Information	Commercial Informa	ation Commercial Information
8	New hardwood timber doors and frame including hardware and finish	Commercial Ir	NO NO	Commercial Information	Commercial Information
	Reredos				

Project: Taranaki Cathedral

Details: Concept Estimate Update - Feb 2017

Building: Taranaki Cathedral - Church of Saint Mary

Item	Description	Quantity	Unit	Rate	Total
	Architectural, Services & Making Good	Guariticy	OTHE	Tate	(Continued)
9	Allowance to carefully remove the reredos, remediate/repair and reinstall on completion of works	Commercial II	îlem	Commercial Information	Commercial Informat
10	Carefully dismantle external wall behind reredos, rebuild and repair as required including all new re-pointing	Commercial	item	Commercial Information	Commercial Information
	Floor Coverings				
11	Allowance for floor protection during works	Commercia	Intermedion	Commercial Info	mation Commercial Inforr
2	Uplift existing floor coverings throughout	Commercia	Information	Commercial I	formation Commercial Inform
3	Floor levelling and preparation	Commercia	Information	Commercial Info	rmation Commercial Inform
4	New carpet flooring	Commercia	Information	Commercial Info	mation Commercial Informat
5	Prepare and refinish timber flooring	Commercia	Information	Commercial Info	mation
6	Extra value for vinyl finishes to wet areas (vestry toilets and flower rooms)	Comme	rcial Information	Commercial Inform	ation Commercial Infor
	Internal walls				
7	Prepare, make good and refinish including waterproofing layers to vestry plastered walls	Commercia	Internation	Commercial Info	mation 13, Commercial
	Services				
	Sanitary Plumbing				
8	Allowance for plumbing pipe rationalisation or concealment/rerouting	Commercial	sum	Commercial Information	Commercial Informat
9	No allowance has been made for any other plumbing works		note		
	Heating & Ventilation Services				
)	New heating system throughout (scope tdb)	Commercia	Information	Commercial Informa	tion Commercial Information
	Repair and improve subfloor ventilation	Commercial Inform	item	Commercial Information	Commercial Information
	Fire Protection Services				
2	Detection and alarm system throughout	Commercia	Information	Commercial Info	mation Commercial Informat
	Electrical Services				
3	New electrical system including lighting throughout	Commercia	Information	Commercial Informa	tion Commercial Information
4	Electrical upgrade for organ	Commercial Informa	item	Commercial Information	Commercial Informat
*	Special Services				
5	Make good and reconnect audio system	Commercial Infor	item	Commercial Information	Commercial Informat
6	Data services throughout	Commercia	Information	Commercial Info	mation Commercial Informat
7	Repair and make good hearing loops	Commercial Infor	item	Commercial Information	Commercial Informat
8	Provision of security system (intruder, motion alarms only - not cameras etc)	Commercial Informa	item	Commercial Information	Commercial Informat
	Vestry				

# PROACTIVELY RELEASED - Taranaki Historic Cathedral Business Case

# **Elemental Estimate**

	Project: Taranaki Cathedral  Building: Taranaki Cathedral - Church of Saint Mary	Details: Conce	ept Estin	nate Update - Fel	b 2017
Item	Description	Quantity	Unit	Rate	Total
	Architectural, Services & Making Good				(Continued)
29	Allowance to reconfigure and upgrade existing finishes, services etc	Commerc	a Information	Commercial Information	Commercial Information
	External Works				Commercial Information
1	Provisional allowance to make good externally/improve drainage away from building/reinstate grass and gardens after works	Commercial In	item	Commercial Information	Commercial Information
	Specific P&G				Commercial Information
1	Exterior hoardings and fencing	Commerci	al Information	Commercial Information	Commercial Informat
2	Scaffolding of exterior (area includes roof)	Commercial In	omation2	Commercial Information	Commercial Information
3	Wrap	Commercial In	mation2	Commercial Informat	tion Commercial Informat
4	Scaffolding to interior perimeter	Commerc	ial Inform <b>a</b> ion	Commercial Informat	cion Commercial Informati
5	Internal protection of font, pulpit and immovable wall plaques	Commercial Inform	item	Commercial Information	Commercial Informat
6	Specialist contractors, travel and accommodation	Commercial Informa	item	Commercial Information	Commercial Informat
				38.8 To 10.0	
	Subtotal				
					Commercial Information
	General P&G		-		
	Main Contractors Margin				Commercial Information
					Commercial Information
	Contingencies				
	Professional Fees				Commercial Information
	Consents				Commercial Information
C				<del>"</del>	Commercial Information

Commercial Information

### **Elemental Estimate**

#### PROACTIVELY RELEASED - Taranaki Historic Cathedral Business Case

Project: Taranaki Cathedral

Details: Concept Estimate Update - Feb 2017

Building: Taranaki Cathedral - Church of Saint Mary


Item Unit Description Quantity Rate Total (Continued) **Separate Contracts** Commercial Infor 1 Removal, storage and reinstatement of pews, furniture and loose item Commercial Information items 2 Removal, storage and reinstatement of organ and associated item paraphernalia (as separate quote) Commercial Infor 3 **New Chairs** ntermation 4 Storage contingency item

# Inflationary provision to commencement

Commercial Information

Estimate Total

# TARANAKI'S HISTORIC CATHEDRAL PROJECT



"The vision is of:

A flexible interior space that allows quality contemporary worship just as readily as a musical performance, a community debate or an exhibition."

The existing church interior

Moveable seating will allow differing layouts to suit differing uses.

