Monthly Labour Market Fact Sheet — December 2020



This monthly fact sheet summarises highlights from the latest labour market information, including changes since the start of the COVID-19 Alert Levels. It focusses on the most recent changes and complements MBIE's *Labour Market Statistics Snapshot*¹, which is produced every quarter and uses the traditional Labour Market official statistics. For more detail about sectors and regions, see fact sheets available at MBIE's *Sector Report Series*².

The Monthly Labour Market Fact Sheet will next be updated on 15 January 2021.

Overview

Headline statistics

| Measures | Sep-19 | Dec-19 | Mar-20 | Jun-20 | Sep-20 |
|---|-----------|-----------|-----------|-----------|-----------|
| Employment | 2,703,000 | 2,711,000 | 2,740,000 | 2,731,000 | 2,709,000 |
| Wages or Salaried | 2,369,400 | 2,393,900 | 2,391,600 | 2,346,400 | 2,337,200 |
| — Self-employed | 300,400 | 313,600 | 330,000 | 345,800 | 336,300 |
| Employment Rate | 67.7% | 67.5% | 67.7% | 67.1% | 66.4% |
| Underutilisation | 303,000 | 294,000 | 308,000 | 354,000 | 392,000 |
| Unemployment | 118,000 | 116,000 | 120,000 | 114,000 | 151,000 |
| Underemployment | 94,000 | 91,000 | 93,000 | 127,000 | 135,000 |
| Potential Jobseekers | 90,900 | 86,500 | 94,600 | 113,700 | 105,400 |
| Underutilisation Rate | 10.4% | 10.1% | 10.4% | 12.0% | 13.2% |
| Unemployment Rate | 4.2% | 4.1% | 4.2% | 4.0% | 5.3% |
| Not in the Labour Force | 1,171,000 | 1,188,000 | 1,185,000 | 1,223,000 | 1,218,000 |
| Youth Not in Employment, Education or Training (NEET) | 72,000 | 77,000 | 93,000 | 83,000 | 82,000 |
| NEET Rate | 10.9% | 11.8% | 14.1% | 12.6% | 12.6% |
| Average Hours Worked | 38.60 | 38.66 | 38.63 | 37.43 | 38.21 |

All measures are from the Household Labour Force Survey except for average hours worked from the Quarterly Employment Survey. Labour Market Statistics, Stats NZ (Data to September 2020, next release on 03/02/2021)

The recent story

The effects of COVID-19 and Alert Level economic restrictions continue to affect New Zealand's labour market, with women faring worse than men across key labour market measures. The overall unemployment rate saw a record rise to 5.3 per cent in the September 2020 quarter, with many people starting to actively seek work after the end of the Alert Level restrictions. Employment also fell over the quarter, with significant job losses in key tourism-related industries.

During April, the number of people receiving Jobseeker Support Work-Ready benefits increased markedly and filled jobs fell by a record 1.6 per cent. From May onwards the number of filled jobs rebounded and monthly changes are now within the usual historic patterns, although annual growth remains below that of recent years. The number of benefit recipients has continued to grow slowly, although the number of people receiving the COVID-19 Income Relief Payment fell to 6,000 in late November from a peak of 24,800 in late August. The number of advertised job vacancies has continued to fall on an annual basis, but the reductions from June onwards have been far lower than in April and May.

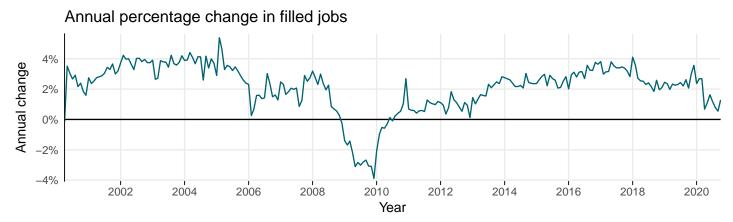
It is likely that the COVID-19 Wage Subsidy supported employment levels by allowing businesses to keep paying their staff during the Alert Level restrictions. The original Wage Subsidy peaked in late May, covering 1.66 million jobs; the Wage Subsidy Extension peaked in late July, covering 480,000 jobs; and the Resurgence Wage Subsidy peaked in early September, covering 230,000 jobs. Although the wage subsidy schemes have concluded, filled job levels have not shown any change.

¹ https://www.mbie.govt.nz/business-and-employment/employment-and-skills/labour-market-reports-data-and-analysis/labour-market-statistics-snapshot/

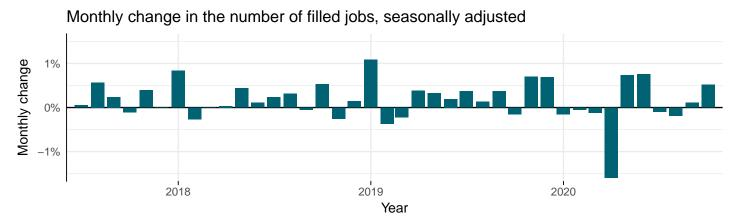


Filled jobs

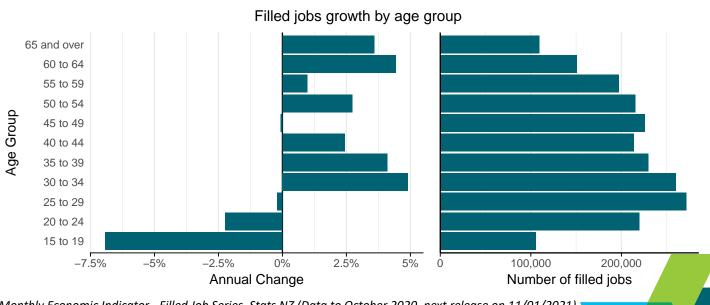
Stats NZ's Monthly Employment Indicators (MEIs) count filled jobs, using employer payroll filing tax data. These statistics are a useful indicator to supplement the official Labour Market Statistics, although they do not count the self-employed, they don't necessarily represent full-time or permanent jobs, and recent results can be subject to fluctuations due to different employers' payroll schedules. While jobs numbers are continuing to grow annually (unlike in 2009-10 during the Global Financial Crisis), the overall annual growth remains below recent years. Job numbers in the Public administration & safety industry were boosted by general election staff in October.



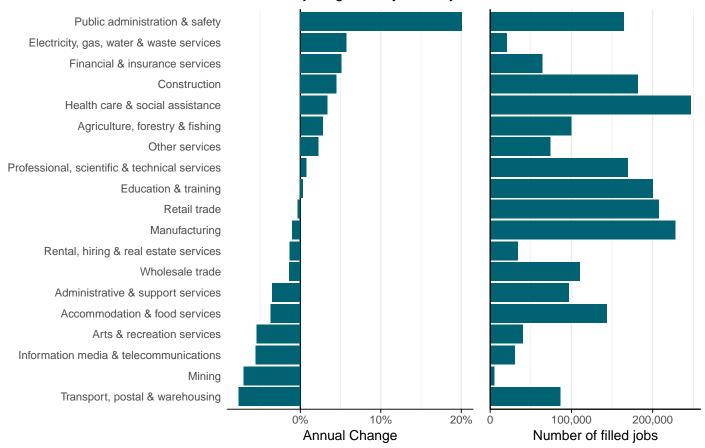
Monthly Economic Indicator - Filled Job Series, Stats NZ (Data to October 2020, next release on 11/01/2021)



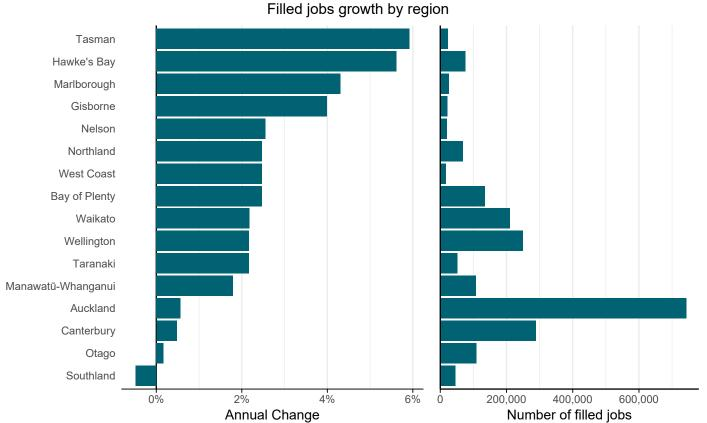
Monthly Economic Indicator - Filled Job Series, Stats NZ (Data to October 2020, next release on 11/01/2021)



Filled jobs growth by industry



Monthly Economic Indicator - Filled Job Series, Stats NZ (Data to October 2020, next release on 11/01/2021)

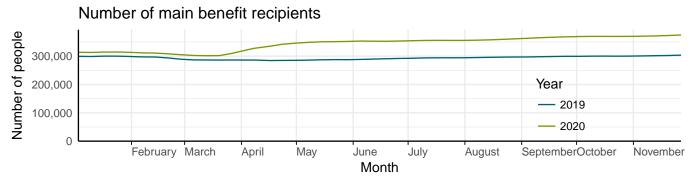


Monthly Economic Indicator - Filled Job Series, Stats NZ (Data to October 2020, next release on 11/01/2021)

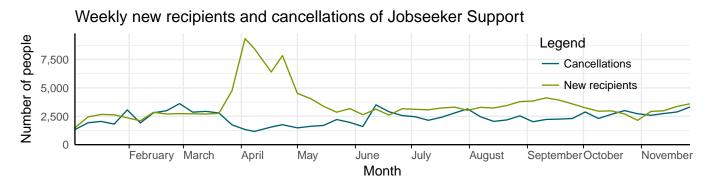


Benefit Recipients

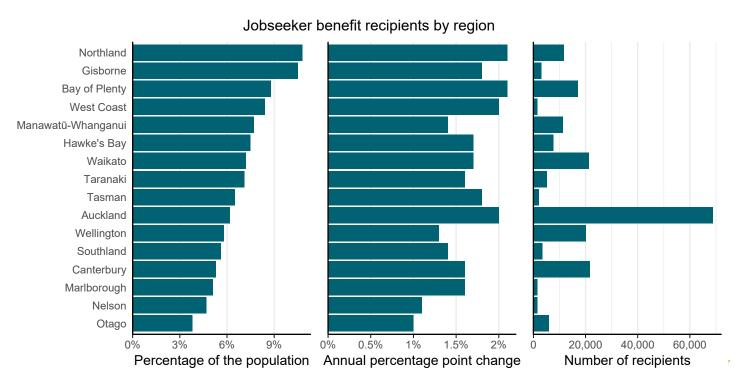
Benefits are primarily a measure of how many people require income support rather than a measure of unemployment, but since 2008 the number of Jobseeker Support recipients has mostly tracked in line with the number of unemployed individuals. Measuring all working-age main benefits covers additional circumstances in which someone could need extra income and is a better proxy for the underutilisation rate, which is a more useful measure of "slack" in the labour market than unemployment alone.



Working-age main benefits, MSD (Data to 27/11/2020, released every Friday)



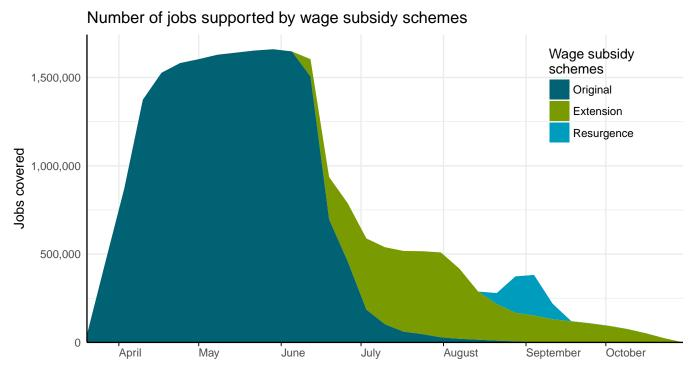
Working-age main benefits, MSD (Data to 27/11/2020, released every Friday)



Working-age main benefits, MSD (Data to 27/11/2020, released every Friday)

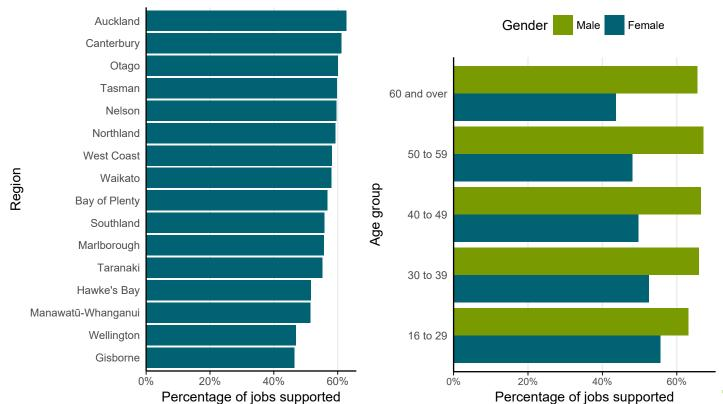
Wage Subsidy

The COVID-19 Wage Subsidy and Leave Payment Scheme was introduced to assist businesses in paying their staff, allowing businesses to claim \$585.80 per week per full-time employee (\$350 per part-time employee) for up to 12 weeks. The Wage Subsidy Extension scheme was introduced on 10 June, covering jobs for up to 8 weeks, and a Resurgence Wage Subsidy payment was available for the last two weeks in August when Auckland was placed at Alert Level 3 and the rest of the country moved back into Alert Level 2.



Income Support and Wage Subsidy Weekly Update, MSD (Data as at 30/10/2020)

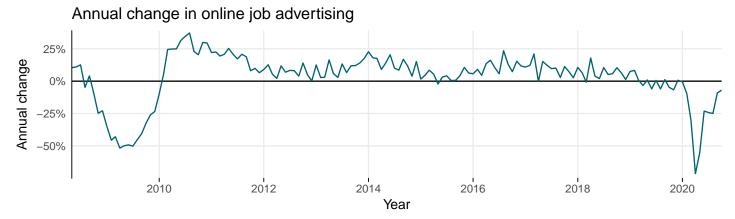
Proportion of jobs supported by wage subsidy schemes



COVID-19 evidence, MSD (Data as at 24/07/20)

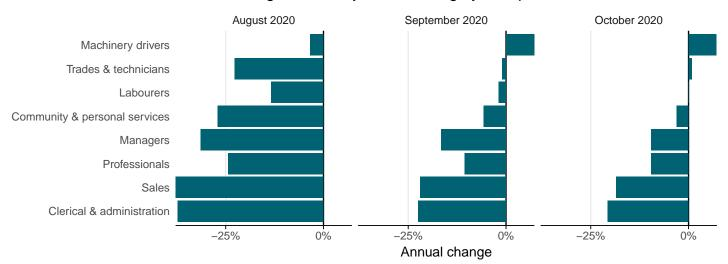
Job Vacancies

The number of jobs advertised online on major job boards can be used as a proxy for job vacancies, a key indicator of both labour demand and economic change. However, because of different hiring practices and changes in the rate of worker churn within industries, the relationship between online job advertisements and labour demand is complex.



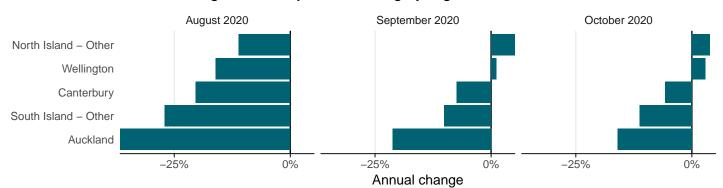
Jobs Online, MBIE (Data to October 2020, next release 14/12/2020)

Annual change in online job advertising by occupation, latest three months



Jobs Online, MBIE (Data to October 2020, next release 14/12/2020)

Annual change in online job advertising by region, latest three months



Jobs Online, MBIE (Data to October 2020, next release 14/12/2020)



Data sources

NZ

The HLFS is a nationwide, quarterly survey of households run by Stats NZ. It is the official measure of employment and unemployment in New Zealand. Data from the HLFS is used as an indicator of the overall health of the economy, particularly the unemployment rate. HLFS data is also used to compare labour force variables across demographic characteristics.

Monthly Employment Indicator (MEI) | Stats NZ

The MEI series from Stats NZ provides an early indication of changes in the labour market. These indicators use a combination of data from two different Inland Revenue sources: the Employer Monthly Schedule (EMS) and payday filing. This data is used to produce the filled jobs and gross earnings indicator series, published four to five weeks after the end of the reference month.

Monthly Benefits Update | Ministry of Social **Development (MSD)**

The Monthly Benefits Update from MSD provides an overview of benefit and supplementary assistance data. The report presents monthly benefit receipt numbers, and the accompanying data file provides additional information and breakdowns.

Household Labour Force Survey (HLFS) | Stats Income Support and Wage Subsidy Weekly **Update** | Ministry of Social Development (MSD)

The Income Support and Wage Subsidy Weekly Update provides an overview of income support, including COVID-19 Income Relief Payment data. MSD's COVID-19 reporting is available at: https://www.msd.govt.nz/about-msd-and-our-work/ publications-resources/statistics/covid-19/index.html

Jobs Online | Ministry of Business, Innovation and Employment (MBIE)

Jobs Online is a regular data series published quarterly by MBIE that measures changes in online job advertisements from four internet job boards -Seek, Trade Me Jobs, Education Gazette and Kiwi Health Jobs. A monthly series is available at https://www.mbie.govt.nz/business-and-employment/ employment-and-skills/labour-market-reports-data-and-analysis/jobs-online/ #jobs-online-monthly-data-release

Previous editions

The Monthly Labour Market Fact Sheet brings together the latest available data and surveys. July's edition³ included findings from the Ministry of Health's COVID-19 Health and Wellbeing Survey, the Ministry of Social Development's Wage Subsidy Survey and Auckland Tourism, Events and Economic Development's (ATEED) COVID-19 Business Survey. August's edition⁴ included findings from Victoria University's Life in Lockdown survey.

Contact us

For further information on the data contained in this fact sheet, please email us: LabourMarketInsights@mbie.govt.nz.



³https://www.mbie.govt.nz/dmsdocument/11556-monthly-labour-market-fact-sheet-july-2020

 $^{^{\}bf 4} https://www.mbie.govt.nz/dmsdocument/11637-monthly-labour-market-fact-sheet-august-2020$