









OPPORTUNITIES IN THE NEW ZEALAND BLUEBERRY INDUSTRY

Part of Emerging Growth Opportunities, Food and Beverage Information Project

DRAFT FINAL REPORT
JULY 2020

1.00a

DISCLAIMER

GENERAL

The terms of this disclaimer (hereinafter referred to as 'Disclaimer') apply to this document. entitled 'Opportunities in the New Zealand Blueberry Industry' (the Coriolis Report) and any later versions of this document. Please read this Disclaimer carefully. By accessing this document you agree to be bound by this Disclaimer.

USE OF THIS DOCUMENT

This document was prepared by Coriolis Ltd. (Coriolis) for our client and is based on information from a wide range of public sources deemed to be reliable and interviews with industry participants. Analyses and projections represent Coriolis's judgment, based on the data sources cited and are subject to the validity of the assumptions noted in this document. For purposes of the analysis in this document, Coriolis has relied upon and considered accurate and complete, and at the time of initial issuance of this document is not aware of any error in, data obtained from the sources cited but has not independently verified the completeness or accuracy of the data. All estimates and projections contained in this document are based on data obtained from the sources cited and involve elements of subjective judgment and analysis.

EXCLUSION OF LIABILITY

Neither Coriolis nor any of its agents or subcontractors shall be liable for any direct, indirect, special, incidental, consequential, punitive, or exemplary damages, including lost profits arising in any way from, including but not limited to, (i) the information provided in this document, and (ii) claims of third parties in connection with the use of this document. Projected market information, analyses and conclusions contained herein are based (unless sourced otherwise) on the information described above and on Coriolis' judgment, and should not

be construed as definitive forecasts or augrantees of future performance or results. Neither Coriolis nor its officers, directors, shareholders, employees or agents accept any responsibility or liability with respect to this

Coriolis wishes to draw your attention to the following limitations of the Coriolis Report including any accompanying presentation, appendices and commentary (the Coriolis Commentary):

a. Coriolis has not been asked to independently verify or audit the information or material provided to it by, or on behalf of the Client, or any of the parties involved in the project;

b. the information contained in the Coriolis Report and any Coriolis Commentary has been compiled from information and material supplied by third party sources and publicly available information which may (in part) be inaccurate or

c. Coriolis makes no representation, warranty or guarantee, whether express or implied, as to the quality, accuracy, reliability, currency or completeness of the information provided in the Coriolis Report and any Coriolis Commentary, or that reasonable care has been taken in compiling or preparing them;

d. the analysis contained in the Coriolis Report and any Coriolis Commentary are subject to the key assumptions, further qualifications and limitations included in the Coriolis Report and Coriolis Commentary, and are subject to significant uncertainties and contingencies, some of which, if not all, are outside the control of Coriolis; and

e. any Coriolis Commentary accompanying the Coriolis Report is an integral part of interpreting the Coriolis Report. Consideration of the Coriolis

Report will be incomplete if it is reviewed in the absence of the Coriolis Commentary and Coriolis conclusions may be misinterpreted if the Coriolis Report is reviewed in absence of the Coriolis Commentary.

Coriolis is not responsible or liable in any way for any loss or damage incurred by any person or entity relying on the information in, and the Recipient unconditionally and irrevocably releases Coriolis from liability for loss or damage of any kind whatsoever arising from, the Coriolis Report or Coriolis Commentary including without limitation judgments, opinions, hypothesis, views, forecasts or any other outputs therein and any interpretation, opinion or conclusion that the Recipient may form as a result of examining the Coriolis Report or Coriolis Commentary.

The Coriolis Report and any Coriolis Commentary may not be relied upon by the Recipient, and any use of, or reliance on that material is entirely at their own risk. Coriolis shall have no liability for any loss or damage arising out of any such use.

STEERING & GUIDANCE

This project would not have been possible without the strong guidance of our Steering Committee. In particular, we would like to thank Andrew McCallum of MBIE for his tireless energy in keeping this project on track, while at the same time pushing us forward.

Draft versions of this report, including the firm profiles, were distributed to those firms for comment, addition or correction. This was done in the form of emails and phone calls. We thank those that helped us in this process for their time and effort. We also thank those that provided them for their photos.

We are grateful for all of the input we have received, but the report is ours and any errors

Finally, we acknowledge the support of the Ministry of Business, Innovation and Employment (MBIE), New Zealand Trade and Enterprise (NZTE) and the Ministry for Primary Industries (MPI). It is their funding that has made this report possible.

LIMITATIONS

This work is based on secondary market research, analysis of information available (e.g. Statistics NZ), and a range of interviews with industry participants and industry experts. Coriolis have not independently verified this information and make no representation or warranty, express or implied, that such information is accurate or complete. In many cases regional data is incomplete or not available and therefore research includes significant modelling and estimates.

All cross-country international trade data analysed in this report is calculated and displayed in US\$. This is done for a range of

- It is the currency most used in international trade
- It allows for cross country comparisons (e.g. vs. Denmark)
- It removes the impact of NZD exchange rate
- It is more comprehensible to non-NZ audiences (e.g. foreign investors)
- It is the currency in which the United Nations collects and tabulates global trade data

KEY CONTACTS FOR THIS REPORT

Virginia Wilkinson is a Director at Coriolis. Virginia is Coriolis' resident expert on consumer insights and market research. She has over fifteen years of experience in primary sector and food and fast moving consumer goods research. Virginia regularly conducts both

primary and secondary research on food, fast moving consumer goods, retailing and foodservice across Australasia. You may contact her by e-mail on:

vwilkinson@coriolisresearch.com

Tim Morris is a Director at Coriolis and is recognised as a leading expert and advisor to CEOs and stakeholders in strateay in food, fast moving consumer goods and retailing. Tim is a recognised expert globally in retailing, particularly in private label, with his work being quoted in numerous publications and college textbooks. He is head of Coriolis' retail and consumer goods practice. You may contact him by email on: tmorris@coriolisresearch.com

If at any point you are unclear where a number came from or how a conclusion was derived, please contact the authors directly. We are always happy to discuss our work with interested parties.

COPYRIGHT

All photos used in this discussion document were either sourced by Coriolis from The New Zealand Story, a range of stock photography providers as documented or are low resolution, complete product/brand for illustrative purposes used under fair dealing/fair use for both 'research and study' and 'review and criticism'. Our usage of them complies with New Zealand law or their various license agreements.

Other than where we use or cite the work of others, this work is licensed under the Creative Commons Attribution 3.0 New Zealand licence. In essence, you are free to copy, distribute and adapt the work, as long as you attribute the work and abide by the other licence terms.

To view a copy of this licence, visit http://creativecommons.org/licenses/by/3.0/nz/.





EXECUTIVE SUMMARY 01

This report "Opportunities in the New Zealand Blueberry Industry," was commissioned by MBIE as part of the Food and Beverage Information Project.
Blueberries were identified as a growth sector in the related "Emerging Growth Opportunities" report. Blueberries emerged as a high growth sector for New Zealand that has grown on the back of growing global demand for this small, healthy fruit.

WHAT ARE BLUEBERRIES?

Blueberries, along with kiwifruit and avocados, are one of the few major fruit domesticated in the 20th Century.

Vacinnium is the family of all "blueberries" and includes more than 450 plants in the wider family, including Blueberries, Bilberries, Cranberries, and Lingonberries.

"Blueberries" are native to North America and were collected from the wild there by residents for centuries. The blueberry was domesticated in New Jersey by farmer Elizabeth White and USDA botanist Frederick Coville between "ground 1900" and 1916. From there the domesticated blueberry has spread across North and South America, Europe, Australia and New Zealand.

Additional varieties, bred from "lowbush" and "rabbiteye" varieties, have been developed that tolerate more varied climates.

BLUEBERRIES IN NEW ZEALAND

The NZ Department of Agriculture introduced blueberries to New Zealand from the US in 1950 to provide a suitable crop on the acid peatlands of Waikato. This area remains the centre of blueberry production today. In the 1970s improved varieties were imported from the United States. Since then, further introductions have occurred and New Zealand's capable fruit breeders — at Plant & Food Research and elsewhere — have developed further improved varieties with superior characteristics.

At the same time, global demand for blueberries is growing driven by clear research on their great taste, their health giving properties and their status as one of a handful of "superfruit" known to consumers.

As a result, New Zealand today has a large and vibrant blueberry industry with 640 hectares of fruit (and growing) creating \$62m in total industry revenue, including \$39m in exports.

The Bay of Plenty, Hawke's Bay and Waikato are today the primary growing regions, with firm growth and investment in Northland and the South Island.

This research seeks to support the continued growth of this exciting and vibrant industry.

POTENTIAL INVESTMENT THEMES

Four broad investment themes exist for driving export growth in the New Zealand blueberry industry.

- 1. First, there are opportunities to grow blueberry production.
- 2. Second, the supply chain can be improved to increase efficiency.
- 3. Third, the marketing of New Zealand blueberries can be improved.

EXECUTIVE SUMMARY 02

4. Finally, there are opportunities to create value-added products. Blueberries are an extensible platform.

NEW ZEALAND SITUATION

New Zealand blueberry production is a function of area and yield. The amount of area in blueberries in New Zealand has shown solid area growth since the late 90's while at the same time yields have been relatively stable for the past decade at around 4-5 t/ha. As a result, New Zealand blueberry production has been growing since 1997.

At the same time, the number of commercial growers has been declining over the past decade, as the industry consolidates into fewer, larger units. Growing production across declining grower numbers has led to strong increases in average tonnes produced per grower.

KEY MARKETS

Following harvest, blueberries travel to the consumer through various channels (fresh,

frozen or further processed). The total New Zealand blueberry industry, including frozen imports, has an estimated revenue of NZ\$70-80m. The New Zealand blueberry industry needs different strategic priorities for each key market segment.

DOMESTIC MARKET

First, there are continued opportunities for growth in the New Zealand domestic market. Domestic fresh demand appears relatively stable (~1,600t) and exports are absorbing production growth. New Zealanders are consuming more blueberries, but demand growth is coming from imported frozen fruit. With relatively flat domestic demand for fresh blueberries, New Zealand needs to look to exports for growth.

EXPORT MARKETS

Second, there are continued opportunities for growth in export markets. New Zealand blueberry export volumes are highly seasonal. Export seasonality has shifted away from predominantly Dec/Jan to predominantly Feb/Mar. New Zealand's

market share varies significantly by market; it is high in Oceania, reasonable in parts of South East Asia (SEA) and low elsewhere. New Zealand is currently big in small markets and small in big markets.

AUSTRALIA

There are continued opportunities for growth in the Australian market. New Zealand blueberry exports have shown strong growth over the past two decades driven by demand from Australia. New Zealand is effectively the only blueberry supplier currently able to penetrate Australian biosecurity.

New Zealand blueberry exports supply the Australian market counter-seasonally to New South Wales (NSW), but at a similar time to other states. NSW (74%) is the largest blueberry producing region in Australasia, followed by New Zealand (15%).

Australian imports of New Zealand blueberries are growing faster (23%) than domestic Australian production (14%).

EXECUTIVE SUMMARY 03

EAST & SE ASIA

There are opportunities for growth in select East and South East Asian markets. New Zealand's blueberry exports are currently modest beyond Australia and now predominantly go to East/South East Asia.

In many export markets, New Zealand's blueberry exports appear to go through a "boom-and-bust" cycle. In "in-and-out" markets, key competitors such as Chile, Peru and Mexico have achieved growth, while New Zealand has not. The challenge in "inand-out" markets is the high current landed price of New Zealand blueberries (+50%). Three markets - Thailand, Vietnam and Taiwan – stand out for creating solid growth to date. However, even in these growth markets, New Zealand is under pressure from low cost suppliers. New Zealand's opportunity is to gain attractive market access to China (on the priority list since 2017)

COMPETITIVE SITUATION

Global situation: the global market for blueberry imports is dominated by North America and Europe, with China as a major growth region. Global blueberry exports are growing (20y CAGR 18%), driven in particular by Chile and Peru.

Peru – a country that has grown rapidly over the past decade to become the largest blueberry exporter in the world – has clear lessons for New Zealand. Six major factors are driving Peru's strong growth in blueberries (massive irrigation projects, large firms, efficient post harvest, best global genetics, latest planting systems and high yields).

Chile is another growing producer and exporter that has put pressure on New Zealand in many Asian blueberry markets.

FIRM ACTIVITY

As the industry develops firms are integrating across and between the supply chain. Firms are investing in the growth of

new farming systems, area and genetics. Large firms like T&G are developing blueberries as a strategic category.

POSITIVE FUTURE

Blueberries are still a young industry, both globally and in New Zealand. To date, New Zealand has achieved success primarily in the domestic market and in Australia, both markets insulated from global pressures by biosecurity. Going forward, the New Zealand blueberry industry needs to transition from this "Walled Garden" into the fast growing, but more competitive markets of East and South East Asia if growth is to continue.

The proven success of New Zealand apples and kiwifruit in highly competitive global markets shows what is possible. New Zealand growers have the skills and resources required to make the required transition and continue to grow.

DOCUMENT STRUCTURE

INTRO	01	02	03	04	05
Context & Conclusions Pages 7-14	Investment Themes Pages 15-21	New Zealand Pages 22-27	Key Markets Pages 25-52	Competitive Situation Pages 53-72	Firm Activity & Profiles
- Situation	- Growing Production	- Area	- Market Strategy	- Key Competitors	- Firm Activity
- Objective - Wider Project	Supply ChainEfficienciesImproved Marketing	- Yield - Production	- Growth - Market Mix	- Peru - Chile	- Key Firms Profiled
- Methodology - Drivers of Success	- Value-added Products		- Market Share- Opportunities		
- SWOT - Supply Chain					

06 Appendices

Why did the New Zealand government undertake the Food and Beverage Information Project?

WHAT IS THE PURPOSE OF THE FOOD AND BEVERAGE INFORMATION PROJECT?

The project pulls together the available information on the food and beverage industry into one place, in a form which is familiar and useful to business. The reports contain analysis and interpretation of trends and opportunities to materially assist with business strategy and government policy.

The information will be of vital use to businesses, investors, government, and research institutions as the industry expands and diversifies. This industry view will be very useful to government, enabling better dialogue and the opportunity to address issues collectively.

WHAT BENEFIT WILL THIS BRING TO BUSINESSES?

The Project will have many uses for businesses. These include:

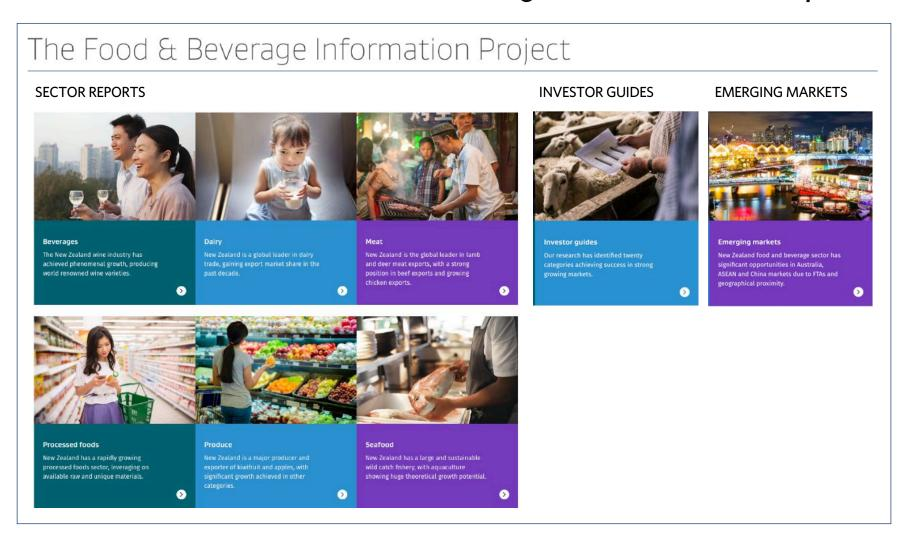
- As a base of market intelligence to enable business to be much more targeted in their own market research
- Reviewing and informing offshore market development (including export and investment) strategies
- Assisting in identifying areas of innovation and R&D for the future
- Identifying strategic partners and collaborators

- Enabling a company to benchmark performance with that of its competitors
- Monitoring industry activity
- Gaining a better understanding of their own industry sector
- Identifying internal capability needs or external inputs

HOW WILL GOVERNMENT USE THE REPORTS?

This information will provide much greater insight into the industry, which is useful for a range of policy developments, from regulatory frameworks to investment in science and skills and facilitating access to international markets. In particular, a single source of factual information will enable government agencies to better coordinate their efforts across the system and be more responsive to addressing industry issues. The government can now understand what's what, and also, who's who.

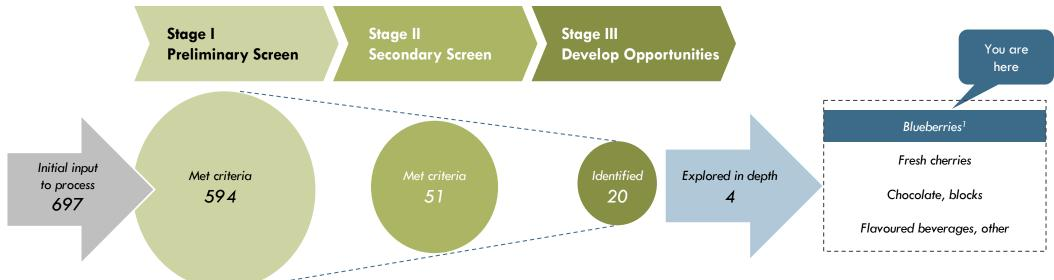
The Emerging Growth Opportunities (EGO) research is part of the wider New Zealand Food and Beverage Information Project



Blueberries emerged in a multi-stage screen designed to identify high potential food and beverage export opportunities



See related document for details available at https://www.mbie.govt.nz/business-and-employment/economic-development/growing-the-food-and-beverage-sector/food-and-beverage-information-project/food-and-beverage-emerging-market-and-in-depth-reports/



Globally, blueberries consumption is increasing

"New Zealander's growing love for blueberries is seeing rapid expansion in the industry. A record seven million punnets of fresh locally-grown blueberries were consumed last season and that's expected to be topped this summer as the main season gets underway. Latest supermarket sales data shows Kiwis bought an extra one million punnets of blueberries (18.3 percent more) last summer compared to the year before, with total sales now exceeding \$25 million."

"New Zealanders are now more aware of the extraordinary health benefits so they're choosing to eat blueberries in greater quantities than ever before."

"We're thrilled that a growing number of New Zealanders are recognising the health benefits and incorporating fresh blueberries into their diets," Dan [Peach, BBNZ Chair] says. "They're an easy way to improve your mood and the bottom line is they taste delicious."

Newshub.

"Consumer demand for blueberries has skyrocketed.
According to USDA research, per capita, blueberry consumption in the United States grew more than 600 percent in the past 20 years. Blueberries have become a staple for many. In fact, they're the top berry among American consumers. A staggering 75 percent of consumers are likely to purchase blueberries in the next 12 months, a 10 percent increase from 2013."

RURAL NEWS

"Blueberries continue to grow in popularity. Since May last year, over £400m worth of British blueberries were sold in the UK with shoppers spending 10.5 percent more on the health-boosting berry than in the previous year. In total, 41,000 tonnes of blueberries were sold in the 52 weeks (the equivalent weight of 6,500 elephants), an increase of 10 per cent compared to the 52 weeks up to 14th July 2018."





Increased consumption is driven by science

"The effect of flavonoid-rich food, such as blueberries, on cognitive function has been subject to a growing amount of research interest in recent years.

Epidemiological, prospective, preclinical, and clinical trials have revealed positive cognitive benefits from flavonoid interventions, particularly in relation to the amelioration of cognitive decline in older adults".

"Blueberries are rich in polyphenols that may be beneficial to cognitive performance and mood... Eight studies reported blueberry consumption or supplementation... to improve measures of cognitive performance, particularly short- and long-term memory and spatial memory...Based on the current evidence, blueberries may improve some measures of cognitive performance."



"The blueberry, already labeled a 'super fruit' for its power to potentially lower the risk of heart disease and cancer, also could be another weapon in the war against Alzheimer's disease. New research being presented today further bolsters this idea, which is being tested by many teams. The fruit is loaded with healthful antioxidants, and these substances could help prevent the devastating effects of this increasingly common form of dementia, scientists report."



"Awareness of the human health benefits of blueberries is underpinned by a growing body of positive scientific evidence...Blueberries contain a large number of phytochemicals, including abundant anthocyanin pigments... Epidemiological studies associate regular, moderate intake of blueberries and/or anthocyanins with reduced risk of cardiovascular disease, death, and type 2 diabetes, and with improved weight maintenance and neuroprotection."






New Zealand's success in blueberries has three key drivers



IDEAL CLIMATE & SOILS

Low production cost

- Temperate climate similar to Washington, Oregon, Italy and France
- Temperature extremes moderated by surrounding ocean
- Isolated location protected by natural barriers
- Further land potentially available for expansion



EFFICIENT PEOPLE & SYSTEMS

Trusted by consumers

- Long history of fruit growing and breeding
- Industry is focused on export markets
- Pool of skilled orchard operators and managers
- Strong systems and support networks
- Advanced capabilities in packhouse systems



LOCATION & MARKETS

High share in key products

- Free trade agreement with Australia (CER*)
- Close proximity to Australia and Asia
- Excellent market access across Asia
- NZ was the first developed country to sign a free trade deal with China (2008)
- Seasonal window into Australia (when NSW is not producing)

^{*} Closer Economic Relationship; Source: photo credit (purchased or creative commons (Dollar Photo Club; freenzphotos.com), Compac)

New Zealand has a strong position in Australia, but this cannot be taken for granted and success elsewhere is challenging

STRENGTHS	WEAKNESSES		
- New Zealand track record of success in new fruit development (e.g. kiwifruit) and in breeding of new cultivars (e.g. Zespri Gold)	- Lack of large supply of "guest workers" like some countries; seasonal labour shortages, accommodation shortages		
 Strong plant science capabilities at Plant & Food Research and elsewhere Counter seasonal to Northern Hemisphere in a narrow climatic window only shared by four competitors (Chile, Argentina, South Africa and Australia) Proximity to bio-secure Australia and fast growing Asian markets Strong biosecurity; free from many diseases and pests Good phyto-agreements with key markets Unsubsidised industry competing successfully in world markets Industry consolidating into fewer, larger operations at scale Transition to integrated grower/packer/shipper model underway Supportive industry structure 	 Limited and expensive air freight availability Australian market access challenging for organics due to strict phytosanitary requirements Too much area still in low yield varieties and older planting systems (low average yields) Higher cost structure than others in seasonal window (e.g. Chile) Lack of compelling New Zealand IP-Controlled blueberry varieties differentiated to the consumer (where is the NZ blueberry version of Enza Jazz or Zespri Sungold?) Limited access to new plant varieties, quarantine lengthy and expensive, limited space Many smaller orchards and farms; benchmarking suggests fewer, larger farms preferable Low overall yields compared with competition New cultivar development funding model needs improvement, lack of support by growers Legal structure of kiwifruit exporting impacts scale of other NZ fruit exporters beyond Zespri, compared with Australia, Chile or Peru 		
OPPORTUNITIES	ISSUES/THREATS/RISKS		
 Continued strong biosecurity in Australia Continued growth of middle-class in Asia Aging baby boomers focusing on positive living & eating for illness prevention Continued work on FTAs to develop tariff free markets (e.g. ASEAN); especially focussing on the high volume, high impact products and markets Growing demand for fresh, convenient produce especially into Asian markets Continued orchard-level technological innovation and management improvement leading to increased yields, automated pruning, rain protection Production of New Zealand developed/IP controlled varieties in counter-seasonal regions Growth of nutraceuticals and functional foods; fruits as "superfoods" Potential for research into specific health effects of New Zealand blueberries 	 Growing production of blueberries in Peru and Chile; improving quality, strong marketing Chile and Peru have signed FTA agreements with Australia and have identified blueberries as being on their short list as an opportunity Disease outbreaks (cf. PSA) The risk of disease outbreaks must be balanced against biosecurity retarding or preventing introduction of new genetics and new rootstocks Foreign phyto-sanitary protocols of other countries limiting extent and speed to market Time frame for protocols to gain access to new markets Re-labelling frozen imported fruit as "Made in New Zealand" in-market endangering NZ reputation Changing climatic conditions impacting production rates, quality (e.g. hail damage) Other global centres of fruit development coming up with better products 		

Potential Investment Themes

- Growing production
- Supply chain efficiencies
- Improved marketing
- Value-added products



Four broad investment themes exist for driving export growth in the New Zealand blueberry industry

I. GROWING PRODUCTION	II. SUPPLY CHAIN EFFICIENCIES	III. IMPROVED MARKETING	IV. VALUE-ADDED PRODUCTS
Increase production to meet market demand	Drive down packing & logistics costs	Engage more effectively with the consumer	Add value to waste streams where it makes sense
More land	Longer shelf life	Consistent messaging	Select super-premium foods and beverages
Higher yields & new varieties	Reduced packing costs	Embracing "Superfood"	Select extracts, natural health products & nutraceuticals
Increased under-cover	More efficient logistics	Driving Organic	

Significant opportunities exist for industry to work together across these themes to share learnings and ideas, benchmark performance and co-ordinate activity, in particular in export focused regions As volumes increase, essential to gain access to key markets (e.g. China)

First, there are opportunities to grow blueberry production

I. GROWING **PRODUCTION** Situation creating opportunity Potential investment theme What you would need to believe Additional land suitable for blueberries is available New Zealand is a large country, similar in size to Japan, Italy or the United Kingdom, with a climate suited to temperate fruit Land and orchard establishment costs will deliver a competitive Currently only 640ha (0.003% of area) is planted in blueberries economic return More land Many peer group regions have more blueberry area: Georgia Export market demand exists to absorb more New Zealand 7,416ha, Washington State 5,173ha, Oregon 4,955ha, Spain blueberries 3.722ha and France 2.393ha Increase in domestic demand to absorb non-export fruit Realised, real-world blueberry yields vary for a wide range of Yield is not a simple trade-off with quality reasons, including genetics, management and systems Orchard management skills for improving systems can be taught Yields vary across countries, regions and farmers Higher yields & new varieties While NZ achieves acceptable yields, competing regions achieve Higher yielding blueberry genetics exist in NZ or can be brought as good or better yields into the country through biosecurity barriers The average NZ blueberry grower achieved 3.8-4.8t/ha New variety able to be breed for superior quality and large size Mature blueberry plantings in Peru achieve 15t/ha Access to new varieties is limited, the quarantine process is lengthy and expensive (limited space, strict controls)

Increased under-cover

Trend towards increased tunnel house/covered production of

increase quality, reduce bird losses

Undercover opportunity to extend seasons, reduce fruit damage,

berries

Orchard management, pest and disease management skills can be

R&D and innovation available to succeed with new system

Capital available for increased investment

achieved

Second, the supply chain can be improved to increase efficiency

II. SUPPLY CHAIN

PRODUCTION EFF	-ICIENCIES /	MARKETING	PRODUCTS
Situation creating opportunity	Potential investment theme	What you would need to be	slieve
 Blueberries have a short shelf life relative to some other fruit, example more than raspberries but much less than apples NZ blueberries are mostly sold in NZ and Australia Refrigerated blueberries with controlled atmosphere (CO² & Nitrogen) and a well-managed cool chain can last a month+ Unlike other New Zealand fruit (e.g. kiwifruit, apples), blueber are primarily air-freighted to Asia at a high cost 	for Longer shelf life	Airfreight is a significate blueberries in Asian modern of the Controlled atmosphere of the CA does not impact question of the CA does not impact quest	nt part of the landed cost of New Zealand arkets (CA) shipping can work for NZ blueberries ality significantly ent and systems impact shelf life ence shelf life; new breeds could be
 Three major variable costs have the greatest effect on the toto cost of packing blueberries: labour, electricity and packaging Packaging directly impacts both total shipping weight and frue packaging ratios, both of which are critical 		- Packaging is not purely	re cheaper for larger orders/at scale y a trade-off between rigidity/strength and be lighter and stronger
 New Zealand has a large number of blueberry packhouses relative to crop size New Zealand blueberry packhouses achieve a low annual throughput relative to leading global competitors 		- Further industry consolic economics and competi	e lower costs per unit than smaller businesses dation would improve relative scale itiveness as would be willing to merge
 Total freight and logistics costs are a significant part of the fin price of blueberries Airfreight is significantly more expensive than seafreight NZ fruit are mostly airfreighted to key markets beyond Austra Key S.H. competitors Peru and Chile, primarily use sea 	More efficient logistics	coordination to reduce - Opportunities exist to i trucking (e.g. full trucks - For exports, Chile work	mprove speed and increase industry net freight cost per kilogram increase the efficiency of logistics in local is, return loads) is with shipping lines to (1) reduce shipping 1-25 days), (2) have last minute loading and

(3) get priority unloading on arrival in Asia; this could work for NZ

Third, the marketing of New Zealand blueberries can be improved

I. GROWING PRODUCTION

II. SUPPLY CHAIN EFFICIENCIES

III. IMPROVED MARKETING

IV. VALUE-ADDED
PRODUCTS

Potential investment theme Situation creating opportunity What you would need to believe... A coordinated "Why New Zealand blueberries?" story with shared NZ blueberries represent "a drop in the ocean" of total Asian fruit consumption; in this environment, achieving "cut through" and talking points would increase prices and sales It is possible to get all key stakeholders to agree to implement a getting the attention of the consumer is very difficult Consistent messaging In Asia, key competitors Chile and Peru have significantly larger shared message market share and in-market presence or "shelf weight" Shared messaging could be linked to regional tourism Current messaging in key markets on NZ blueberries is Shared messaging could be tied into traceability systems fragmented with multiple messages Blueberries can learn from other sectors who show a common industry story, brand, quality mark or slogan Opportunities exist to better tie NZ blueberries to their status as a Part of the growing demand for blueberries is driven by its status as a superfood superfood Superfoods are nutritionally dense foods that are widely On-going research into developing functional attributes and **Embracing** recognised as good for health compounds in new varieties "Superfood" The concept of superfoods has both strong and growing scientific Opportunities exist to emphasise that fresh NZ blueberries are support and growing consumer demand better in some way than frozen imported blueberries While there is no "official list", blueberries are effectively on every superfood list everywhere Domestic NZ consumption of blueberries is growing, but most consumption growth is coming from frozen imports NZ reputation for clean green suits organic blueberries Consumer demand for organic blueberries has potential for further Current Australian phytosanitary regulations are severe inhibiting growth in domestic and export markets exports of organic fruit Organic blueberries achieve a premium in the market **Driving Organic** - Growing demand for organic blueberries (Countdown and New Zealand can produce organic berries at competitive prices Foodstuffs established organic home brand in FY19) Review of phytosanitary regulations allows for organic blueberry exports to Australia

Finally, there are opportunities to create value-added products

I. GROWING PRODUCTION

II. SUPPLY CHAIN

III. IMPROVED MARKETING IV. VALUE-ADDED PRODUCTS

Situation creating opportunity

- There is strong demand across all key Asian markets for New Zealand premium and super-premium foods and beverages
- Premium/super-premium foods and beverages are often given as gifts (e.g. French Cognac)
- Gift shops, souvenir shops, and duty-free shops are major outlets for super-premium foods and beverages

Potential investment theme

Select super-premium foods and beverages

What you would need to believe...

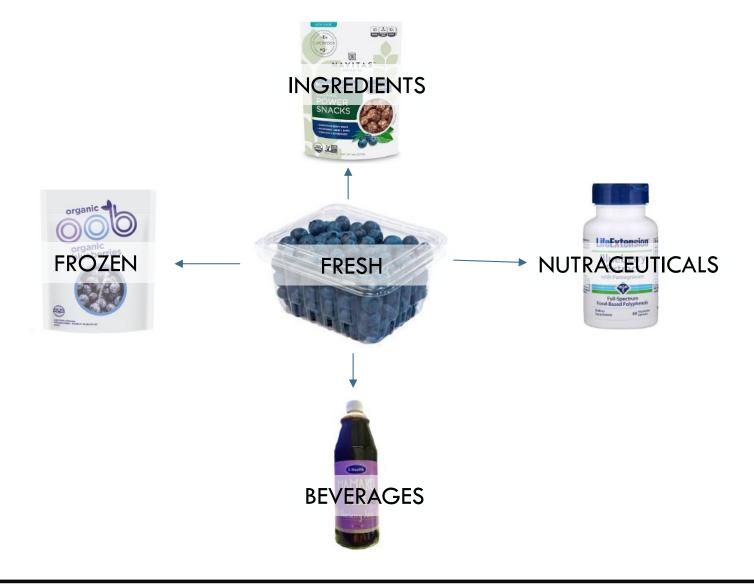
- Select foods and beverages that use blueberries as an ingredient (e.g. liqueurs, liqueur-filled chocolates, powdered and freeze dried blueberries) can be made from NZ processing grade/export-reject fruit
- Products could be differentiated such that they could demand a premium
- NZ firms have the marketing skills to deliver on super-premium items

- Often in highly competitive food sectors, successful firms are those that best monetise their waste streams
- There is growing demand for natural health products and supplements, both in the Western world and East Asia
- Most nutraceuticals are, in practice, value added to existing waste streams (e.g. calcium, green tea)
- New Zealand has proven capabilities in nutraceutical science R&D, product development and production (e.g. manuka honey, green lipped mussel extract)
- There is a growing body of research linking blueberries to various positive health benefits
- The NZ blueberry industry generates a wide range of waste streams, including skins, pits, bark and leaves)

Select extracts, natural health products & nutraceuticals

- It is possible to extract and market New Zealand blueberry extracts as nutraceuticals
- Research supports that NZ blueberries are higher in health giving benefits than some other sources
- New Zealand blueberry extracts can compete in a global market
- New Zealand blueberry extracts can create a point of difference such that they can command higher prices than competitors

Blueberries are an extensible platform



New Zealand

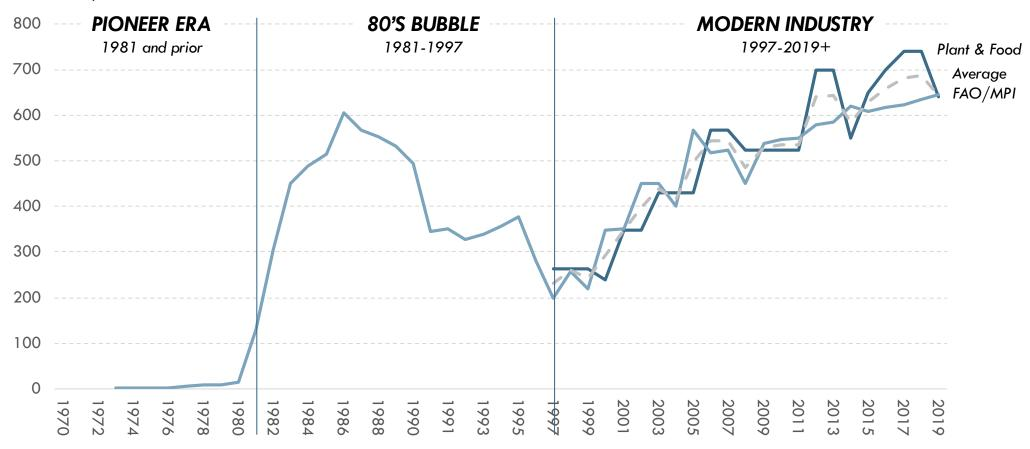
- Area
- Yield
- Production

02

The amount of area in blueberries in New Zealand has shown solid area growth since the late 90's

AREA IN BLUEBERRIES IN NEW ZEALAND

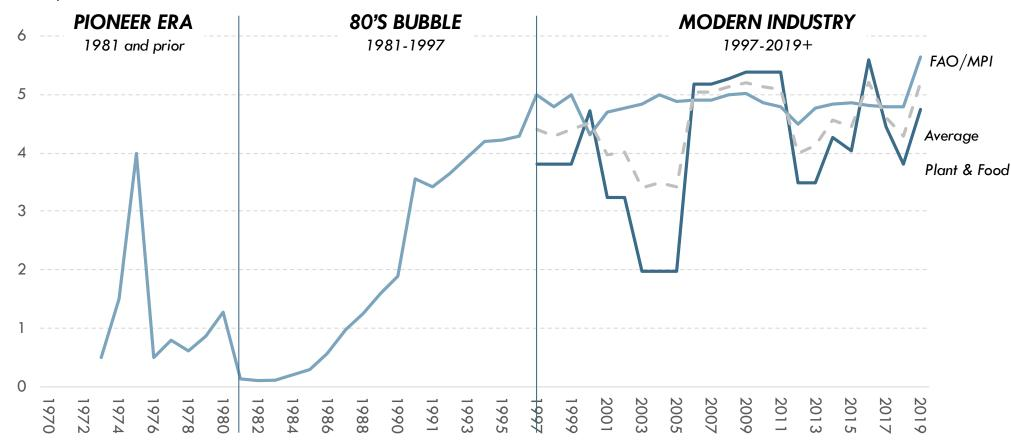
Hectares; 1973-2019



New Zealand blueberry yields have been relatively stable for the past decade at around 4-5 t/ha

AVERAGE BLUEBERRY YIELD PER HECTARE IN NEW ZEALAND

Tonnes/hectares; 1973-2019

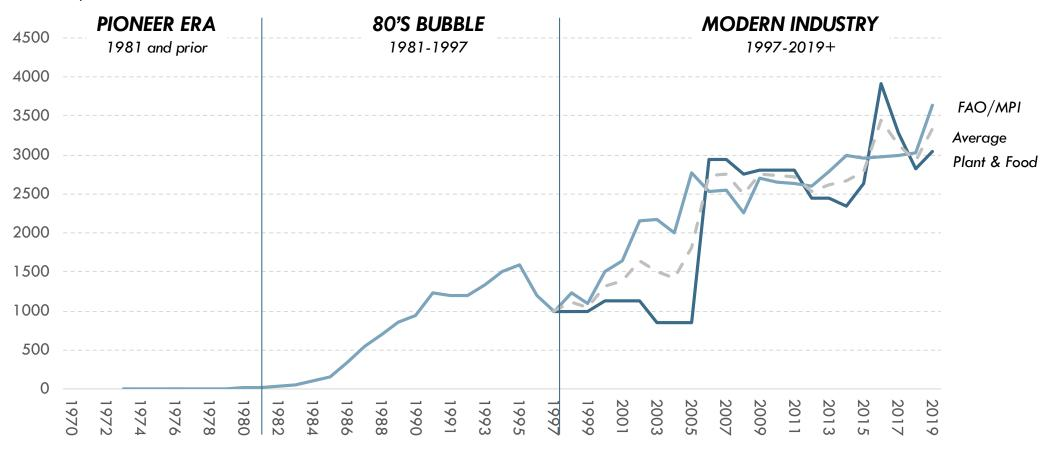


New Zealand blueberry production has been growing since 1997 driven by growing yields and growing area

NEW ZEALAND BLUEBERRY PRODUCTION IN NEW ZEALAND

Note: 2019 FAO/MPI is a Coriolis estimate from available data; Source: UN FAO; Plant & Food Fresh Facts; Coriolis estimates and analysis

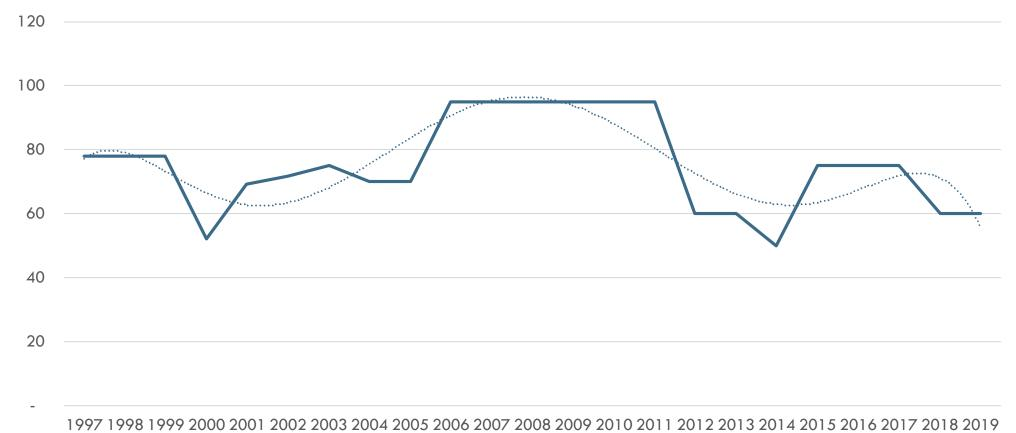
Tonnes; 1973-2019



The number of commercial growers appears to be declining over the past decade as the industry consolidates into fewer, larger units

NUMBER OF BLUEBERRY GROWERS

Operational units; 1997-2019



Growing production across declining grower numbers has led to strong increases in average tonnes produced per grower

AVERAGE TONNES PER BLUEBERRY GROWER

Tonnes/grower; 1997-2019



1997 1998 1999 2000 2001 2002 2003 2004 2005 2006 2007 2008 2009 2010 2011 2012 2013 2014 2015 2016 2017 2018 2019

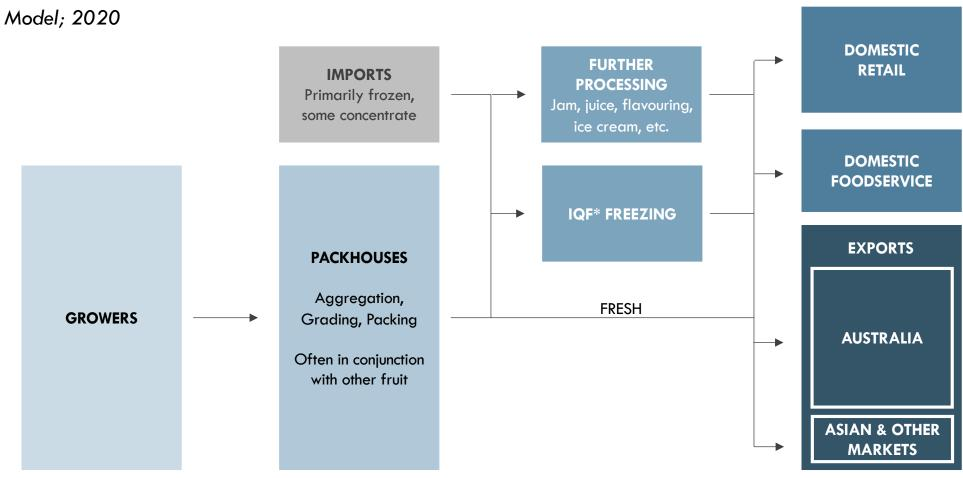
Key Markets

- Market strategy
- Growth
- Market mix
- Market share
- Opportunities

03

Following harvest, blueberries travel to the consumer through various channels

NEW ZEALAND BLUEBERRY SUPPLY CHAIN



The total New Zealand blueberry industry, including frozen imports, has an estimated revenue of NZ\$70-80m

NEW ZEALAND BLUEBERRY MARKET SIZE AND STRUCTURE

Tonnes; NZ\$m; 2019



FROZEN IQF

2,367t (19) \$10.9m DOMESTIC PROCESSING²

300-400t (19e) 8-10%³ FRESH
DOMESTIC SUPPLY


\$20-25m 1,600-1,700t (19e) 40-50% FRESH EXPORTS NZ\$40.2m / 1,637t (19) / 40-50%

AUSTRALIA \$35.8m/1,470t (19) OTHER 24 COUNTRIES \$4.4m/167t (19)

~6,000t NZ\$70-80m total value

Includes estimates

The New Zealand blueberry industry needs different strategic priorities for each key market segment



NEW ZEALAND DOMESTIC MARKET

Position as premium Expand usage

- Increase per capita consumption
- Suggest more usage occasions
- Embrace healthy, superfood status
- Sell the breakfast smoothie
- Leverage shift to plant-based diets
- Maintain domestic biosecurity





AUSTRALIAN MARKET

Position as premium Expand usage

- Suggest usage occasions
- Work with NSW growers to increase per capita consumption
- Work to improve efficiency of Australian border biosecurity processes
- Ensure Australia maintains high biosecurity requirements



EAST & SE ASIAN MARKETS

Fix underperformance Gain market share

- Ensure best leverage of FTAs**
- NZ needs to negotiate market access with GACC[^]
- Develop awareness
- Suggest usage occasions
- Improve access
- Grow per capita consumption of imported blueberries in seasonal window
- Position NZ as luxury/super-premium



First, there are continued opportunities for growth in the New Zealand domestic market



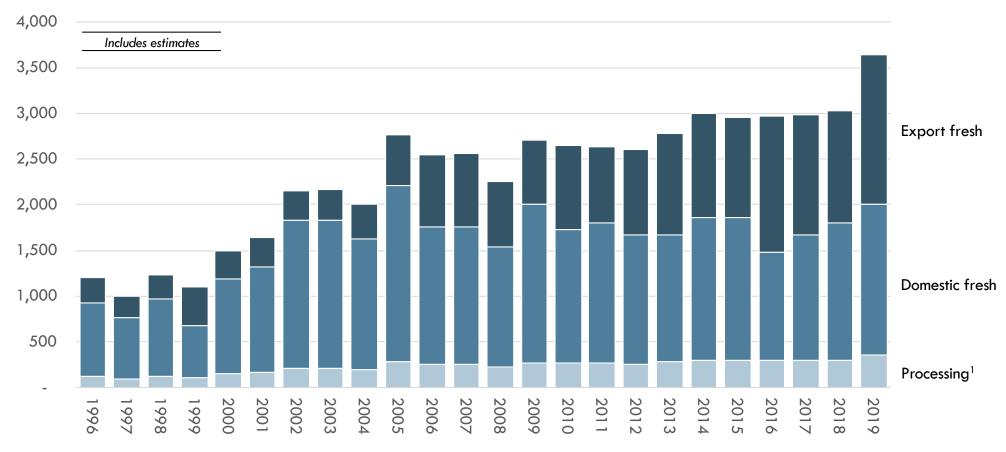




Domestic fresh demand appears relatively stable (~1,600t) and exports are absorbing production growth

NEW ZEALAND BLUEBERRY CROP DISPOSITION

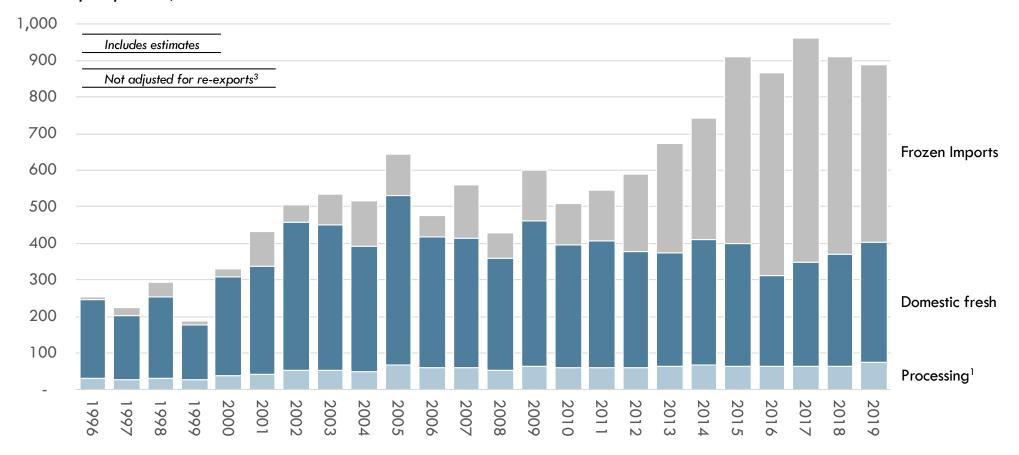
Model; tonnes; 1996-2019



New Zealanders are consuming more blueberries, but demand growth is coming from imported frozen fruit

APPARENT PER CAPITA CONSUMPTION OF BLUEBERRIES IN NEW ZEALAND²

Grams per person; 1996-2019



With relatively flat domestic demand for fresh blueberries, New Zealand needs to look to exports for growth

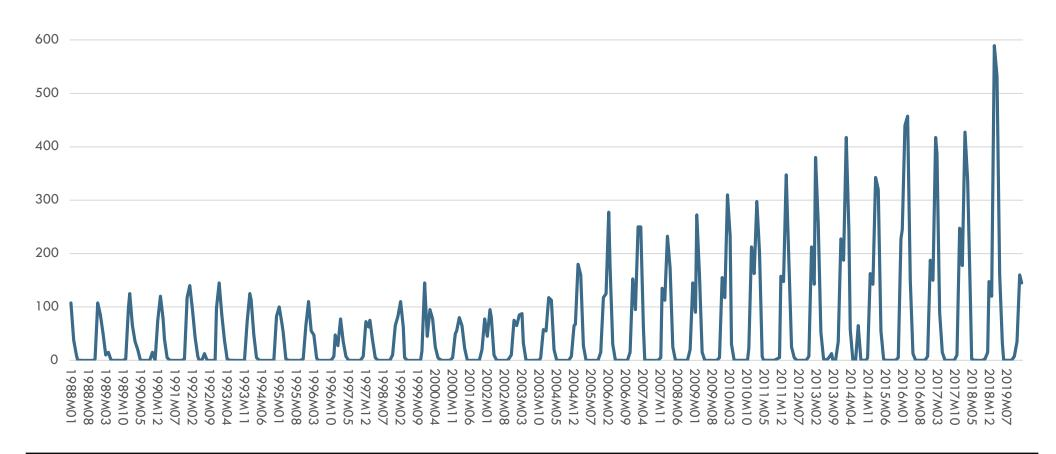


EXPORT MARKETS

New Zealand blueberry export volumes are highly seasonal

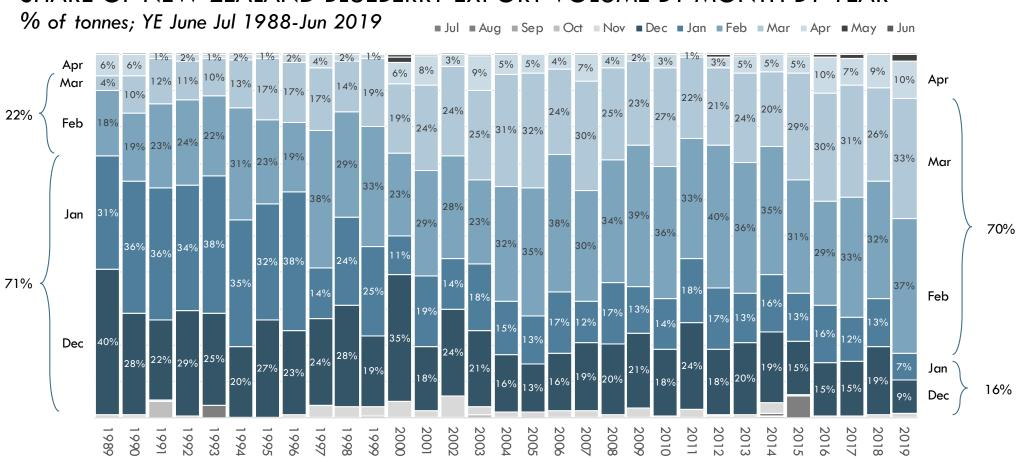
NEW ZEALAND BLUEBERRY EXPORT VOLUME BY MONTH

Tonnes; Jan 1988-Jan 2020



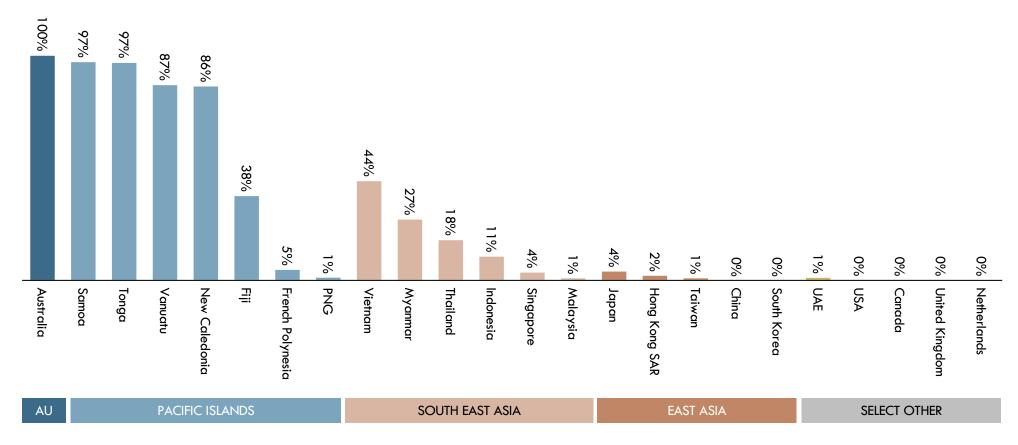
Export seasonality has shifted away from predominantly Dec/Jan to predominantly Feb/Mar

SHARE OF NEW ZEALAND BLUEBERRY EXPORT VOLUME BY MONTH BY YEAR

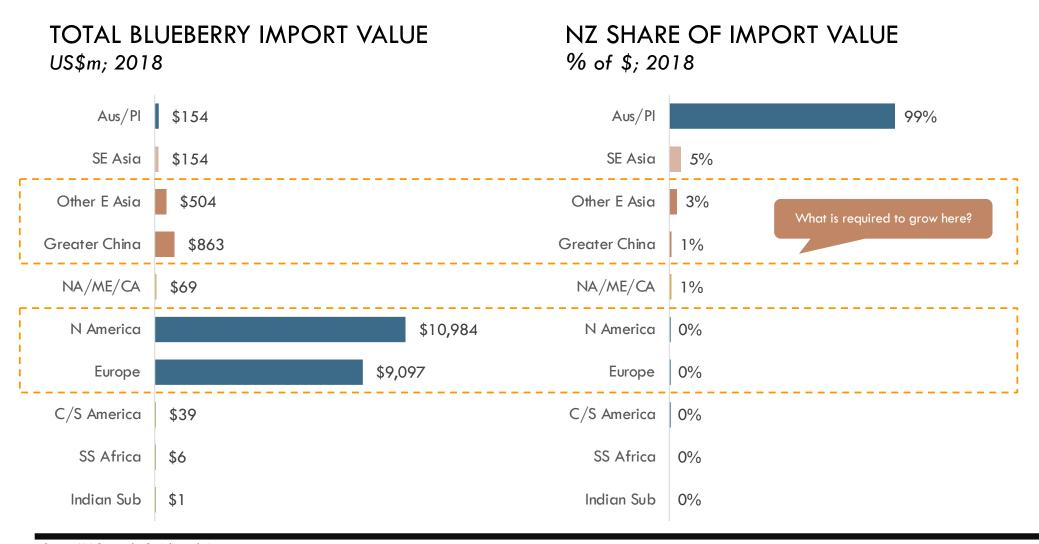


New Zealand's market share varies significantly by market; it is high in Oceania, reasonable in parts of SE Asia and low elsewhere

NEW ZEALAND SHARE OF SELECT COUNTRIES TOTAL BLUEBERRY IMPORTS BY VALUE % of import value CIF; as reported receiver; 2018



New Zealand is currently big in small markets and small in big markets



There are continued opportunities for growth in Australian market

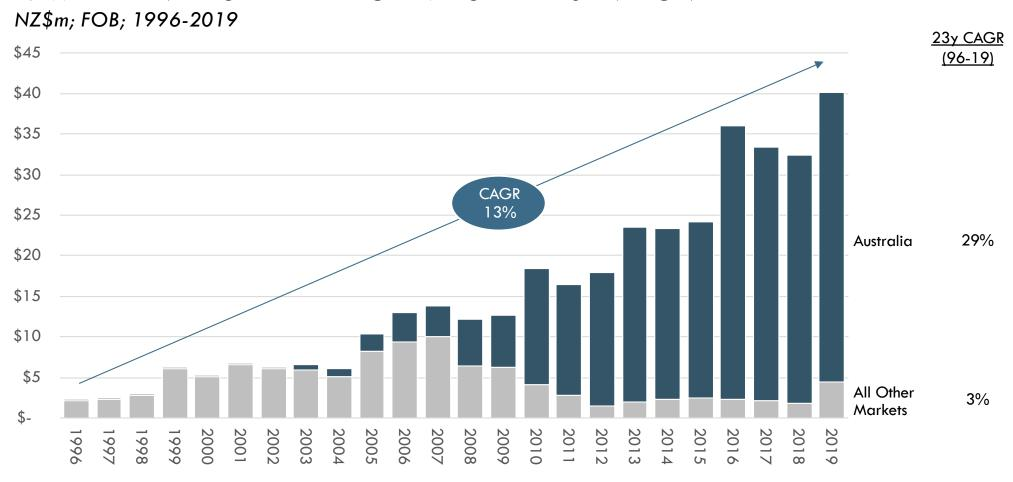






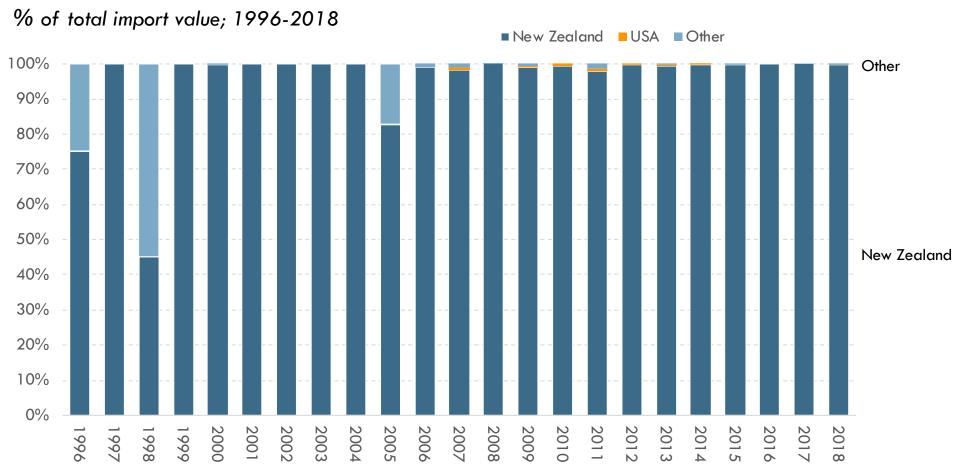
New Zealand blueberry exports have shown strong growth over the past two decades driven by demand from Australia

NEW ZEALAND BLUEBERRY EXPORT VALUE BY DESTINATION



New Zealand is effectively the only blueberry supplier currently able to penetrate Australian biosecurity

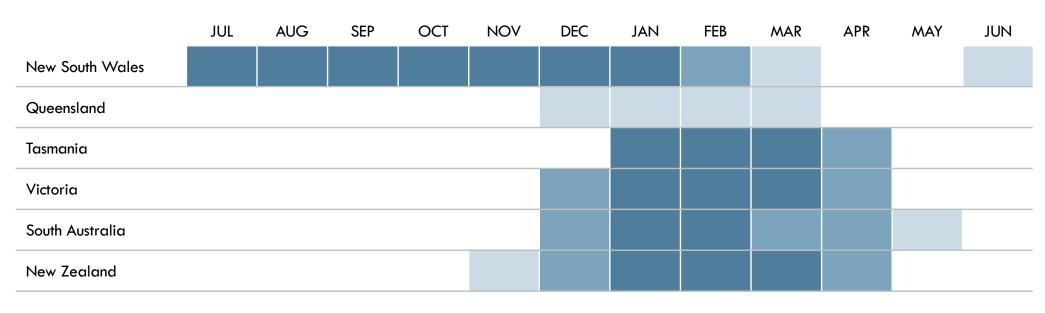
TOTAL BLUEBERRY SUPPLY IN AUSTRALIAN MARKET BY SOURCE

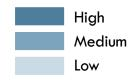


New Zealand blueberry exports supply the Australian market counter-seasonally to NSW, but at a similar time to other states

FRESH BLUEBERRY AVAILABILITY IN AUSTRALIA BY ORIGIN

Presence/availability; 2017/18

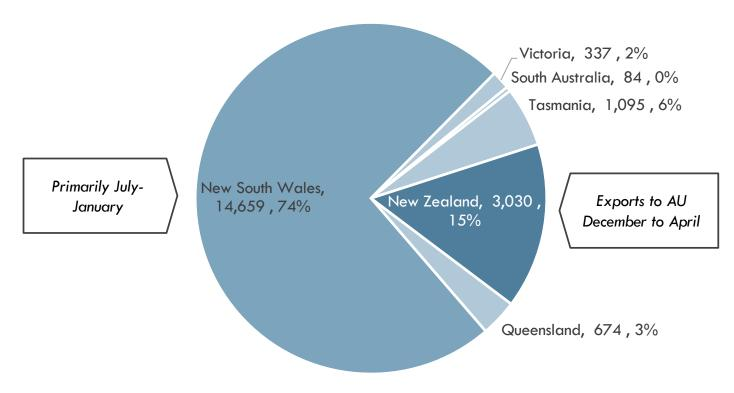




New South Wales (74%) is the largest blueberry producing region in Australasia, followed by New Zealand (15%)

AUSTRALASIAN BLUEBERRY PRODUCTION BY STATE

Tonnes; 2017/18



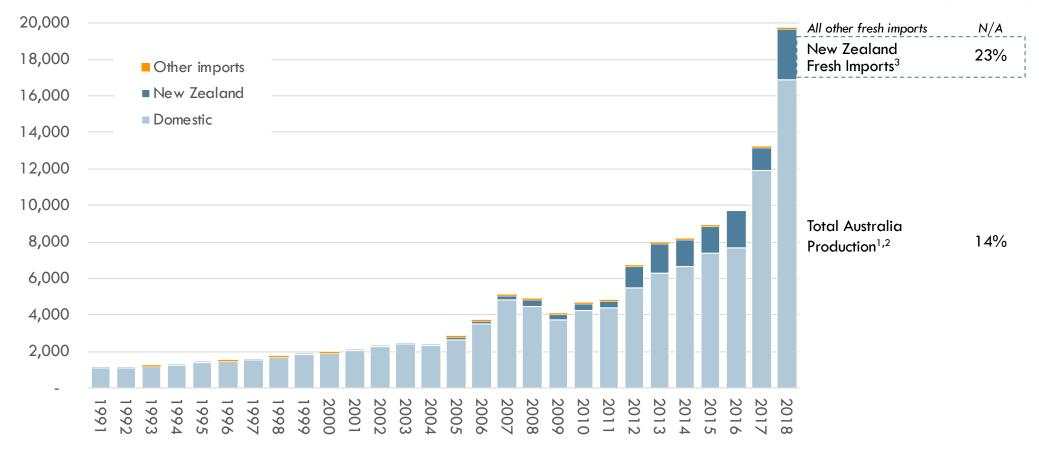
TOTAL = 19,879t of blueberries produced in 2017/18

Australian imports of New Zealand blueberries are growing faster (23%) than domestic Australian production (14%)

TOTAL BLUEBERRY SUPPLY IN AUSTRALIAN MARKET BY SOURCE

Tonnes; 1991-2018

10y CAGR (2008-2018)



There are opportunities for growth in select East and South East Asian markets

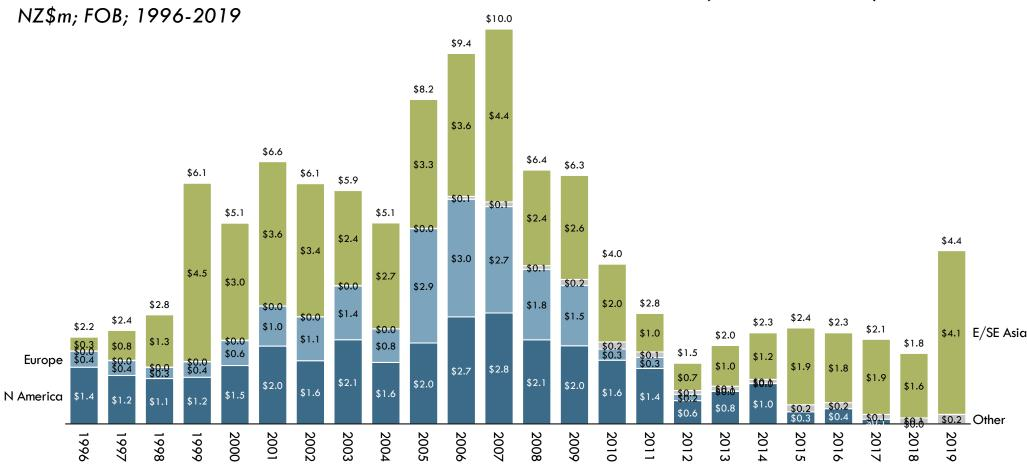






New Zealand's blueberry exports are currently modest beyond Australia and now predominantly go to East/South East Asia

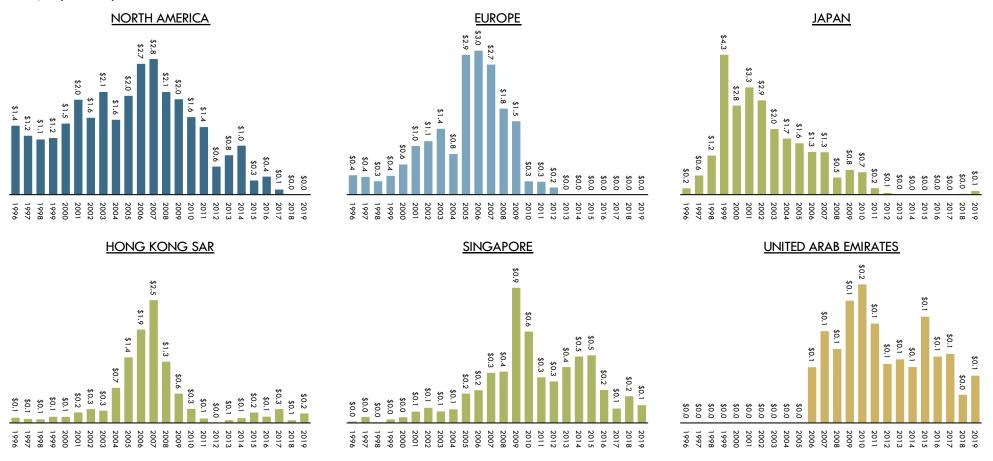
NEW ZEALAND BLUEBERRY EXPORT VALUE BY DESTINATION (EX AUSTRALIA)



In many export markets, New Zealand's blueberry exports appear to go through a "boom-and-bust" cycle

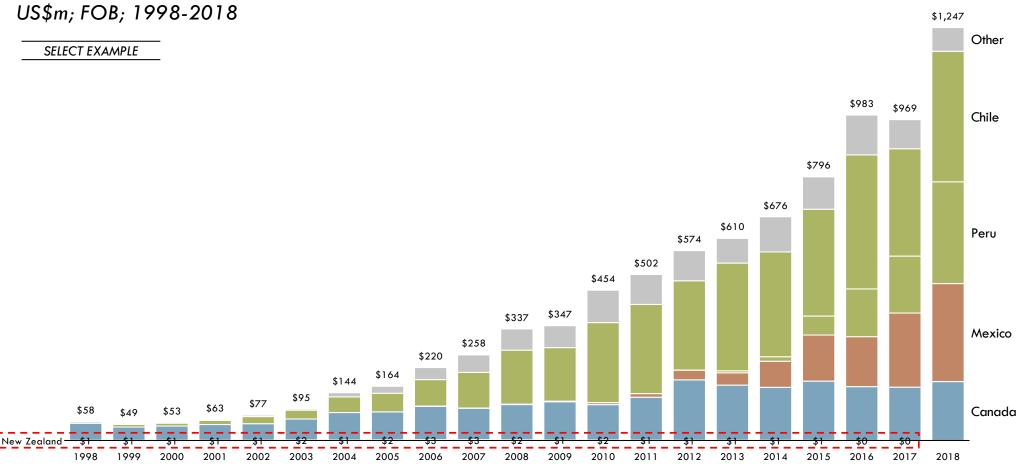
NEW ZEALAND BLUEBERRY EXPORT VALUE BY SELECT DESTINATION

NZ\$m; FOB; 1996-2019

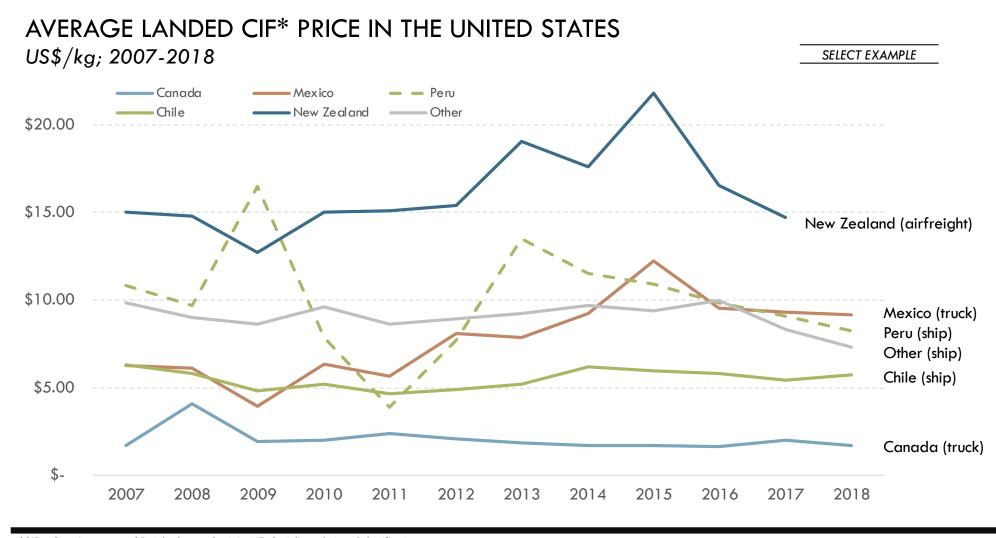


In "in-and-out" markets, key competitors such as Chile, Peru and Mexico have achieved growth, while New Zealand has not

UNITED STATES BLUEBERRY IMPORT VALUE BY DESTINATION (EX AUSTRALIA)



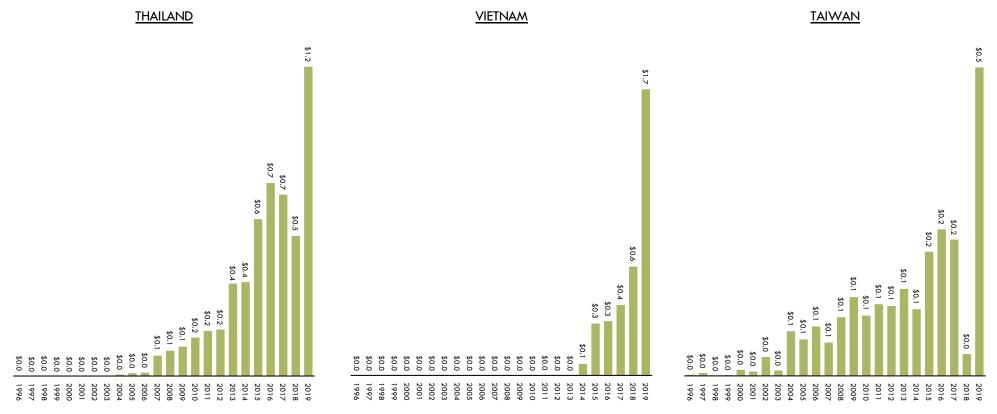
The challenge in "in-and-out" markets is the high current landed price of New Zealand blueberries (+50%)



Three markets – Thailand, Vietnam and Taiwan – stand out for creating solid growth to date

NEW ZEALAND BLUEBERRY EXPORT VALUE BY SELECT DESTINATION

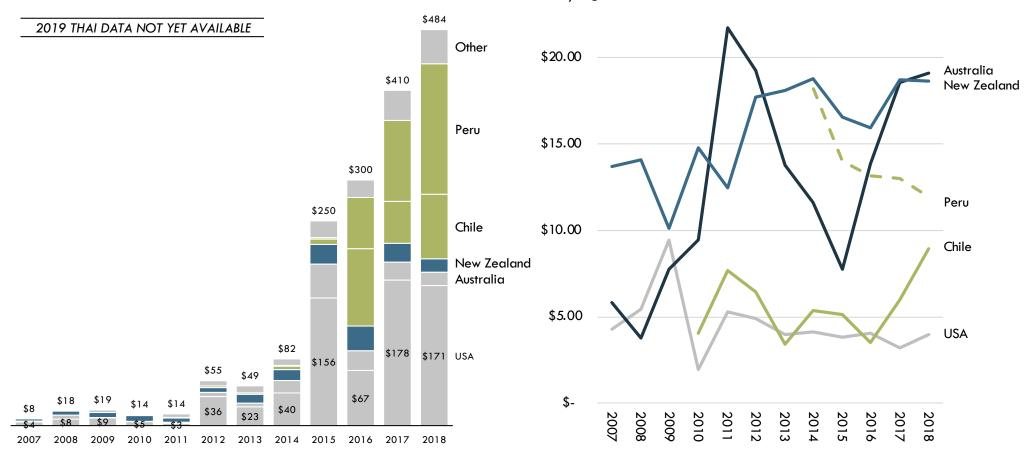
NZ\$m; FOB; 1996-2019



However, even in these growth markets, New Zealand is under pressure from low cost suppliers

THAILAND BLUEBERRY IMPORT VALUE US\$000; 2007-2018

AVERAGE LANDED CIF PRICE IN THAILAND US\$/kg; 2007-2018

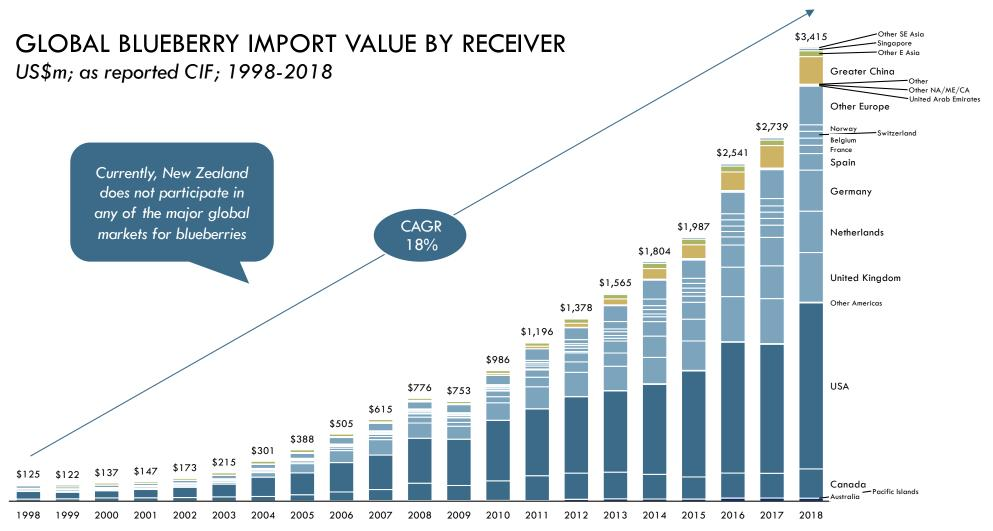


Competitive Situation

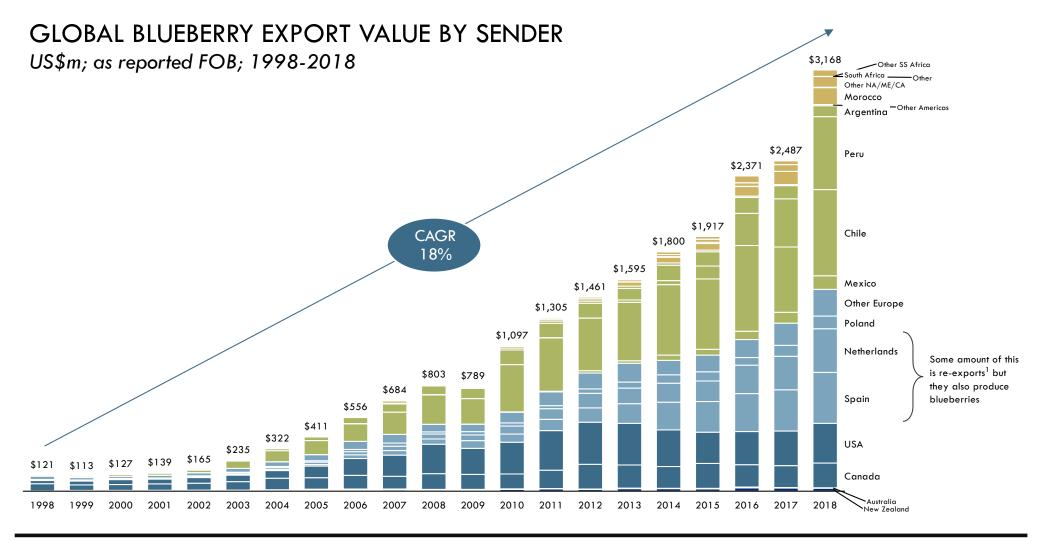
- Global situation
- Key competitors
- Peru
- Chile

04

The global market for blueberry imports is dominated by North America and Europe, with China as a major growth region¹



Global blueberry exports are growing (20y CAGR 18%), driven in particular by Chile and Peru



This section looks at the two largest blueberry exporters for lessons for New Zealand; first, Peru...





Peru – a country that has grown rapidly over the past decade to become the largest blueberry exporter in the world – has clear lessons for New Zealand

- 1. Six major factors are driving Peru's strong growth in blueberries; does New Zealand have all of these?
- 2. To point out the obvious, growing exports requires growing area and growing yields
- Peru has rapidly growing blueberry area and yields, leading to rapidly growing production
- Peru has translated growing blueberry production into growing blueberry exports
- Peru's blueberry exports peak in October, earlier than Chile (or New Zealand)
- Peru's growing blueberry exports have gone to North America, Europe and China/Hong Kong
- 3. New Zealand needs fewer, larger operators achieving much higher yields
- Peru has a highly consolidated industry made up of large operators at scale
- An examination of the financial results of Camposol shows that Peru's growth is being driven by economies of scale and profit
- Comparing Camposol with the New Zealand blueberry industry, highlights the lack of scale and low yields currently

Six major factors are driving Peru's strong growth in blueberries





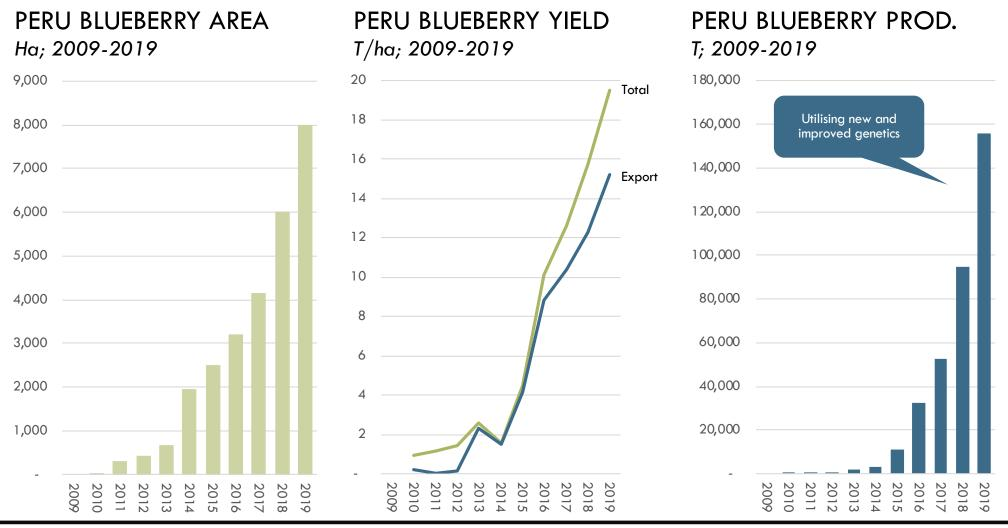




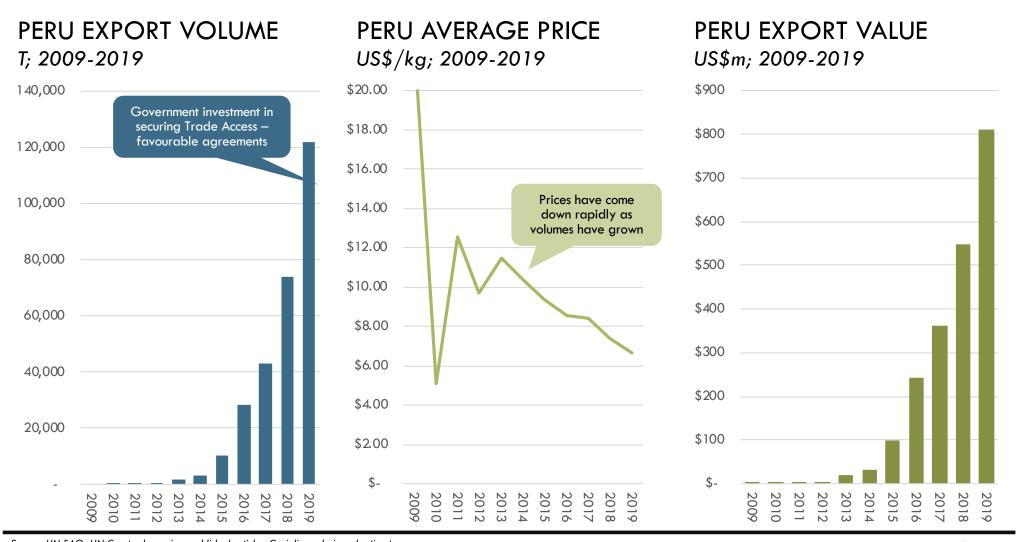




Peru has rapidly growing blueberry area and yields, leading to rapidly growing production



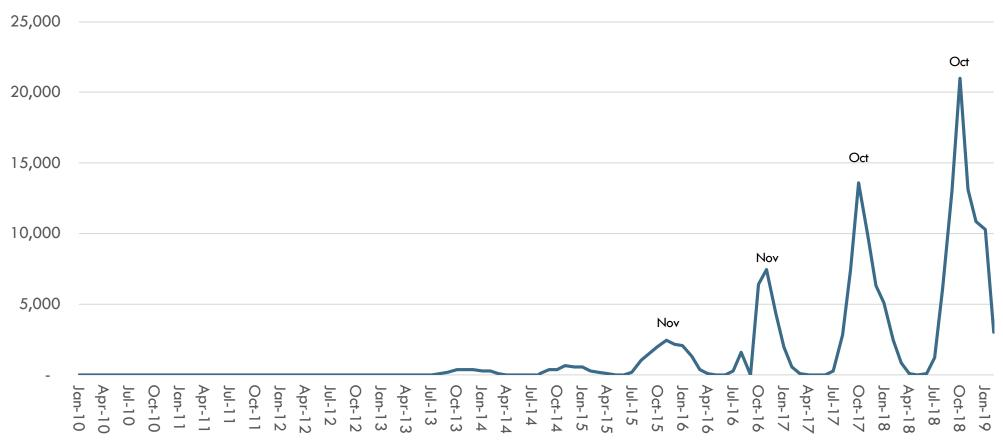
Peru has translated growing blueberry production into growing blueberry exports



Peru's blueberry exports peak in October, earlier than Chile (or New Zealand)

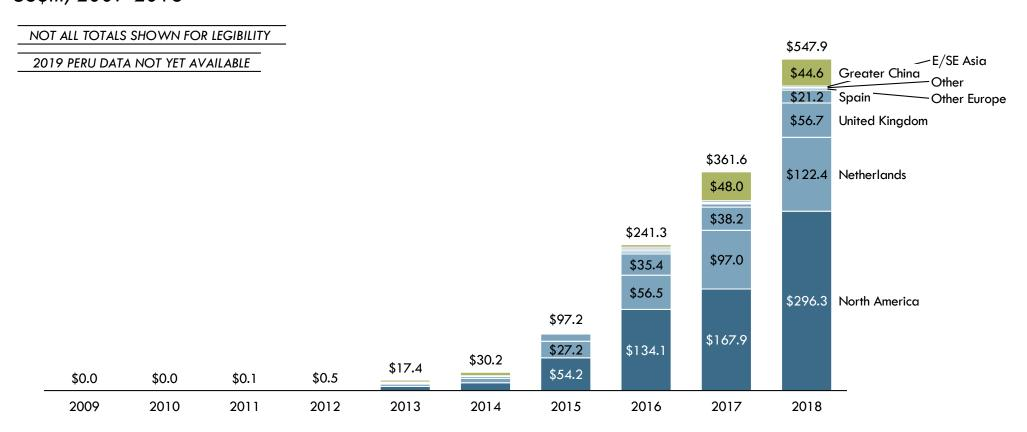
PERU BLUEBERRY EXPORT VOLUME BY MONTH

Tonnes; Jan 2012 - Jan 2020



Peru's growing blueberry exports have gone to North America, Europe and China/Hong Kong

PERU BLUEBERRY EXPORT VALUE BY DESTINATION US\$m; 2009-2018

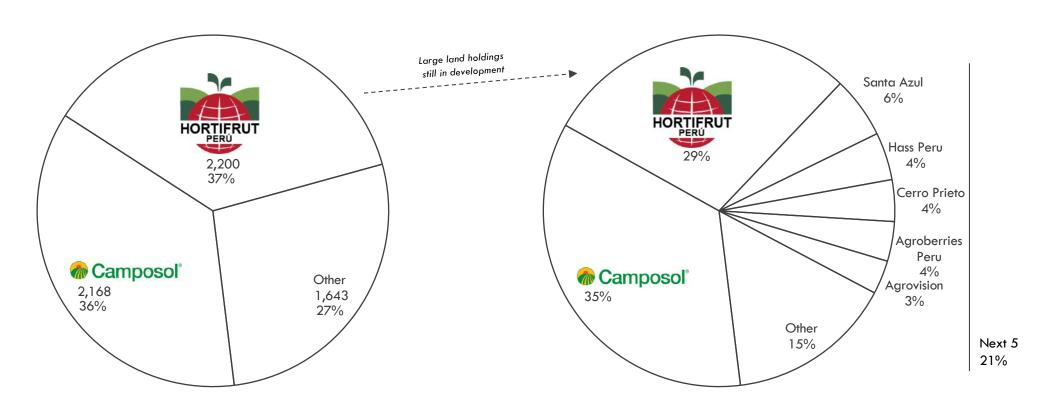


Peru has a highly consolidated industry made up of large operators at scale

PERU BLUEBERRY AREA BY FIRM

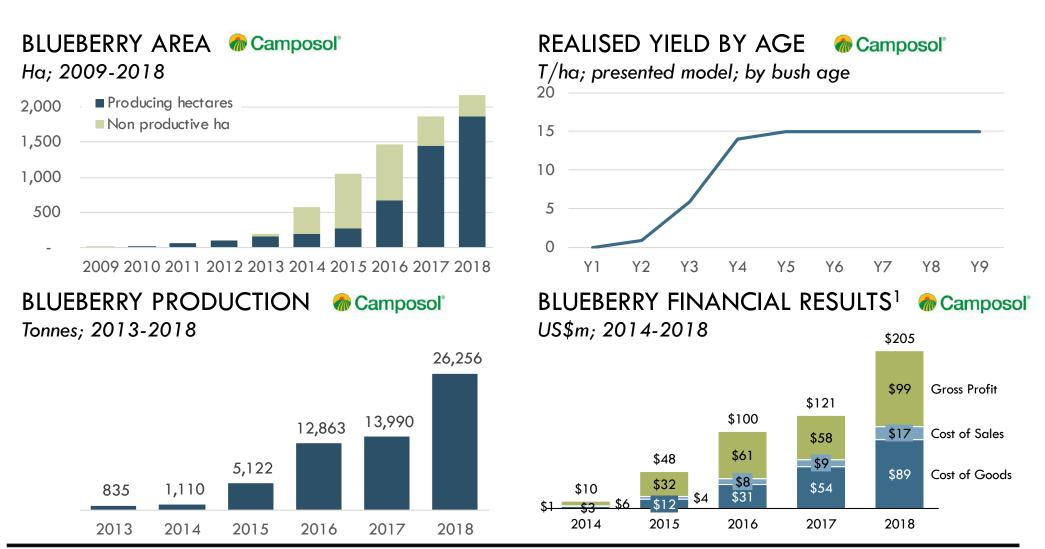
Hectares; 2018

PERU BLUEBERRY EXPORT SHARE BY FIRM % of export value in US\$; 2018





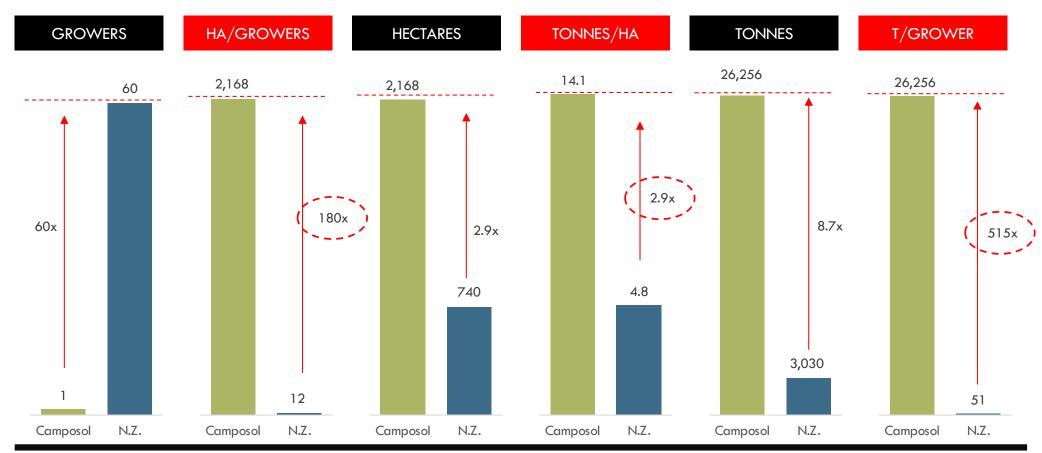
An examination of the financial results of Camposol show that Peru's growth is being driven by economies of scale and profit





Comparing Camposol with the New Zealand blueberry industry highlights the lack of scale and low yields currently

INDUSTRY SIZE AND PERFORMANCE METRICS: CAMPOSOL VS. NEW ZEALAND Select variables as given; 2018 or as available



This section looks at the two largest blueberry exporters for lessons for New Zealand; second, Chile...

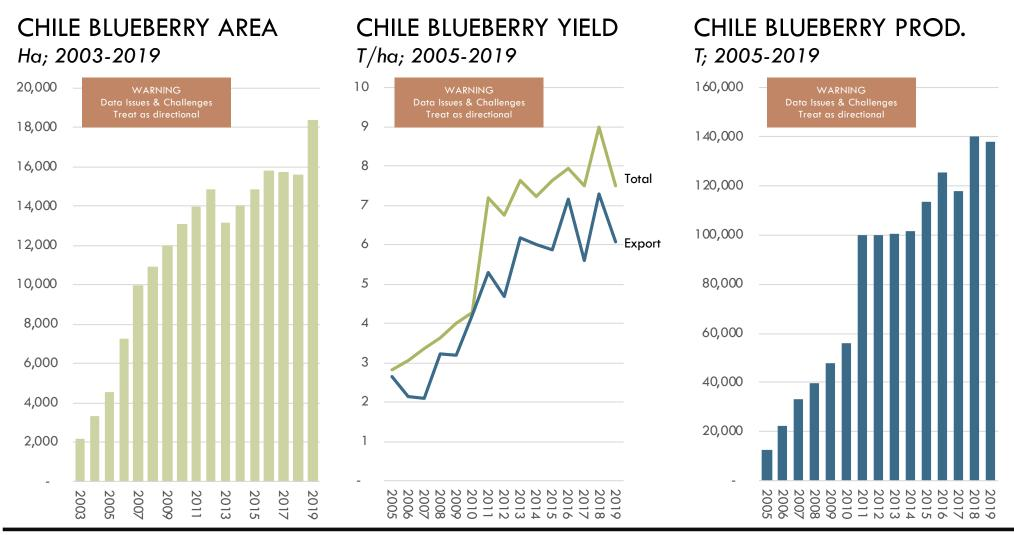




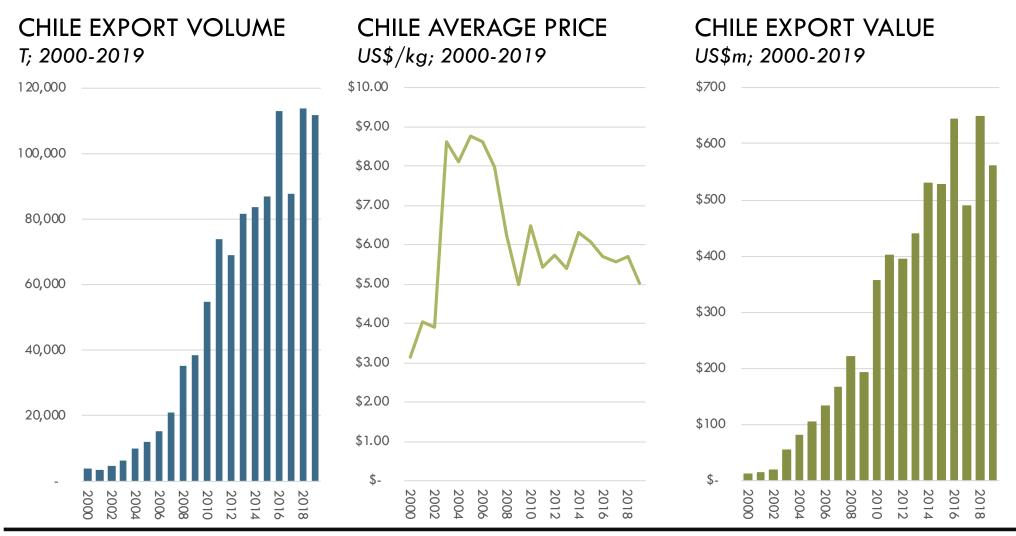
Chile is a growing producer and exporter that has put pressure on New Zealand in many Asian blueberry markets

- Chile is growing blueberry area, yields and production
- Chile has growing blueberry export volumes and values
- However, the growth of Peru has put pressure on prices
- Similar to New Zealand, Chile's blueberry exports peak in the Southern Hemisphere mid-summer (Jan)
- Chile's growing fresh blueberry exports have gone to North America, Europe and China/Hong Kong
- Chile has a relatively consolidated blueberry industry

Chile is growing blueberry area, yields and production



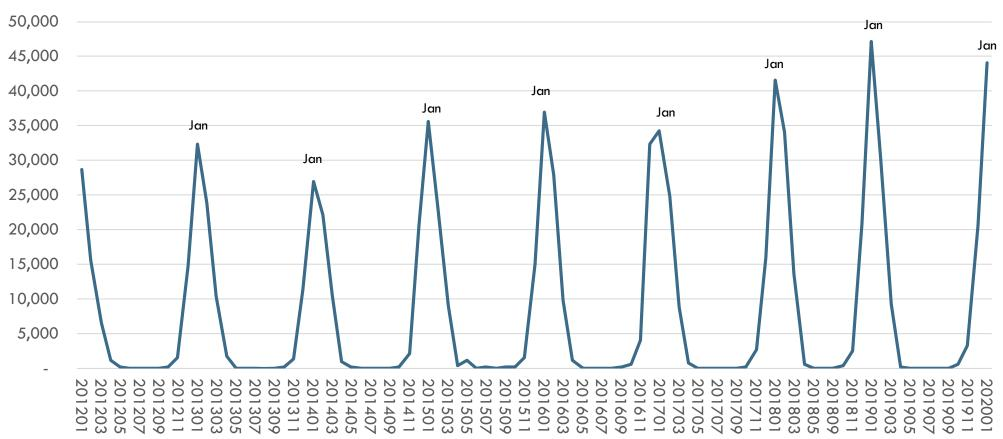
Chile has growing blueberry export volumes and values; however, the growth of Peru has put pressure on prices



Similar to New Zealand, Chile's blueberry exports peak in the Southern Hemisphere mid-summer (Jan)

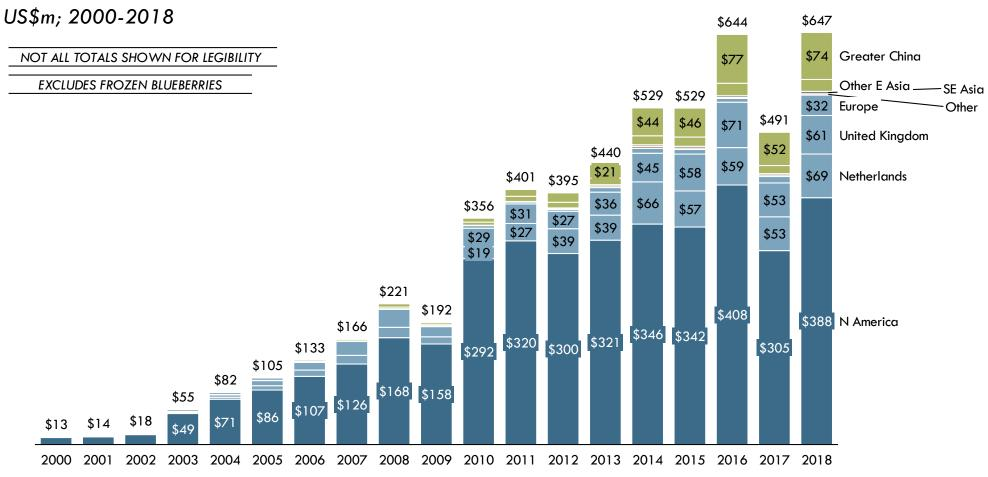
CHILE BLUEBERRY EXPORT VOLUME BY MONTH

Tonnes; Jan 2012 - Jan 2020



Chile's growing fresh blueberry exports have gone to North America, Europe and, more recently, Asia

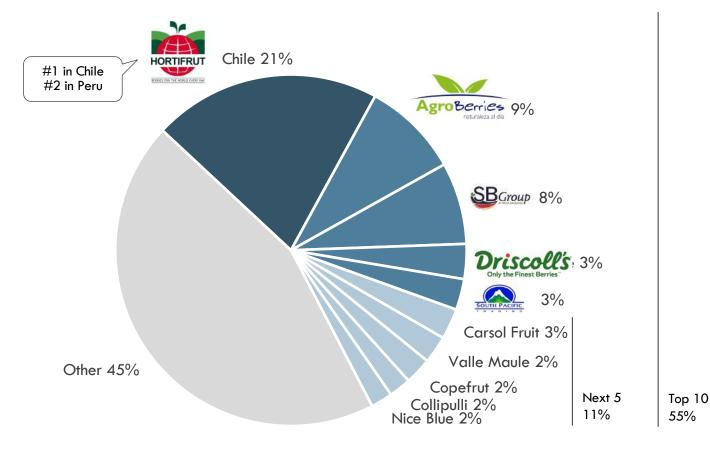
CHILE FRESH BLUEBERRY EXPORT VALUE BY DESTINATION



Chile has a relatively consolidated blueberry industry

SHARE OF CHILEAN BLUEBERRY EXPORTS BY FIRM

Share of tonnes; 2014



Firm Activity & Profiles

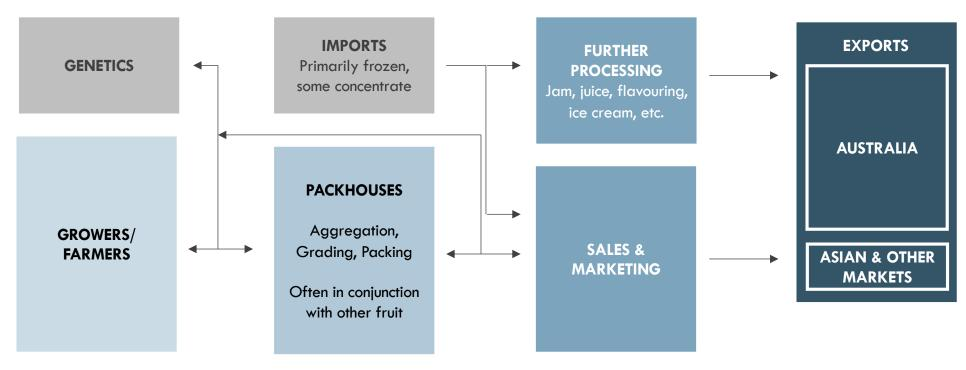
- Firm Themes
- Key Firm Profiles

05

As the industry develops, firms are integrating across and between the supply chain

INVESTMENT ACROSS THE BLUEBERRY SUPPLY CHAIN

Model; 2020



Firms are investing in growth across the supply chain

BLUEBERRY INVESTMENTS: EXAMPLE

ORGANISATION

DETAILS



- Developing 220 ha farm in Southland orchard, over time land being developed and production increasing; in 2019 40% acreage in grass
- Adding to existing 160ha acreage in North Island



- 2011-2013 planted 30ha of blueberries in Kerikeri, 55,000 plants will produce +300 tonnes of fruit when in full production in 2021; invested in dedicated packhouse facility, planted four new varieties and launched ENZABlue Brand
- 2017 license holder of 16 proprietary blueberry varieties in Australia; agreement between T&G and P&F Research
- 2020 new partnership with P&F Research to breed new blueberry varieties
- 2020 new JV relationship with CarSol (worlds largest berry producer), enabling year-round supply into Asia under "Orchard Rd" brand



- 2015 began investing in hydroponic berryfruit (raspberries, blackberries)
- 2019 invested in 4ha of hydroponic blueberries in Northland
- Received Provincial Growth Fund funding (\$2.37m) to further develop hydroponic berryfruit opportunities in Northland, and develop training resources in Northland. Looking to expand orchard a further 20ha.



- Investing in new plant varieties to: improve yield, disease resistance, taste, early and late season fruit

Large firms like T&G are developing blueberries as a strategic category

BACKING BLUEBERRIES

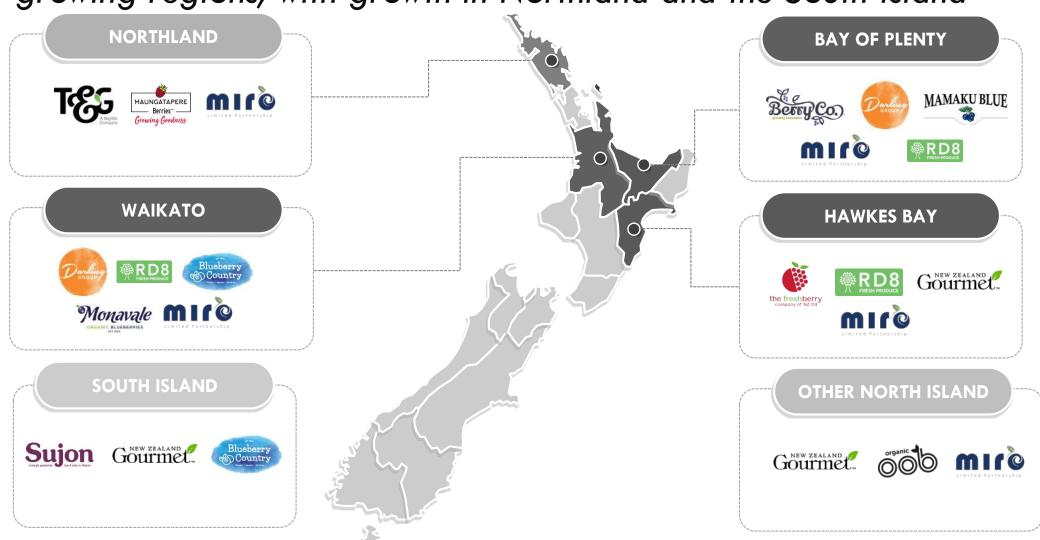
"Emerging categories have a strong future, with the strategic goal of maintaining an advantage over global competitors and supplying high quality, premium blueberries and grapes 365 days of the year in key markets around the world... This year, the Company made great progress with its emerging blueberry category, bringing together genetics, growing, partnerships and the aggregation of its markets and brands. Discussions commenced with potential grower partners in the United States, Australia and South America, with the view to establishing strategic sourcing partnerships. The Company's Orchard Rd brand was successfully rolled out to new markets across Asia, including Singapore and China. And in June 2019, T&G was one of the first companies to service the newly opened Vietnamese market out of the United States, with its Orchard Rd blueberries. The Company has continued to commercialise its blueberry genetics as part of its partnership with Oregon-based Fall Creek Farm & Nursery, and Plant & Food Research in New Zealand. This programme is looking to provide Australian consumers with high quality, locally- produced blueberries at different times of the year – thereby helping extend the availability of blueberries in Australia. In 2020, T&G will continue to build-out its blueberry category with further partnerships throughout its supply chain." T&G Annual Report, 2019, pg20



"Harnessing our vertical model strengths to develop two new categories – blueberries and grapes...We see a strong future for these emerging categories."

> Gareth Edgecombe (CEO) T&G

Bay of Plenty, Hawke's Bay and Waikato are the primary growing regions, with growth in Northland and the South Island



BERRYCO General Manager	DARLING GROUP Discourse Andrew Darling Managing Director	THE FRESH BERRY COMPANY/RD8 FRESH PRODUCE GROUP the freshberry company of NZ ltd Craig Hall Managing Director	MIRO TRADING LP Liz Te Amo Chief Executive Officer
DESCRIPTION: Blueberry company, JV between Southern Produce (BOP) and Valleyfresh (VIC) own IP for Mountain Blue Orchard (AU), large early market fruit, packers and marketing; 11 varieties KEY PRODUCTS: Blueberries. Brands: Eurkea and	DESCRIPTION: Growing, packing, marketing and distribution of fresh fruit globally; Global Fresh Australia trading as JH Leavy & Co, Just Avocados 3rd largest avocado exporter in NZ; Blueberries grown in Waikato and BOP; supplying Dec-Apr KEY PRODUCTS: Kiwifruit, avocados, berries,	DESCRIPTION: Integrated global supply company, trading berries; exclusive agent for Driscoll's in New Zealand; Berry Farms NZ grows berries in Hawkes Bay plus contract growers; owned by RD8 a fresh fruit export company KEY PRODUCTS: raspberries, blackberries,	DESCRIPTION: Collective of Māori entities and food producers formed to develop a blueberry production and marketing business of scale in NZ using modern varieties and growing systems. 1200t of production planted over 50 ha (2020). Growing, post-harvest and marketing partnerships (with BerryCo).
iLuv	apples, citrus, mangoes, tomatoes, vegetables	strawberries, blueberries (brands: Driscoll's, Blue Pearl, Oakberry Farms, Monavale (organic))	KEY PRODUCTS: Blueberries
OWNERSHIP: JV Southern Produce 50%, Valleyfresh (VIC) 50%	OWNERSHIP: Darling Family	OWNERSHIP: RD8 Fresh Produce Group Ltd	OWNERSHIP: 28 Māori entities (iwi, hapū, trusts, whanau)
COMPANY NUMBER: 5547685	COMPANY NUMBER: 5798616	COMPANY NUMBER: 5100061	COMPANY NUMBER: 2676632
ADDRESS: 37 Newnham Road, RD4, Tauranga, Bay of Plenty	ADDRESS: 54 Woodland Road, Katikati, Bay of Plenty	ADDRESS: Unit 2/2 Picton Street, Ponsonby Auckland	ADDRESS: PO Box 7051 Tauranga, Bay of Plenty
PHONE: +64 7 552 6878	PHONE: +64 7 549 3027	PHONE: +64 9 969 1522	PHONE: +64 7 571 1551
WEBSITE: www.berryco.co	WEBSITE: www.darlinggroup.co.nz	WEBSITE: www.freshberrycompany.co.nz, www.rd8.co.nz	WEBSITE: www.miroberries.com
YEAR FORMED: 2019	YEAR FORMED: 2000	YEAR FORMED: 2014	YEAR FORMED: 2017
STAFF EMPLOYED: N/A	STAFF EMPLOYED: 30	STAFF EMPLOYED: N/A	STAFF EMPLOYED: 20 (150 peak)
REVENUE: N/A	REVENUE: \$80-\$90m^	REVENUE: N/A	REVENUE: N/A
COMPANY HIGHLIGHTS: Partnership with Miro Ltd (based in Tauranga) collaboration of Maori businesses and horticultural leadership. Establishing orchard in BOP with orchard training	COMPANY HIGHLIGHTS: Acquired Brisbane based J.H. Leavy & Co, produce wholesaler and distributor, in 2016; investment in new facilities for Just Avocados	COMPANY HIGHLIGHTS: Changed name from BerryFresh. Partnership with Driscoll's 2016; Berry Farms NZ growers started planting Driscoll's blueberry varieties; new genetics into NZ every 12-18 months	COMPANY HIGHLIGHTS: 50 hectares of blueberries planted across 12 Māori owned orchards in the North Island since 2018. Miro's mission is to transform Māori land and people through high-value horticulture - starting with blueberries.



JP EXPORTS / J&P TURNER **NEW ZEALAND GOURMET MAUNGATAPERE BERRIES BLUEBERRY COUNTRY** Gournet. MAUNGATAPERE JP — Berries™ Country Growing Goodness JP EXPORTS J&P TURNER Peter Turner **Paul Martin Dermott Malley** Jerem Wylie **Chief Executive Chief Executive Officer** Managing Director **Managing Director** DESCRIPTION: Kiwifruit & Berryfruit growers. 37ha DESCRIPTION: Blueberry farms in Hawkes Bay DESCRIPTION: NZ largest blueberry grower; **DESCRIPTION: JP Exports & Fresh Direct partner** (Gourmet Blueberries Ltd), grow fruit over 79ha operation in Maungatapere, Northland. Also owns Blueberry farms located across three locations in with growers and buyers to market and distribute producing 600t (Nov-May); expanded into Onyx Horticulture - horticultural contracting, fresh produce globally and domestically; Ngatea (40ha), Ohaupo (120ha) and Otautau Auckland and Otago; grows and markets produce orchard management and consulting company. Co-(220ha); firm operations: grow, harvest, process blueberries sourced predominantly from North from 6 key operations across NZ; multiple farms founders of Dataphyll Ltd - horticulture software and pack Island via existing and arising supply relationships across USA, Mexico and Peru development company. KEY PRODUCTS: blueberries (commercial and KEY PRODUCTS: Fruit, vegetables (own- orchards KEY PRODUCTS: Strawberries, blueberries, KEY PRODUCTS: Raspberries, Blackberries, retail) fresh and frozen, puree, mince, jam, chutney plus independent growers), flowers, manuka honey, tomatoes, capsicums, chillies, cherries Solberries (Own brand), Blueberries (Eureka eggs, bottled water, avocado oil, shellfish brand), Kiwifruit (Zespri brand), Frozen berryfruit OWNERSHIP: Private NZ; Furniss and MacDonald (Own brand) OWNERSHIP: Gourmet Group (Lawler, Martin, OWNERSHIP: Private; NZ (J&P Turner) Lineen, others) 73%; NZSF Horticulture 27% OWNERSHIP: Onyx Capital Limited (Owned by COMPANY NUMBER: 671446 / 643531 Malley family trusts) COMPANY NUMBER: 200213 COMPANY NUMBER: 489762/1522263 ADDRESS: 27 Clemow Drive, Mount Wellington, COMPANY NUMBER: 398167 ADDRESS: 397 Jary Road, RD 1, Ohaupo ADDRESS: 83 Pukaki Road, Mangere, Auckland Waikato Auckland ADDRESS: 162 Pukeatua Road, RD9, PHONE: +64 9 5734 100 Maungatapere, Whangarei, Northland PHONE: +64 7 823 6923 PHONE: +64 9 275 3415 WEBSITE: www.jpexports.co.nz; www.jpt.co.nz PHONE: +64 9 434 7438 WEBSITE: www.blueberry.co.nz WEBSITE: www.nzgourmet.net YEAR FORMED: 1994 www.gourmettrading.net WEBSITE: www.maungatapereberries.co.nz YEAR FORMED: 1981 STAFF EMPLOYED: 500 + 400 seasonal (group) YEAR FORMED: 1983 YEAR FORMED: 2011 (2015 for berry fruit) STAFF EMPLOYED: 45-180 REVENUE: \$200-220m (parent) STAFF EMPLOYED: N/A STAFF EMPLOYED: 45 (180 peak) REVENUE: N/A COMPANY HIGHLIGHTS: The Turner family has a REVENUE: \$20-50m^ REVENUE: N/A deep history in produce marketing in NZ dating COMPANY HIGHLIGHTS: Supreme winners '19 of NLD COMPANY HIGHLIGHTS: Currently developing back to 1885. The family business morphed into COMPANY HIGHLIGHTS: Often JV and partner Turners & Growers in 1921, IPO'd on the NZX, now Ballance Farm Environment Awards & NLD Westpac 220ha orchard in Southland (Otautau); developed with other companies and organisations; NZ Business Excellence Awards Use technology growing BBC Technologies to test and sort fruit and pack by known as T&G Global and majority owned by Superfund acquires 27% stake, Jun 2018 solutions like Dataphyll (employee performance weight; 70-80 commercial seasonal workers Baywa (Germany). The Turner family involvement management and product traceability) and Autogrow in fresh produce today is completely as the J&P needed for Southland (hydroponics fertigation and mngt). PGF awarded to help Turner Group of companies, represented by 4th, develop NLD into soft berryfruit growing capital of NZ 5th, 6th generation members of the family.

T&G A Say Ma. Company	ValleyFresh Global valleyfresh GLOBAL freshmax	Southern Produce southern produce First Triesh Produce Group	Fresh Produce NZ
Gareth Edgecombe Chief Executive Officer	Anton Masutti	Tony Ponder CEO	Russell Faulkner Managing Director
DESCRIPTION: Global grower, seller, marketer and distributor of quality fresh produce; 1,100ha farmed; 32 global locations. Blueberries grown in Northland, Waikato and Hawkes Bay; 11ha and 73t of owned and leased land, grown globally	DESCRIPTION: Produce company sourcing fruit globally; trading, packaging, fumigation and ripening services; part of the Freshmax Group (one of 6 units)	DESCRIPTION: Produce marketer; domestic and export; based in Bay of Plenty; JV partner in BerryCo with Valleyfresh (AU); Exports blueberries direct to Australia and across Asia; Supply Nov-May	DESCRIPTION: Sourcing and exporting New Zealand produce and seafood; Source organic and conventional blueberries from Hawkes Bay and Waikato, 6 varieties available from Nov-May
KEY PRODUCTS: Pipfruit, table grapes, asparagus, citrus, tomatoes, kiwifruit, cherries, berries (Orchard Road brand) and other fresh fruit and vegetables	KEY PRODUCTS: NZ Blueberries (4 varieties, Oct- May)	KEY PRODUCTS: avocados, blueberries, apples, kiwifruit, kiwiberries	KEY PRODUCTS: Berries, vegetables, seafood
OWNERSHIP: (TGG:NZX) BayWa Aktiengesellschaft (FWB:BYW6) 74%, Wo Yang Limited 20%, others	OWNERSHIP: Freshmax Group	OWNERSHIP: Fresh Produce Group Holdings (AU) 30%, Young 30%, Ponder family 30%, Young 10%	OWNERSHIP: Private NZ: Faulkner, Moffatt, Tavendale, Dineen
COMPANY NUMBER: 41406	COMPANY NUMBER: 1842723	COMPANY NUMBER: 827509	COMPANY NUMBER: 2383256
ADDRESS:1 Clemow Drive, Mt Wellington, Auckland	ADDRESS: PO Box 41533 St Lukes, Auckland	ADDRESS: 37 Newnham Road, Te Puna, Bay of Plenty	ADDRESS: 114 Grace Road, Tauranga, Bay of Plenty
PHONE: +64 9 573 8700	PHONE: +64 9 436 0713	PHONE: +64 7 552 6880	PHONE: +64 7 543 2839
WEBSITE: https://tandg.global	WEBSITE: www.valleyfresh.group	WEBSITE: www.southernproduce.co.nz	WEBSITE: www.freshproducegroup.co.nz
YEAR FORMED: 1897	YEAR FORMED: 1997	YEAR FORMED: 1996	YEAR FORMED: 2009
STAFF EMPLOYED: 2000 + 2,500 seasonal	STAFF EMPLOYED: 700 worldwide	STAFF EMPLOYED: N/A	STAFF EMPLOYED: 4
REVENUE: \$1,188 (FY19)	REVENUE: N/A	REVENUE: N/A	REVENUE: N/A
COMPANY HIGHLIGHTS: Positioning itself for growth in blueberries with it's own farms (11ha, 73t); recent acquisition of domestic horticulture of Freshmax for \$30m; investing in genetics; 16 proprietary varieties in Australia (Fall Creek,(USA) and Plant & Food (NZ) varieties); JV with CarSol Fruit (one of the worlds largest berry firms)	COMPANY HIGHLIGHTS: Freshmax NZ sold to T&G (did not include Freshmax plant IP (Innovar))	COMPANY HIGHLIGHTS: JV partner in Avanza; AVOCO; Team Avocado; part owners in Southern Apples, Prendo Prepack, others	COMPANY HIGHLIGHTS:

SUJON MARKETING Sujon John Molyneux	MAMAKU BLUE MAMAKU BLUE Harry and Anne Frost	OOB FOODS organic OO OO Robert Auton	MONAVALE BLUEBERRIES Monavale ORGANIC BLUEBERRIES Marco de Groot
Chief Executive Officer	Owners	Chief Executive Officer	General Manager
DESCRIPTION: Supply and marketing of quick- frozen berries, frozen fruit and powdered berry products to retail and food service channels; Importer and exporter	DESCRIPTION: Blueberry and gooseberry farm, orchard and winery with function centre; first established orchard in 1980's; producing blueberry wine	DESCRIPTION: Grower of organic blueberries, processor of organic frozen fruit, manufacturer of organic ice cream; domestic and export markets; processed berry products; 15 blueberry varieties grown on Omaha orchard (Oct-Mar)	DESCRIPTION: Organic blueberry farm over 44 hectares supplying fresh, powdered and processed blueberry food products, cafe onsite; 30 varieties harvest November to May
KEY PRODUCTS: Frozen berries, berry powder supplements, smoothie mixes, and frozen fruit	KEY PRODUCTS: Blueberry juice, wine, sauce, jam, fresh, frozen, dried, powder, chocolate bar	KEY PRODUCTS: Fresh and frozen organic berries and fruit; ice cream, sorbet, ice blocks, juice, smoothie mixes, organic vegetables	KEY PRODUCTS: Fresh organic blueberries, pure juice, beverages, powder, jam, chutney, sauce, wine
OWNERSHIP: Private (NZ); Gibb Holdings	OWNERSHIP: Private (NZ); Frost family	OWNERSHIP: Chuck Investments LP 60%, Omaha Blueberries (Auton family) 40%	OWNERSHIP: Private (NZ) Banks and DeGroot
COMPANY NUMBER: 2210354	COMPANY NUMBER: 1054606	COMPANY NUMBER: 5888090	COMPANY NUMBER: 1241909
ADDRESS:17 Bullen Street, Tahunanui, Nelson	ADDRESS: 311 Maraeroa Road, RD 1, Rotorua	ADDRESS: 89 Jones Road, Omaha, Auckland	ADDRESS: 178 Turkington Road, Monavale, Cambridge, Waikato
PHONE: +64 3 546 4101	PHONE: +64 7 332 5840	PHONE: +64 9 974 3242	PHONE: +64 0800 4 23774
WEBSITE: www.sujon.co.nz	WEBSITE: www.mamakublue.co.nz	WEBSITE: www.ooborganic.com	WEBSITE: www.monavaleblueberries.co.nz
YEAR FORMED: 1969	YEAR FORMED: 2000	YEAR FORMED: 2016	YEAR FORMED: 2002
STAFF EMPLOYED: 25	STAFF EMPLOYED: N/A	STAFF EMPLOYED: 25	STAFF EMPLOYED: 12 (+150 seasonal)
REVENUE: \$10-20m^	REVENUE: N/A	REVENUE: \$20-25m^	REVENUE: \$10-20m^
COMPANY HIGHLIGHTS: Won 'Best New Individual Brand Award' at the Asian Branding & Franchising Association Awards (ABFA Awards), in Hong Kong Oct 2018	COMPANY HIGHLIGHTS:	COMPANY HIGHLIGHTS: 20% ownership in NZ Ice cream products (with Chuck and CLY NZ (Yuan, Hou, Huang)	COMPANY HIGHLIGHTS: Australasia's largest certified organic blueberry grower

A broad range of organisations support the blueberry industry



- Represent the entire supply chain from seed producer to consumer on pan-produce issues
- Funding from voluntary membership fees, 5+ A Day logo user fees and sponsorship
- www.unitedfresh.co.nz

Industry Advocacy & Advisory



- Represent 5,000 growers
- Commodity Levy (FruitFed and VegFed) Order 2007
- 21 product groups pay levy (including blueberries)
- Annual Industry Conference
- www.hortnz.co.nz

Grower Support & Advocacy



- Represent the blueberry industry (60 growers, 4
 - propagators, 9/13 registered exporters
- Primarily fees funded
- BBNZ exclusive licensee in NZ for 12 P&F owned varieties
- www.blueberriesnz.co.nz

Blueberry Industry
Direction & Advocacy



- Science company providing research and development that adds value to fruit, vegetable, crop and food products
- NZ government owned, Crown Research Institute
- Blueberry breeding programme
- www.plantandfood.co.nz

Industry Science & Research

GLOSSARY OF TERMS

A\$/AUD	Australian dollar	n/a	Not available/not applicable
ABS	Absolute change	N. America	North America (USA, Canada)
ANZSIC	AU/NZ Standard Industry Classification	Nec/nes	Not elsewhere classified/not elsewhere specified
AU	Australia	NZ	New Zealand
Australasia	Australia and New Zealand	NZ\$/NZD	New Zealand dollar
b	Billion	Pac Isl or Pl	Pacific Islands
CAGR	Compound Annual Growth Rate	R&D	Research and Development
CN	China	S Asia	South Asia (Indian Subcontinent)
CRI	Crown Research Institute	SE Asia	South East Asia
E Asia	East Asia	S.H	Southern Hemisphere
FAO	Food and Agriculture Organisation of the United Nations	T or t	Tonne
FY	Financial year (of firm in question)	US/USA	United States of America
НК	Hong Kong	US\$/USD	United States dollar
JV	Joint venture		
m	Million		

